

T.CONNOLLY Boot: Seller Chancehyplace Tublin

The University Library Leeds



LEEDS UNIVERSITY LIBRARY

Classmark:

COOKERT A GLA











ART OF COOKERY.

MADE

PLAIN AND EASY:

Which far exceeds any Thing of the Kind yet Published.

CONTAINING,

I. How to Roaft and Boil to XII. Of Hog's Puddings, Sau-Perfection every Thing neceffary to be fent up to Table.

Of Made Dishes.

Sign fages, &c.

XIII. To pot and make Hams.

XIV. Of Pickling.

II. Of Made Dithes.

III. How expensive a French XV. Of making Cakes, &c.

* Cook's Sauce is.

IV. To make a Number of Jellies, Whipt Syllabubs, &c. tle Corner-diffies for a great Table.

V. To drefs Fish.

VI. Of Soups and Broths. VII. Of Puddings.

VIII. Of Pies.

IX. For a Lent Dinner; a Number of good Dimes, XX. Of Diffilling. which may be made use of at any other Time.

X. Directions to prepare proper Food for the Sick. .

XI. For Captains of Ships; XXII. A certain Cure for the how to make all ufeful Difhe for a Voyage; and fetting MXIII. A Receipt to keep out a Table on Board.

XVI. Of Cheefecakes, Creams,

pretty little Dithes for a XVII. Of Made Wines, Brew-Supper or Side-dish, and lit- ing, French Bread, Mussins, Sec.

XVIII. Jarring Cherries and

Preferres, &c.

XIX. To make Anchovies, Vermicelli, Catchup, Vincgar, and to keep Artichokes, French Bears, &c.

KXI. How to market; the Scafon of the Year for Butcher's Meat, Poultry, Fish, Herbs, Roos, & Fruits.

Bite of a Mad Dog.

clear from Bags.

TO WHICH ARE ADDED,

One Hundred and Fifty new and useful Receipts.

Alfo, the ORDLR of a BILL of FARE for cach MONTH, in the Manner the Dishes are to be placed upon the Table, in the present Talle.

AND ALSO;


Fifty Receipts for different Articles of, PER-FUMERY. WITH A COPIOUS INDEX.

By Mrs. GLASSE.

A new EDITION, with all the modern Improvements.

DUBLIN: PRINTED FOR W. GILBERT, 20, SOUTH GREAT-GEORGE'S-STREET.

TACO



5.14827

READER.

BELIEVE I have attempted a branch of Cookery, which nobody has yet thought worth their while to write upon; but as I have both seen, and sound by experience, that the generality of servants are greatly wanting in that point, therefore I have taken upon me to instruct them in the best manner I am capable; and I dare say, that every servant who can but read, will be capable of making a tolerable good cook, and those who have the least notion of Cookery, cannot miss of being very good ones.

If I have not wrote in the high polite style, I hope I shall be forgiven; for my intention is to instruct the lower fort, and therefore must treat them in their own way. For example, when I bid them lard a fowl, if I should bid them lard with large lardoons, they would not know what I meant; but when I say they must lard with little pieces of bacon, they know what I meen. So in many other things in Cookery, the great cooks have fuch a high way of expressing themselves that the poor girls are at a loss to know what they mean: and in all Receipt Books yet printed, there are fuch an odd jumble of things, as would quite spoil a good dish; and indeed some things so extravagant, that it would be almost a shaine to make use of them, when a dish can be made full as good, or better, without them. For example: when you entertain ten or twelve per-

3 2

pic.

ple, you shall use for a Cullis, a leg of veal and a ham; which, with the other ingredients, makes it very expensive, and all this only to mix withother sauce. And again, the essence of ham for sauce to one dish; when I will prove it, for about three shillings I will make as rich and high a sauce as all that will be, when done. For example:

Take a large deep stew-pan, half a pound of ham, fat and lean together, cut the fat and lay it over the bottom of the pan; then take a pound of veal, cut it into thin slices, beat it well with the back of a knife, lay it all over the ham; then have fix-penny-worth of the coarse lean part of the beef cut thin, and well beat, lay a layer of it all over, with some carrot, then the lean of the ham cut thin and laid over that; then cut two onions and strew over, a bundle of sweet herbs, four or five blades of mace, fix or feven cloves, a spoonful of all-spice, or Jamaica pepper, half a nutmeg beat, a pigeon beat all to pieces, lay that all over, half an ounce of truffles and morels, then the rest of your beef, a good crust of bread toasted very brown and dry on both fides: you may add an old cock beat to pieces; cover it close, and let it stand over a slow fire two or three minutes, then pour on boiling water enough to fill the pan, cover it close, and let it flew till it is as rich as you would have it, and then strain off all that sauce. Put all your ingredients together again, fill the pan with boiling water, water, put in a fresh onion, a blade of mace, and a piece of carrot; cover it close, and let it stew till it is as strong as you want it. This will be full as good as the essence of ham for all forts of sowls, or indeed most made dishes, mixed with a glass of wine, and two or three spoonfuls of catchup. When your first gravy is cool, skim off all the fat, and keep it for use.—This falls far short of the expence of a leg of weal and ham, and answers every purpose you want.

If you go to market, the ingredients will not come to above half-a-crown; or for about eighteen pence you may make as much good gravy as will ferve twenty people.

Take twelve penny-worth of coarse lean beef, which will be fix or feven pounds, cut it all to pieces, flour it well; take a quarter of a pound of good butter, put it into a little pot or large deep stew-pan, and put in your beef; keep stirring it, and when it begins to look a little brown, pour in a pint of boiling water; stirit all together, put in a large onion, a bundle of fweet herbs, two or three blades of mace, five or fix cloves, a spoonful of all-spice, a crust of bread toasted, and a piece of carrot; then pour in sour or five quarts of water, stir all together, cover close, and let it stew till it is as rich as you would have it; when enough, strain it off, mix it with two or three spoonfuls of catchup, and half a pint pint of white wine, then put all the ingredients together again, and put in two quarts of boiling water, cover it close, and let it boil till there is about a pint; strain it off well, add it to the first, and give it a boil together. This will make a great deal of good rich gravy.

You may leave out the wine, according to what ufe you want it for; so that really one might have a genteel entertainment for the price the sauce of one dish comes to; but if gentlemen will have French cooks they must pay for French tricks.

A Frenchman in his own country will dress a fine dinner of twenty dishes, and all genteel and pretty, for the expence he will put an English lord to for dressing one dish. But then there is the little petty trossit. I have heard of a cook that used six pounds of butter to fry twelve eggs; when every body knows (that understands cooking) that half a pound is full enough, or more than need be used, but then it would not be French. So much is the blind folly of this age, that they would rather he imposed on by a French booky, than give encouragement to a good English cook!

I doubt I shall not gain the esteem of those gentlemen; however, let that be as it will, it little concerns me; but should I be so happy as to gain the good opinion of my own sex, I desire no more; that will be a full recompense for all my trouble; and I only beg the savour of every lady to read my Book throughout before before they censure me, and then I flatter myself I shall have their approbation.

I shall not take upon me to meddle in the physical way farther than two receipts, which will be of use to the public in general; one is for the bite of a mad dog, and the other, if a man should be near where the plague is, he shall be in no danger; which, if made use of, will be found of very great service to those who go abroad.

Nor shall I take upon me to direct a lady in the economy of her family; for every mistress does, or at least ought to know, what is most proper to be done there; therefore I shall not fill my Book with a deal of nonsense of that kind, which I am very well assured none will have regard to.

I have indeed given some of my dishes French names to distinguish them, because they are known by those names: and where there is great variety of dishes and a large table to cover, there must be variety of names for them; and it matters not whether they be called by a French, Dutch or English name, so they are good, and done with as little expence as the dish will allow of.

I shall say no more, only hope my Book will answer the ends I intend it for; which is to improve the servants, and save the ladies a great deal of trouble.



EDITOR'S PREFACE.

THE Art of Cookery, like all other arts, is subject to the variations of fashion, and the improvements of taste.—Therefore, notwithstanding the just claim of Mrs. Glasse's Book on that subject to the approbation of the Public, yet it was apprehended that a careful revisal might render this new Edition of her work still more acceptable and more useful; how far the Editor has succeeded, the Public will determine; but to enable them to judge of his performance, it will be necessary to give a sketch of the improvements and alterations.

On a careful perufal of the last Edition, the Editor noted the desiciencies in many receipts, which he hath supplied, by adding what was wanting, and rectifying what appeared to be wrong in the compositions, either as to quantity or quality.

In the Chapter on Roasting and Boiling, he hath made several necessary alterations, in point of time, in performing those operations of the Culinary Art; and given his directions in as plain, clear, and comprehensive a manner as possible, that the Learner may not be at a loss how to proceed.

He hath also made many alterations and improvements in the Chapter on Made Dishes.

In

In that on Soups and Broths, finding room for corrections, he hath made fuch amendments and alterations as were requisite, and introduced feveral new ones.

The Chapters on Pies and for Lent, have also received the necessary additions and corrections.

As to the Directions for the Sick, the Editor hath not prefumed to make any alteration; the Author appears to be the best judge of the directions she lays down in this department of her book. He hath, however, expunged her directions for Dressing Turtle (both real and mock;) and inserted directions adapted to the method he hath constantly and successfully practifed for many years; and which, he is perfectly convinced, will answer the expectation of the Reader.

In the course of the corrections, alterations, and additions made in the work, the Editor hath endeavoured to be as concise, but as intelligible as possible: he hath not laid down any rules, or inserted any receipts, which are not warranted by experience in a course of practice for many years; and hopes he has sinished his undertaking as a good cook, which will sufficiently apologise for every defect of language as a good writer.—The first has always been his prosession: to the latter he makes no pretensions.

CONTENTS. XV

To fricasee ox palates,		-		page	50
To roaft ox palates,	- 1		-		ib.
To dress a leg of mutton à	la royale	2	-		ib.
A jeg of mutton à la haut	gour,				
To roaft a leg of mutton w	ith oyu	ers		-	ib.
To roaft a leg of mutton w	ith cock	cies,			ib.
A shoulder of mutton en e	pigram,		-	5 I,	52
A harrico of mutton,	-		-		52
To French a hind faddle of	muttor	3,	-	52,	53
Another French way called	St. Ale	enello	ut		53
Cutlete à la Maintenon, a	very god	od dif	iı,	53.	54
To make a mutton hash,	-		-		54
To drefs a pig's petty toes,	-		-		165
A fecond way to roaft a le	g of m	utton	with	oy it:	Tr,
· ·				54,	55
To drefs a leg of mutton t	o cat lil	ce vei	nifon,		55
To drefs mutton the Turk	ith way,	, ,	-	55,	56
A shoulder of mutton with	a ragoc	oft	urnips	, 56,	57
To ftuff a leg or shoulder	of mutte	on,	-		57
Oxford John, -			terr		iò.
Mutton rumps à la braise,		to.		57,	58
Sheeps rumps with rice,		-	tin.		58
To bake lamb and rice,	_		100	58,	59
A forced leg of lamb,	-				59
To fry a loin of lamb,	_			59,	60
Another way of frying a n	eck or l	loin o	f lam		60
To make a ragoo of lamb,		-		, i.e.,	.10.
Lamb cutlets fricafeed,	-		91	F	-6ì
Lamb chops larded,	-				16:
Lamb chops en carafole,	-	,	-	61,	1
To stew a lamb's or calf's	head.		_	,	62
To drefs veal à la bourge	oife.	_		62,	
A disguised leg of veal an	d bacon	4		,	63
Loin of veal en epigram,	-	,	_	.63	
A pillaw of yeal,	-		end .	.0)	64
Bombarded veal,				64	, 65
Veal rolls,				0-4-	65
Olives of yeal the French	way.			7	ib.
Scotch scollops à la Fran	coile.				ib.
To make a favoury dish	of yeal			65	
Italian collops,	-)		2	66
To do them white,	. 1		-	5 05	= 13
Veal blanquets,	Park	ė.	Jan Janes		6
1,,,,,	1. 100	111 1 1	S. Land	1.0	U

0.00	
A shoulder of veal à la Picdmontoise,	page 6
ri Cair's nead Turprife,	67, 6
Sweetbreads of veal à la Dauphine,	68, 6
Another way to drefs fweethreads	6
oweetbreads en gordineere.	(9, 7
Call's chitterlings, or andquilles	
10 dreis call's chitterlings curioully	79 ib
o dreis nam a la brane.	
10 roaft a ham or gainmon.	71, 72
o ituff a chine of pork.	72
Various ways of dreffing a pig,	$7^2, 7^3$
A pig in jelly,	74, 73
Collared pig,	· ib.
To drefs a pig the French way,	
10 dreis a pig au père Duillet.	7 4 , 75
A pig matelote,	75, 76
To drefs a pig like a fat lamb,	76
Barbecued pig,	-6
To make a pretty dish of a breast of venison	77
10 bull a fidunch or neck of venifor	ib.
10 Doil a leg of mutton like venion	77, 78
To dreis poultry,	78
To roast a turkey,	78, 79
A white fauce for fowls or chickens,	-
To make mock oyster sauce, either for tur	rkeys or
TOWIS DOTTED.	: 7.
To make mushroom sauce for white sowls of	all forts,
·	79, So
Mushroom sauce for white sowls boiled,	80
To make celery fauce, either for roafted or	boiled
lowis, turkeys, partridges, or any other ga	me, ió.
To make brown celery lauce.	ib.
To stew a turkey or fowl in celcry sauce,	So, SI
To make egg fauce, proper for roafted chicke	ens, 81
purior rance for Louited Totals"	<i>i3.</i>
Carrier fauce,	i5.
Chalot fauce for a forag of mutton boiled,	73.
o dress livers with mushroom fance.	<i>i3.</i>
A pretty little lauce,	Sa
o make lemon fauce for boiled fowls,	<i>i</i> 5.
German way of drefting fowls.	ih.
To drefs a turkey or fowl to perfection,	<i>ib.</i>

To flew a turkey brown page 82,	82
TO HOR & HINCH DIONIL THE 1995	8.4
A sowl à la braise,	
To force a fowl, 84,	
To roast a fowl with chesnuts,	85
Pullets à la Sainte Menchout, - 85,	86
Chickens furprize, -	85
Mutton chops in disguise, - 86,	87
Chickens roafted with force meat and cucumbers,	87
Chickens à la braife, - 87,	88
To marinate fowls,	33
To broil chickens,	89
Pulled chickens, -	iv.
A pretty way of stewing chickens, - 89	,90
Chickens chiringrate,	90
	, 91
Chickens with tongues. A good dish for a g	reat
deal of company,	91
Scotch chickens,	ib.
To flew chickens the Dutch way,	92
To stew chickens,	iö.
Ducks alamode, -	ib:
To dress a wild duck the best way, - 92,	93
Another way to dress a wild duck, -	93
from a second of the second of	94
To drefs a duck with green peas,	94
To dress a duck with cucumbers,	ib.
To drefs a duck a la braife,	
ZE 1 11 1 als the Ensuels see	95
To drefs a goofe with onions or cabbage,	96
Directions for roafting a goofe,	<i>ib</i> .
A green goofe,	ib.
To dry a goofe,	97
To dress a goose in ragoo, - 97	, 98
A goofe alamode,	98
To flew giblets, 98	
To make giblets 2 la turtle, - 99,	100
To roast pigeons,	100
To boil pigeons, - '100,	
To à la daube pigeons,	101
Pigeons au poirc, 101,	
Pigcons stoved, 102,	
Pigeons furtout,	103

κνίιι C O N T E N T S:

Pigeons compote, -	Dage	103,	104
A French pupton of pigeons,	7.50	105,	104
Pigeons boiled with rice,	_		ib.
Pigeons transmogrified,		104,	105
Pigeons in fricando,	_		105
To roast pigeons with a farce,	_		ib.
To roast pigeons à la soussel, -		105,	
Pigeons in pimlico,		-),	106
To jug pigeons,		106,	
To flew pigeons, -		,	107
To drefs a calf's liver in a caul, -		107,	- '-
To roafe a calf's liver,		,,	108
To roaft partridges, -	_		ib.
To boil partridges, -		IoS,	
To dress partridges à la braise,		109,	
To make partridge panes, -		,,	IIO
To roast pheasants,	-		111-
A stewed pheafant,			· ib.
To dress a pheasant à la braise,	_	III,	112
To boil a pheafant,	-	,	112
To falmee a fnipe or woodcock,			ib.
Snipes in furtout, or woodcocks,			113
To boil fniges, or woodcocks		113,	114
To dress ortolans, -	_	,	114
To drefs ruffs and reefs,	•		16.
To drefs larks, -			it.
To drefs plovers, -	-	114,	115
To drefs larks, pear fashion, -		, ,	115
To drefs a jugged hare.		115,	116
Florendine hare,			116
To scare a hare, -		116,	117
To flew a hare,	~		117
A hare civet,	_		il.
Portuguefe rabbits, -		117,	118
Rabbit furprize, -			8 m
To dress rabbits en casserole, -	1	118,	119
Mutton Kebobbed, -	-		ib.
A neck of mutton, called the hafty dif	b,	119,	120
To make a curry the Indian way,			120
To boil rice,			ib.
To make a pollow the Indian way,		I	20

ib.

16.

132

133

133

130, 131

132,

To ragoo cucumbers,

To make jumballs,

A ragoo of oysters,

A ragoo of livers,

A ragoo of afparagus,

To rageo cauliflowers,

A fricasee of kidney beans, To dress Windsor beans,

To make a ragoo of onions,

O O IN I E IN I	5.
Stewed peas and lettuce,	
Another way to flew peas.	page 133
Cod-lounds broiled with gravy	- ib.
ar intega cappage	133, 134
Stewed red cabbage,	134
Savoys forced and Rewed.	134, 135
Lo force cucumbers.	135 ib.
Fried fanfages,	ih.
Collops and eggs,	135, 136
To drefs cold fowl or p'geon,	136
10 mince veal,	ib.
To fry cold veal,	136, 137
To tofs up cold veal white,	137
To hash cold mutton,	ið.
To hash mutton like venison,	137, 138
To make collops of cold beef,	138
To make a florendine of yeal,	ib.
To make falmagundy, Another way,	138, 139
To make little passies,	130
Petit-nattice for garniding of dia	is.
Petit-pattics for garnishing of dishes,	139, 140
CHAP. V	
CHAP. V.	

To dress Fish.

OBSTER fauce, Shrimp fauce,	141 <i>iš.</i>
To make oyster fauce, To make anchovy fauce.	141, 142
To drefs a brace of carp, To drefs carp au bleu,	142, 143

CHAP. VI.

Of Soups and Broths.

TO make strong broths f	or foups o	r gravy,	143
Gravy for white fauce, Gravy for turkey, fowl, or	ragoo,		144 144 <i>ib.</i>
Gravy for a fowl, when you ready	have no		gravy 5 145

Vermicelli foup,	page	145
Macaroni foup,		ib.
Soup creffu,		ib.
To make mutton or veal gravy,		146
To make strong fish gravy,		ib.
To make plum porridge for Christmas	146,	
To make strong broth to keep for use,	' '	347
A craw-fish foup,	147,	0
To make foup fantea, or gravy foup,	T-X/7	148
	148,	
A green peas foup,	140,	1.7
Another way to make green peas foup,		149
A peas foup for winter,	149,	_
Another way to make it,		150
A chefnut foup,		16.
Hare foup,		15I
Soup à la Reine,		151
To make mutton broth,	151,	
Beef broth,	<i>J</i> ,	152
To make Scotch barley broth,	152,	
To make hodge-podge,	- 5-5	153
Hodge-podge of mutton,	7 6 2	
Partridge foup,	150,	1154
To make negable four		154
To make portable foup	154,	1 5:5
Rules to be observed in making soups		
6	. I 55,	156

CHAP. VII.

Of Puddings.

N oat pudding to bake, To make a calf's foot pudding 156,	156.
To make a pith pudding,	157
To make a marrow pudding,	18.
A boiled fuet pudding,	158
A boil d plumb pudding,	ib.
A hunting pudding, A Yorkshire pudding,	ib 2
A vermicelli pudding,	ib.
A fleak puiding,	159
Suet dumptings,	ib.
An Oxford pudding,	1(0
Rules to be observed in making puddings, &c.	il.

CHAP VIII.

Of Pies.

O make a very fine tweet lamb or veat pie,	161
A favoury veal pie,	ib.
To make a favoury lamb or veal pie, 161	1, 162
To make a calf's foot pie,	162
To make an olive pie, 162	
To feafon an egg pie	163
To make a mutton pie,	ib.
A beef steak pie,	ib.
A ham pie, 163	
To make a pigeon pie,	164
To make a giblet pie,	ib.
To make-a duck pie, 164	
A chicken pie,	165
A Cheshire pork pie,	ib.
An ox-cheek pie,	
3 (3) (3)	166
A Yorkshire Christmas pie,	
	167
	, 169
A calf's head pie,	
To make a tort,	170
To make mince pies the best way, 170	
Tort de moy,	171
To make orange of lemon tarts, . 171	
To make different fort of tarts, . 172	, 173
Paste for tarts,	173
Another paste for tarts,	ib.
Puff pafte,	ib.
A good crust for great pies,	ib.
A standing crust for great pies,	ib.
A cold crust,	174
A dripping crust,	ib.
A cruft for cuffards,	ib.
Paste for crackling crust,	:4.

CHAP. IX.

For Lent, or a Fast Dinner, a Number of good Dishes, which you may make use of for a Table at any other Time.

A PEAS foup,		page	175
Green peas foup,		175,	176
Another green peas foup, .			176
Soup meagre,		176,	
To make an onion foup, .			177
To make an eel foup,			ib.
To make a crawfish foup, .			178
To make a muscle soup,		178,	179
To make a scate or thornback soup,		179,	180
To make an oyster soup,		-131	180
To make an almond foup,	•		ib.
To make a rice foup,		180,	
To make a barley foup,		100,	181
To make a turnip foup,		•	ib.
To make an egg foup,		181,	182
To make peas porridge,		101,	182
To make a white-pot,		•	
To make a rice white-pot,	•		ib.
To make rice milk,			ib.
To make an owner feel	•		ib.
To make an orange fool,			183
To make a Westminster fool,			ib.
To make a goofeberry fool,		0	ib.
To make firmity,		183,	184
To make plum porridge, or barley gruel	,	•	184
Buttered wheat,	•		ib.
Plum gruel,			ib.
A flour hafty pudding,			ib.
An oatmeal hafty pudding,	• `		185
An excellent fack posset,	4		ib.
Another fack poffet,	11	185,	186
A fine hafty pudding,			186
To make hasty fritters,		7	ib.
Fine fritters,			ib.
Apple fritters,		186,	
Curd fritters,			187
			3

exiv C O N T E N T S.

Fritters royal,	page 187
Skirret fritters,	ib.
White fritters,	187, 188
Syringed fritters,	. 188
Vine-leaf friters,	188, 189
Clary fritters,	. 180
Apple frazes,	ib:
Almond frazes, .	. <i>ib</i> .
Pancakes,	189, 190
Fine pancakes,	190
A fecond fort of fine pancakes,	. <i>ib</i> .
A third fort,	ib.
A fourth fort, called a quire of paper,	190, 191
Rice puncakes,	. 191
To make a pupton of apples,	iò.
To make black caps,	. ib.
To bake apples whole,	. <i>ib</i> .
To flew pears,	192
To stew pears in a sauce-pan,	. <i>ib</i> .
To flew pears purple,	ib.
To flew pippins whole,	192, 193
A pretty made diffi,	. 193
To make kickshaws,	. ib.
Pain perdu, or cream toofts,	ib.
Salmagundy for a middle dish at supper,	194
·To make a tanfy,	ib.
Another way,	195
To make a hedge-hog,	· ib.
Another way,	195, 196
To make pretty almond puddings,	196, 197
To make tried toafts, .	. 197
To flew a brace of carp,	197, 198
To fry carp,	198
To bake carp,	198, 199
To fry tench,	199, 200
To roaft a cod's head,	. 200
To boil a cod's head,	200, 201
To flew cod,	. 201
To fricasee cod,	ib.
To bake a cod's head,	. 202
To boil farimp, cod, falmon, whiting,	or haddock,
	10.
Or orfter fauce, made thus,	202, 203

PTIC Just 1144 CA	
To dreis little fish,	- page 203
To broil mackarel,	= ib.
To broil weavers,	204
To boil a turbot,	ib_
To bake turbot -	- 204, 205
To drefs a jowl of pickled falmon,	205
To broil falmon,	ib.
Baked salmon,	
To broil mackarel whole,	205, 206
Mackarel à la maitre d'hotelle,	- 206
To broil herrings,	- ib-
To fine herrings,	· ib.
To fry herrings,	207
To make water-fokey,	- ib.
To stew eels,	= ib.
To stew eels with broth,	· ib.
10 dreis a pike.	2.00
To broil haddocks when they are in	high ferson is
TO BIOH COU LOURIUS.	
To fricalee cod founds,	208, 209
To drefs falmon au court Bouillon,	209
To drefs falmon à la braife,	ib.
Salmon in cases,	210
To drefs flat fish,	- ib
To drefe felt Ca	211
To drefs falt fish,	- ib.
To dress lampreys,	ib.
To fry lampreys,	211, 213
To pitchcock eels,	
4.0 iry eels.	212
To broil eels,	<i>ib.</i> —
To farce eels with white fares	212, 213
THE TO CEIS WITH DEOWN TOWN	213.
a value Diece of troffs (kings	· i3.
To toast a fillet or collar of surgeon,	- 214
To boil sturgeon,	214, 215
To crimp code by D	217.
To crimp cod the Dutch way, To crimp feate,	- ib.:
To tricate of	
To tricatee scate or thornback white	, 215, 216
To fricafee it brown,	2.
± 0 m calce to ale milita	216
Typicalee loak brown	216, 217
= 0 DOII TOHIS.	217
Another way to boil foals,	ib.
1	218
67	•

xxvi C O N T E N T S.

To make a collar of fish in ragoo, to look li	ke a
breast of veal collared, - pages 218,	219
To butter crabs or lobsters,	219
To butter lobsters another way,	ib.
To roaft lobsters,	220
To make a fine dish of lobsters,	ib.
To drefs a crab,	ib.
To stew prawns, shrimps, or craw-fish, 220,	22 I
To make scollops of oysters,	22 I
To flew mufeles,	ib.
Another way to stew muscles, - 221,	222
A third way to drefs muscles, · -	222
To flew scollops,	ib.
To ragoo oysters, - 222,	223
To ragoo endive,	223
To ragoo French beans,	224
To make good brown gravy,	ib.
To fricafee skirrets,	ib.
Chardoons fried and buttered, 224,	225
Chardoons à la fromage,	225
To make a Scotch rabbit,	ib.
To make a Welch rabbit,	ib.
To make an English rabbit, -	ib.
Or do it thus,	ib.
Sorrel with eggs,	226
A fricasee, with artichoke bottoms,	ib.
To fry artichokes,	ib.
A white fricasee of mushrooms,	ib.
To make buttered loaves,	227
Broccoli and eggs,	16.
Asparagus and eggs,	ib.
Broccoli in fallad, 227,	228
To make potatoe cakes,	228
A pudding	ib.
To make potatoes like a collar of veal or mutton	, ib .
To broil potatoes,	10.
To fry potatoes,	ib.
Mashed potatoes,	229
To grill thrimps,	<i>ib.</i>
Buttered fhrimps, -	ib.
To drefs spinach,	ib.
Stewed fpinach and eggs 229	230

To bail friends when y	ou have		a on the C
To boil spinach, when y	ou nave	110 10011	
to do it by itself,	2 11	~	page 230
Asparagus forced in Fren	ch rolls,		- <i>ib</i> .
To make oyster loaves,	~		- <i>ib</i> .
To stew parsnips,	~	~	231
To mash parsnips,	**	-	ib.
To stew cucumbers,			ib.
To ragoo French beans,	~	-	232
A ragoo of beans with a fa	arce.		ib.
Or this way, beans ragooe	d with a	cabbao	.e 020 000
Beans ragooed with parfn	ins.	3,000,000	
Beans ragooed with potato	.p.,		233
To ragoo celery,	,,,	•	, 16.
To ragoo mushrooms,		-	233, 234
A pretty dish of eggs,	-	**	234
Eggs à la trips	~	-	234, 235
Eggs à la tripe,	•	-	235
A fricasee of eggs,	-	~	ib.
A ragoo of eggs,	-	~	235, 236
To broil eggs,		-	.236
To drefs eggs with bread,			ib.
To farce eggs,	-	· ·	ib.
Eggs with lettuce,	_	-	ib.
To fry eggs as round as ha	lls.	-	
10 make an eog as hig as t	wentu	_	237.
a to make a grand diffi of e	y ar c		ib.
To make a pretty dish of w	hites of	emme.	237, 238
To dress beans in ragoo,	mics of	eggs,	238, 239.
An amulet of beans,	~	-	239
To make a bean tansey,	Pro.	-	ib.
To make a water tanfey,	***		239, 240
Peas Françoise,	-	**	240
Green peas with cream,		-	240, 241
A farce-meagre oakh			241
A farce-meagre cabbage,			241, 242
To farce cucumbers,	~	-	242
To flew cucumbers, Fried celery,	~	-	ib.
Celory with	-		242, 243
Celery with cream,	•	-	2 + 3
Cauliflower fried,	-	-	ib.
To make an oatmeal puddir	ıg,	-	ib.
TO HEAVE & DOUBLOS BURGE		-	
TO MIGNE 3 JECOND DOLLAR	1 21		243, 244
To make a third fort of pota	atoe pud	ding	244
b	2	. driig	20.

xxviii C O N T E N T S.

To make an orange pudding,	page	244
To make a fecond fort of orange pudding,	1 0	245
To make a third orange pudding,	-	ib.
To make a fourth orange pudding,		ib.
To make a lemon pudding,	245,	246
Another way to make a lemon pudding,		246
To bake an almond pudding,		ib.
To boil an almond pudding,	246,	247
To make a fago pudding,		247
To make a millet pudding,		ib.
To make a carrot pudding,	247,	248
A fecond carrot pudding,		248
To make a cowflip pudding,		ib.
To make a quince, apricot, or white p	ear	
plum pudding,		ib.
To make a pearl barley pudding,	248,	249
To make a French barley pudding,		249
To make an apple pudding,		ib.
To make an Italian pudding,		ib.
To make a rice pudding,	249,	250
A fecond rice pudding,		250
A third rice pudding,		ib.
To boil a cuftard pudding,		ib.
To make a flour pudding,		251
To make a batter pudding,		ib.
To make a batter pudding without eggs,		ib.
To make a grateful pudding,	251,	252
To make a bread pudding.		252
To make a fine bread pudding,		ib.
To make an ordinary bread pudding,		253
To make a baked bread pudding,	•	ib.
To make a hoited loaf,	•	ib.
To make a chefnut pridiing,	253,	254
To make a fine plain baked gad ling.		254
To make a pretty little cheefe-curd puddin	185	:0.
To make an apricet pudding,	254,	255
To make the Ipfwich aim ad pudding,		255 ib.
Pransparent publication		256
Padding for little different,	255,	256
To make a facetment packing,		250 ib.
To make a fine plain of deliver .		ib.
To make a ratofia padeine,		257
To make a bread and butter pudding,		271

CONTENTS. xxix

To make a bailed rice mudding.	onge	257
a contract to state of the stat	5	ib.
To make a cheap rice pudding,	, , ,	258
To make a cheap baked rice pudding,		258
To make a spinach pudding,		ib.
To make a quaking pudding,		ib.
To make a cream pudding, .		259
To make a prune pudding,		ib.
To make a spoonful puddings.		ib.
		ib.
To make an apple pudding,		260
To make yeast dumplings,		ib.
To make Norfolk dumplings, .		
To make hard dumplings,	•	ib.
Another way to nake hard dumplings,	67	ið.
To make apple dumplings, .	9	26I
Another way to make apple dumplings,		ib.
Citron puddings,		ib.
	261,	262
A florendine of oranges or apples,	,	262
To make an artichalta sig	262,	263
	2029	263
To make a sweet egg pie,		
To make a potatoe pie,		ib.
To make an onion pie,		ib.
To make an an orangeado pie,		264.
To make a skirret pie.		ib.
To make an apple pie,	264,	265
Green codling pie,	- 11	265
To make a cherry pie,		ib.
To make a falt fish pie,		266
To make a carp pie,		
		ib.
To make an columnia	266,	
To make an eel pie.		267
To make a flounder pic,		ib.
To make a herring pie,	267,	268
10 make a falmon pie.		268-
To make a lobfter pie.		ib.
To make a muscle pie.		ib.
To make Lent mince pies.		
To collar falmon,		26.
Pers 4		269
To collar eels.		ib.
To collar cels,	269,	ib. 270
To collar eels, To pickle or bake herrings, To pickle or bake mackerel to keep all the		ib.

b 3

To fouse mackerel,			page	271
To pot a lobster,	•			ib.
To pot eels,				272
To pot lampreys,				ib.
To pot chars,	•	-		ib.
To pota pike,	•		272,	273
To pot falmon, .	,			273
Another way to pot falo	non,	•	273,	274

CHAP. X.

Directions for the Sick.

O make mutton broth,	274 ib.
To boil a scrag of veal, To make beef or mutton broth for very weak	20.
people, who take but little nourishment, 274, To make beef drink, which is ordered for weak	275
people, ·	275
To make b ef tea,	ib.
To make pork broth,	ib.
To boil a chicken, 275,	276
To boil pigeons,	276
To boil a partridge, or any other wild fowl,	ih.
To boil a plaice or flounder,	277
To mince yeal, or chicken for the fick, or weak	ið.
people,	ib.
To pull a chicken for the fick,	278
To make chicken broth, : 277,	
To make chicken water,	278 ib.
To make white caudle,	ib.
To make brown caudle,	ib.
To make water gruel,	
To make panado,	279 ib.
To boil fago,	ib.
To boil falop, To make thinglass jelly,	ib.
To make pectoral drink,	ib.
To make buttered water, or what the Germans	
call egg foup, and are very fond of it for fup-	
per. You have it in the chapter for Lent,	a So
To make feed water,	ib.
To make reed water,	

CONTENTS)

To make bread foup for the fick,	page 2	
To make artificial affes milk,		ib.
Cows milk next to affes milk, done thus,	280, 2	
To make a good drink,	. 2	
To make barley water,		ib.
To make fage tea,		ib .
To make it for a child,		<i>ib</i> .
Liquor for a child that has the thrush,		ib.
To boil comfrey roots,		82
To make knuckle broth,		ib.
A medicine for a disorder in the bowels,		ib.

CHAP. XI.

For Captains of Ships.

To make fish fauce to keep the whole years,	283
To make him fauce to keep the whole year.	r, 10.
To pot dripping to fry fish, meat, or fritters, 283;	
To pickle multirooms for the fea,	284
To make mushroom powder,	ib.
To keep mushrooms without pickle,	285
To keep artichoke bottoms dry,	ib.
To fry artichoke bottoms,	ib.
To ragoo artichoke bottoms,	ib.
To dress fish,	286
To bake fish,	ib.
To make a gravy foup,	ib.
To make a peas foup,	ib.
To make pork pudding or beef, &c.	287
To make a rice pudding,	iš.
To make a fuet pudding,	ib.
A 1:	, 288
To make an oatmeal pudding,	288
To bake an oatmeal pudding,	ib.
A rice pudding baked,	ib.
To make peas pudding.	ib.
To make a harrico of French beans, 288	
To make a fowl pie,	280
To make a Cheshire pork pie for sea. 280	
To make lea venison,	200
To make dumplings when you have white brend	, 291

CHAP. XII.

Of Hogs Puddings, Sausages, &c.

O make almond hogs puddings, page	201
Another way,	292
ra tillita way,	ib.
To make hogs puddings with currants, To make black puddings,	ib.
Savolavs.	
To make fine faufages.	293
Lo make common faufages.	94
Oxford faulages,	
I U IDAKE KOLOGINA TAMBATA	95.

CHAP. XIII.

To pot, and make Hams, &c.

1 /	
O pot pigeons or fowls,	295
Le To pot a cold tongue, beef, or venison, 205.	296
To pot venison,	296
To pot a hare,	ib.
To pot tongues, - 296,	207
A hine way to pot a tongue,	297
To pot beef like venison,	298
To pot Cheshire cheese,	ib.
To collar a breast of veal, - 298,	299
To make marble yeal,	299.
To collar beef,	ib.
To collar falmon,	300
To make Dutch beef,	ib.
To make fliam brawn, - 300,	301
To foule a turkey in imitation of flurgeon,	301
To pickle pork,	it.
A pickle for pork which is to be eat foon,	302
To make yeal hams,	ib.
To make beef hams, - 302,	303
To make mutton hams,	303
To make pork hams, - 303,	30+
To make bacon,	304
To fave potted birds that begin to be bad, 304,	30-5
To pickle mackerel, called caveach,	305
The state of the s	2-3

CONTENTS. xxxiii

CHAP. XIV.

Of Pickling.

To pickle walnuts white	page	305;	300
The profite willing willing			306
To pickle walnuts black,	No		307
Lo pickle gerkins,		307,	308
To pickle large cucumbers in flices.	2		308
10 pickle afparagus,		308,	309
To pickle peaches,	-		309
To pickle raddiffi pods.	Chr		310
To pickle French beans.	-		ib.
To pickle cauliflowers.	20		ib.
To pickle beet-root.	A		ib.
To pickle white plums.	œ.,		311
10 pickle onions,			ib
To pickle lemons,	-		ib:
To pickle mushrooms white,	**	311,	312
To make pickle for multirooms.		,	312
To pickle codlins.			ib.
To pickle fennel,	_		313
To pickle grapes,			ib.
To pickle barberries,			314
To pickle red cabbage,		_	ib.
To pickle golden pippins,		314,	3.15
To pickle natturtium bude and lime	s, vou	ick t	hem
The state of the s			3.15
Pickle Ovillers, cockles and my	scles, 2	15.	
Provide young luckers, or voung	artichol	es be	fore
		-	316.
To pickle artichoke bottoms,	3 2		ib.
TO pickle laimphire .		316,	
To pickle mock ginger,		5 7	317
10 Dickle melon manage			il.
Edici 10018 in imitation of beaut			318
Rules to be observed in pickling,			ib.

*xxiv C O N T E N T S.

CHAP. XV.

Of making Cakes, &c.

O make a rich cake,	-		page	319
To ice a great cake,	•		319,	
To make a pound cake,	~		-	320
To make a cheap feed cake,		-	•	ib.
To make a butter cake,	0.4			ib.
To make ginger bread cakes,				321
To make a fine feed or faffron	cake.			ib.
To make a rich feed cake, called	the nu	n's	cake.	22.7
, , , , , , , , , , , , , , , , , , , ,		0		322
To make pepper cakes,	•		_	322
To make Portugal cakes,				ib.
To make a pretty cake			222	
To make gingerbread, -	*		322,	
To make little fine cakes,	ć	_		323 ié.
Another fort of little cakes,	•		•	ib.
To make drop biscuits, .	•			
To make common biscuits,	•		323,	
To make French biscuits,	•	*		324
To make mackaroons,	•	•	0.0.4	ib.
To make Shrewsbury cakes,		•	324,	
To make moudling seles,	•	•		$3^{2}5$ <i>ib</i> .
To make maudling cakes,	•	•		
To make light wigs,		•		ib.
To make very good wigs,		•	325,	
To make buns,	•			326
To make little plum cakes,	•		•	ib.
CHAP.	VVI			
OHAP.	AVI.			
Of Cheelecakes, Creams, Fel	lies.	Wh	int S	v11a-

Of Cheesecakes, Creams, Jellies, Whipt Syllabubs, &c.

To make fine cheesecakes, : To make lemon cheesecakes, .	•	327 328
A tecond fort of lemon cheefecakes,		ib.
To make almond cheefecakes, To make fairy butter,	328,	<i>ib</i> . 329
Almond cuffards,		329 ib.

Plain custards,			page	328
Orange butter,	-	n .	0	ib.
Steeple cream,		-	3 2 S,	330
A fecond lemon cream,	~	-		ib.
Jelly of cream,	-	trs.	330,	331
Orange cream,		•		33I
Goofeberry cream,	q+	tu		ib.
Barley cream,	~	**		iò.
To make pistachio crear	n,			332
Hartshorn cream,	•	~		ib.
Almond cream,	-	-		ib.
A fine cream,	-		_	ib.
Ratafia cream,	_			333
Whipt cream,	_		~	ib.
Whipt fyllabubs,				ib.
Everlasting syllabubs.	9		333,	334
To make a folid iyilabu	b	_	2227	334
To make a trifle,	,			ib
To make hartshorn jelly	T		221	
Orange jelly,	,		334,	335
Ribband jelly,		_	005	335
Calves feet jelly,	_		335,	3313
	-			336
Current jelly,	~		336,	,
Rasberry jam,	-			337
To make hartshorn flur	nmery,	-		ib.
A fecond way to make	nartinorn fi	ımmery,	337:	338
Oatmeal flummery,				338
To make a fine syllabub	from the co	ow,	338,	.339
To make a hedge-hog,		-		339
French flummery,		-	339,	340
A buttered tort,		-		340
Moon-shine,	~		340,	341
The floating island,				34.1
O II		~ ~		- 1
CHA	4 P. XV	/11.		
Of Made Wines, Bre	wing, Frei	ich Brei	ad,	Muf-
J	ins, Gc.			
O make raisin win	e,	ь		342
Elder wine,		-		ii.
Orange wine,	-		342,	
,	-		コサイク	ンナン

xxxvi C O N T E N T S.

Orange wine with raifins - Dage	
To make elder-flower wine, very like Frontinia	313
Goofeberry wine,	c, ib.
Character y Wille,	344
Carrant Wine,	344
Cherry wine,	<i>ib</i> .
Birch wine,	
Quince wine,	345
Cowflip or clary wine,	345
English of Clary Wife,	345
Furnip wine,	ib.
Rafberry wine,	ib.
Rules for brewing, 347, 348,	
The best thing for roped beer,	
When a barrel of beer is turned four,	3+9
To make white I do the firmed lour,	ib.
To make white bread after the London way,	349
	350
French bread,	350
Muffing and acta-land	
A receipt for making broad without he and 1	3 3 2 9
A receipt for making bread without barm, by the	nelp
of leaven,	352
A method to preserve a large stock of yeast which	lliwi
keep and be of use for several months, either	er to
make bread or cakes,	
•	

CHAP. XVIII.

Farring Cherries, and Preserves, &c.

To preferve cherries with the leave	-	the state of the s
To make orange marmalade,	er,	<i>ib.</i> 354: 355
White marmalade,	-	355 ii.
To preferve oranges whole,	355:	356, 357
Quinces whole, To make conferve of red rofes, or	any oth	as 357
	any our	ib.
Conferve of hips, - To make Syrup of rofes,		357, 35 ⁸ 358
Syrup of citron,	•	ib.

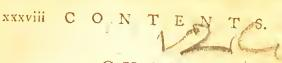
CONTENTS. XXXVII

Syrup of clove gilliflowers, - page	358
Syrup of peach blossoms, - 358,.	359
Syrup of quinces,	359-
To preferve apricots,.	ib.
To preferve damfons whole, - 359,	360
To candy any fort of flowers,	360.
To preferve goofeberries whole, without stoning,	360
	36 T
To preferve walnuts white,	36 I
To preferve walnuts green,	ib.
To preserve the large green plums, 361,	362
To preserve peaches,	
To make quince cakes,	ib.

CHAP. XIX.

To make Anchovies, Vermicelli, Catchup, Vinegar, and to keep Artichokes, French Beans, &c.

O make anchovies, 362,	363
To pickle smelts, where you have plenty,	363.
To make vermicelli,	ib.
To make catchup,	ib.
Another way to make catchup,	364
Artichokes to keep all the year,	
$\Gamma = \Gamma_{\alpha \alpha \alpha \beta} \Gamma_{\alpha \beta \beta$	ib.
To keep French beans all the year, 364,	365
To keep green peas till Christmas,	365
Another way to preferve green peas,	ib.
To keep green gooseberries till Christmas,	366
To keep red goofeberries,	
To keep welputs all the sees	10.
To keep walnuts all the year,	ib.
To keep lemons, - 366,	367
To keep white bullice, pear-plums, or damfons,	Sec.
for tarts or pies,	
To make and	367
To fru fruit	368
To fry fmelts,	3.68
To dress white bait,	<i>ib</i> .
To reaft a pound (1)	
10 Toute a pound of butter, . 368,	200



CHAP. XX.

Of Distilling.

How to use this ordinary still, To make treacle water,	· pa	ge 369 ib.
Black cherry water, Hysterical water,	•	370 ib.
To distil red rose buds,	•	ib.
To make plague water, To make furfeit water,		371 372
To make milk water, .		ib.

CHAP. XXI.

How to Market, and the Seasons of the Year for Butchers' Meat, Poultry, Fish, Herbs, Roots, and Fruits, &c.

PIECES in a bullock,	37,3
	ib.
In a calf,	374
in a noute lamb,	374
In a hog,	ib.
A bacon hog,	:b-
To chuse butchers' meat,	256
How to chuse brawn, venison, Westphalia hams	, &c.
376	377
To chuse butter, cheese, and eggs, 377	378
	378
How to chuse poultry, &c 378, 379,	
Lith in forfan Candlemas quantas	
7 6: 10	
Midsummer quarter,	16.
Michaelmas quarter, : 381,	352
	382
How to chuse fish, 382	-
7 79 7 11 1 1 1 1 1 1 1 1 1 1 1 1 1 1 1	384

CONTENTS. ***

February.—Fruits yet lasting, - page	
March.—Fruits yet lasting,	ib.
April - Fruits yet lafting,	ib.
May.—The product of the kitchen and fruit	
garden this month, - 384,	385
June. The product of the kitchen and fruit	
garden.	385
July The product of the kitchen and fruit	. 7
garden.	ib.
August The product of the kitchen and fruit	0.4
garden.	386
SeptemberThe product of the kitchen and	
fruit garden,	ib.
OctoberThe product of the kitchen and fruit	
garden,	ib.
November.—The product of the kitchen and	
fruit garden,	387
December.—The product of the kitchen and	
fruit garden,	ib.

CHAP. XXII.

A Certain cure for the bite of a mad dog, 387,	388
Another cure for the bite of a mad dog,	388
A receipt against the plague, 388,	380
How to keep clear from bugs, - 389,	390
An effectual way to clear the bedstead of bugs,	390
Directions for the house-maid,	ib.

ADDITIONS.

Another way to drefs a turtle,		Page
Another way to drefe a turn!	391,	392
To make mock turtle,	392,	393
To make ice cream.	393,	
A turkey, &c. in jelly	394,	395
J. O make citron	-	395
To candy cherries or green	395,	
Take Holl Hollies Out of Lines	-	396
1.0 make indian pickle	-	ib.
To prevent the infection among horned ca	-	<i>ib</i> .
among norned ca	ittle,	397

NECESSARY DIRECTIONS

FOR

CARVING.

To rear a goose,	ng Tg	307
To well a goole,	**	397 ib.
To unbrace a mallard or duck, To unlace a coney,	-	ib.
To wing a partridge or quail,	•	398
To allay a pheafant or teal,		ib.
10 dilmember a hern	-	ib.
To thigh a woodcock,	-	ib.
To display a crane,	-	ib.
To lift a fwan,	10	ib.
and a strain,		399

APPENDIX.

Bfervations on preferving falt meat, 10 as to	
keep it mellow and fine for three or four	
months; and to preserve potted but-	
ter, - pages 400,	401
To dress a mock turtle,	401
To dress haddocks after the Spanish way,	ib.
To drefs haddocks the Jews way, -	4.03
A Spanish peas soup,	ib.
To make onion foup the Spanish way, -	ib.
Milk foup the Dutch way, - 402,	403
Fish pasties the Italian way,	403
Asparagus the Italian way,	ib.
Red cabbage dreffed after the Dutch way, good	
for a cold in the breaft,	ib.
Cauliflowers dreffed the Spanish way,	ib.
Carrots and French beans dreffed the Dutch	
way,	404
Beans dressed the German way, -	ib:
Artichoke fuckers dreffed the Spanish way,	ib.
To dry pears without fugar,	ib.
Ginger tablet,	ib.
Artichokes preferved the Spanish way, -	40.
Observations on the Italian, French, Portuguese	
and Spanish methods of dreffing fish, &c -	ib.
To make almond rice	· ib.
To make Mam chocolate, - 405,	406
Marmalade of eggs the Jews way,	406
A cake the Spanish way,	ib.
A cake another way,	ib.
To dry plums, - 406.	
To rualle fugar of pearl,	407
To make fruit wafers of codling, &c	ib.
To make white wafers.	ib.
To make brown wafers,	408
How to dry peaches,	408
To make almond knots.	<i>ib</i> .
To preferve apricots, a 408	100

How to make almond milk for a wash, -	page	400
How to make goofeberry wafers,	1 - 9 -	ib.
How to make the thin apricot chips,		410
How to preferve golden pippins,	_	ib.
To preferve grapes,	~	ib.
To preserve green codlings, -	410,	
How to make blackberry wine, -	1 /	411
The best way to make raisin wine, -	411,	-
How to preserve quinces whole,	1 ,	412
How to make orange wafers,	412,	
How to make orange cakes,		413
How to make white cakes, like china dishes		ib.
To make a lemon honeycomb, -	413,	
How to dry cherries,	1 3.	414
How to make fine almond cakes,		ib.
How to make Uxbridge cakes,	•	ib.
How to make mead,		415
To make marmalade of cherries,		ib.
To dry damfins,		ib.
Marmalade of quince white,		ib.
To preferve apricots or plums green,		416
To preferve cherries,		ib.
To preferve barberries,		ib.
How to make wigs,		ib.
To make fruit wafers; codlins or plums do	best,	417
To make German puffs,	,	ib.
To make cracknels,		ib.
To make orange loaves,	417;	
To make a lemon tower of pudding,		418
How to make the clear lemon cream,	•	ib.
How to make chocolate,	418,	410
Another way to make chocolate,		419
Cheefecakes without currants,		ib.
How to preferve white pear-plums,	419,	420
To preserve currants,		420
To preferve rafberries,		ib.
To make biscuit bread,	420,	421
To candy angelica,		421
To preferve cherries,		<i>ib</i> .
Fo barrel morello cherries,		ib.
Pri 1	3.21.	422

The filling for the aforesaid plums,	- pag	e 422
To candy cassia,	-	ib.
To make carraway cakes,	422	, 423
To preferve pippins in slices,	~	423
Sack cream like butter,		ib.
Barley cream,	-	ib.
Almond butter, -	-	424
Sugar cakes, -	·	ib.
Sugar cakes, another way,	-	ib.
Clouted cream,	-	425
Quince cream, -	-	ib.
Citron cream,	-	ib:
Cream of apples, quince, goofeberr	ties, prune	s, or
rasberries,	425,	, 426
Sugar-loaf cream, -	-	426
Conferve of rofes boiled, -		427
How to make orange bifcuits,	-	ib.
How to make yellow varnish,	-	ib.
How to make a pretty varnish to co		
baskets, bowls, or any board when	e nothing	
hot is fet on,		428
How to clean gold or filver lace,	-	ib.
How to make fweet powder for clothe	es,	ib.
To clean white fattins, flowered filks,	with gold	
and filver in them,		ib.
To keep arms, iron, or steel, from ru	ifting,	429.
The Jews way to pickle beef, which w	'ill go good	
to the West Indies, and keepa year g	good in the	•
pickle; and with care will go to the	East Indies	s, ib.
How to make cyder,	429,	430
For fining cyder,		430
To make chouder, a sea disti,	-	43 i
To clarify fugar after the Spanish way.	,	ib.
To make Spanish fritters,	-	ib.
To fricasee pigeons the Italian way,		432
Pickled beef for present use,	-	ib.
Beef steaks after the French way,	~	ib.
A capon done after the French way, To make Hamburgh faufages.		ib.
To make Ilamburgh laulages.	122.	122

00	
Saufages after the German way, page	433
A turkey stuffed after the Hamburgh way,	ib.
Chickens dressed the French way,	ib.
A calf's head dreffed after the Dutch way,	ib.
Chickens and turkeys drolled after the Distal	10.
Chickens and turkeys dreffed after the Dutch way,	434
To make a fricasee of calves feet and chaldron,	
after the Italian way,	ib.
To pickle the fine purple cabbage, fo much ad-	
mired at the great tables,	ib.
To make the pickle.	
To raise mushrooms,	435
The stag's heart water,	ib.
To make angelica water,	
To make milk water,	435
To make think water,	ib.
To make flip coat cheefe,	ib.
To make brick-bat cheese. It must be made in	
September,	ib.
To make cordial poppy water,	437
To make white mead,	ib
To make brown pottage,	ib.
To make white barley pottage with a large	
chicken in the middle,	0
To make a frances in a self-	438
To make a frangas incopades,	ib.
To make a Scotch haggafs,	ib.
To make it with sweet fruit, . 438,	439
Lo make ione crout,	439
To keep green peas, beans, &c. and fruit,	1 2 7
fresh and good till Christmas, 439.	440
To make paco-lilla, or Indian pickle, the fame	770
the mangoes come over in,	
To preferve even phere sound with T. 1:	440
To preferve cucumbers equal with any India	
fweet-meat, . 440,	441
The Jews way of preferving falmon, and all forts	
OI 11111,	442
To preferve tripe to go to the East Indies.	412
The manner of drelling various forts of dried fish:	17.
as flockfish, cod, talmon, whitings, &c. 442,	112
he man of one and a second	414
The way of curing hackeret, . 414.	23.5

CONTENTS.

xlv

To drefs cured mackerel, page 445 Calves feet stewed, 26. ib. To make fricandillas, To make a fine bitter, 445 An approved method practifed by Mrs. Dukely, the Queen's tyre woman, to preserve hair, and make it 446 grow thick, To make Carolina fnow balls, ib. ib: A Carolina rice pudding, To distil treacle water, lady Monmouth's way, 447

Pages 449, 450, 451, 452, 453, 454, 455, 456, 457, 458, 459, and 460, contain The Order of a Modern Bill of Fare for every Month in the Year.

5

RECEIPTS

F O R

PERFUMERY, &c.

O make red, light o	r purple	wash-bal	ls, page 4	63
To make red, blue	, or pu	rple wash	balls, or	to
marble ditto,	~	-	463, 4	
White almond wash ball	S,	_		64
Brown almond wash balls	3,	-	464, 40	
To make lip falve,				65
A stick or composition to	o take	hair out b	v the roo	ts.
				ib.
To make white lip salve,	and for	r chopped		
face,		- * * * * * * * * * * * * * * * * * * *		6.
French rouge, -		_		6.
Opiate for the teeth,				ib.
Delefcot's opiate,	_	_		56
To make shaving oil,	-		•	Ъ.
To take iron moulds out	of line	en, and o	reafe out	of
woollen or filk,		-	i	Ъ.
Wash for the face,	_			В.
Liquid for the hair,	_	_		Ъ.
To make white almond p.	afte.			<i>b</i> .
To make brown al nond	palte.	_	40	
Sweet scented bags to lay	with lin	ien.		b.
Honey water, -		-		Ъ.
Orange water, -				В.
Lemon bitter, -				6.
Marechalle powder,	_		467, 46	
Virgin's milk,			40/, 40	8
Eau de bouquet,		_		в.
and do bouldact		-	2.	

CONTENTS. xIvii,

Ambrosia nosegay,		-		page	468
Pearl water,	40	`	-	1 5	ib.
Eau de luce,	-		_		ib.
Milk flude water,					ib.
Miss in her teens,		_			469
Lady Lilly's ball,					ib.
Hard pomatum,	′ _		_		ib.
Soft pomatum,					ib.
Nun's cream,					ib.
Eau fans pareil,					
Beautifying water,	-		_		ib.
Lozanges for the bear	ut bases	-			470
Lozenges for the hear	rt burn,		-		ib.
Lozenges for a cold,		-			ib.
To make dragon root	ıs,	•			16.
Shaving powder,	~		-		ib.
Windfor foap,	-		-		ib.
Soap to fill shaving b	oxes		-		47 I
Tooth powder,	-				ib.
Cold cream,	-		· '		ib.
Turlington's balfam,		-	_		ib.
Sirop de capillaire,		-		471,	472
Remedy for a confun	ption,		-	' ' '	472
To stop a violent purs	ging, or	flux,			
For obstructions in th	ie womb.		_		473 ib.
Another for obstruction	ons,				ib.
For a hoarfenefs,	-	_			ib.
,					1110



ART OF COOKERY

MADE

PLAIN and EASY.

CHAP. I.

Of Roasting, Boiling, &c.

HAT professed cooks will find fault with touching upon a branch of cookery which they never thought worth their notice, is what I expect: however, this I know, it is the most necessary part of it; and few servants there are, that know how to roast and to boil to perfection.

I do not pretend to teach professed cooks, but my design is to instruct the ignorant and unlearned (which will likewise be of great use in all private samilies), and in so plain and sull a manner, that the most illiterate and ignorant person, who can but read, will

know how to do every thing in Cookery well.

I shall first begin with roast and boiled of all forts, and must desire the cook to order her fire according to what she is to dress; if any thing very little or thin, then a pretty little brisk fire, that it may be done quick and nice; if a very large joint, then be fure a good fire be laid to cake. Let it be clear at the bottom; and when your meat is half done, move the dripping pan and spit a little from the fire, and shir up a good brisk fire; for according to the goodness of your fire, your meat will be done sooner or later.

B

B E E F.

IF beef, be fure to paper the top, and baste it well all the time it is roasting, and throw a handful of sakt on it. When you see the smoak draw to the fire, it is near enough; then take off the paper, baste it well and drudge it with a little flour to make a fine froth. Never salt your roast meat before you lay it to the fire, for that draws out all the gravy. If you would keep it a sew days before you dress it, dry it very well with a clean cloth, then flour it allover, and hang it where the air will come to it; but be fure always to mind that there is no damp place about it, if there is, you must dry it well with a cloth. Take up your meat, nd garnish your dish with nothing but horse-raddish.

MUTTON and LAMB.

AS to roasting of mutton, the loin, the chine of mutton, (which is the two loins,) and the saddle, (which is the two necks and part of the shoulders cut together,) must have the skin raised and skewered on, and, when near done, take off the skin, baste, and flour it to froth it up. All other forts of mutton and lamb must be roasted with a quick, clear fire, without the skin being raised, or paper put on, and, when near done, drudge it with a little flour to froth it up. Garnish mutton with horse-raddish; lamb, with cresses or small-sallading.

F. E A L.

AS to veal, you must be careful to roast it to a sine brown; if a large joint, a very good sire; if a small joint, a pretty little brisk fire; if a sillet or loin, be sure to paper the fat, that you lose as little of that as possible. Lay it some distance from the sire till it is soaked, then lay it near the fire. When you lay it down, baste it well with good butter; and when it is near enough, baste it again, and drudge it with a little flour. The breast you must roast with the caul on till it is enough; but skewer the sweetbread on the backside of the breast. When it is night enough, take off the caul, baste it and drudge it with a little flour

PORK.

PORK must be well done, or it is apt to surfeit. When you roast a loin, take a sharp pen-knife and cut the skin across, to make the crackling eat the better. The chine must be cut, and so must all pork that has the rind on. Roast a leg of pork thus: take a knife, as above, and score it: stuff the knuckle part with fage and onion, chopped fine with pepper and falt: or cut a hole under the twist, and put the sage, &c. there, and skewer it up with a skewer. Roast it crisp, because most people like the rind crisp, which they call crackling. Make some good apple-sauce, and fend it up in a boat; then have a little drawn gravy to put in the dist. This they call a mock goose. The spring or hand of pork, if very young, roasted like a pig, eats very well; or take the spring, and cut off the shank or knuckle, and sprinkle sage and onion over it, and roll it round, and tye it with a string, and roast it two hours, otherwise it is better boiled. The spare rib should be basted with a little bit of butter, a very little dust of flour, and some fage shred small: but we never make any fauce to it but apple-fauce. The best way to dress pork griskins is to roast them, baste them with a little butter and sage, and a little pepper and falt. Few eat any thing with these but mustard.

To reaft a Pig.

SPIT your pig and lay it to the fire, which must be a very good one at each end, or hang a flat iron in the middle of the grate. Before you lay your pig down, take a little fage shred small, a piece of butter as big as a walnut, and a little pepper and salt: put them into the pig, and sew it up with coarse thread, then flour it all over very well, and keep flouring it till the eyes drop out, or you find the crackling hard. Be sure to save all the gravy that comes out of it, which you must do by setting basons or pans under the pig in the dripping-pan, as soon as you find the gravy begins to run. When the pig is enough, stir the fire up brisk; take a coarse cloth, with about a

quarter of a pound of butter in it, and rub the pig all over till the crackling is quite crifp, and then take it up. Lay it in your dish, and with a sharp knife cut off the head, and then cut the pig in two, before you draw out the spit. Cut the ears off the head and lay at each end, and cut the under jaw in two and lay on each side: melt some good butter, take the gravy you saved and put into it, boil it, and pour it into the dish with the brains bruised sine, and the sage mixed all together, and then send it to table.

Another way to roast a Pig.

CHOP some sage and onion very sine, a sew crumbs of bread, a little butter, pepper and salt rolled up together, put it into the belly, and sew it up before you lay down the pig; rub it all over with sweet oil; when it is done, take a dry cloth and wipe it, then take it into a dish, cut it up, and send it to table with the sauce as above.

Different forts of Sauce for a Pig.

NOW you are to observe there are several ways of making farce for a pig. Some do not love any fage in the pig, only a crust of bread; but then you should have a little dryed fage rubbed and mixed with the gravy and butter. Some love bread-fauce in a bason, made thus: take a pint of water, put in a good piece of crumb of bread, a blade of mace, and a little whole pepper; boil it for about five or fix minutes, and then pour all the water off: take out the spice, and heat up the bread with a good piece of butter, and a little milk or cream. Some love a few currents boiled in it, a glass of wine, and a little sugar, but that you must do just as you like it. Others take half a pint of good beef gravy, and the gravy which comes out of the pig, with a piece of butter rolled in flour, two spoonfuls of catchup, and boil them all together, then take the brains of the pig and bruife them fine; put all thefe together, with the fage in the pig, and pour it into your dish. It is a very good fance. When you have not gravy enough comes out of your pig with the butter for fauce, take about half a pint of vesl gravy and add to it; or flew the petty-toes, and take as

much of that liquor as will do for fauce, mixed with the other.—N. B. Some like the fauce fent in a boat or bason.

To roaft the hind quarter of a Pig, lamb-fashion.

AT the time of the year when house-lamb is very dear, take the hind-quarter of a large roasting pig, take off the skin and roast it, and it will eat like lamb with mint sauce, or with a sallad, or Seville orange. Half an hour will roast it.

To bake a Pig,

IF you should be in a place where you cannot roast a pig, lay it in a dish, stour it all over well, and rub it over with butter; butter the dish you lay it in, and put it into the oven. When it is enough, draw it out of the oven's mouth, and rub it over with a buttery cloth; then put it into the oven again till it is dry; take it out and lay it in a dish; cut it up, take a little veal gravy, and take off the fat in the dish it was baked in, and there will be some good gravy at the bottom; put that to it, with a little piece of butter rolled in slour; boil it up, and put it into the dish, with the brains and sage in the belly. Some love a pig brought whole to table; then you are only to put what sauce you like into the dish.

To melt Butter.

IN melting of butter you must be very careful; let your saucepan be well tinned; take a spoonful of cold water, a little dust of slour, and half a pound of butter cut to pieces: be sure to keep shaking your pan one way, for fear it should oil; when it is all melted, let it boil, and it will be smooth and sine. A silver pan is best, if you have one.

To roaf Geefe, Turkies, &c.

WHEN you roast a goose, turkey, or sowls of any fort, take care to singe them with a piece of white paper, and baste them with a piece of butter; drudge them with a little slour, and sprinkle a little salt on; and when the smoke begins to draw to the fire, and

they look plump, baste them again, and drudge them with a little flour, and take them up.

Sauce for a Goofe.

FOR a goofe make a little good gravy, and put it into a bason by itself, and some apple-sauce into another.

Sauce for a Turkey.

FOR a turkey good gravy in the dish, and either bread or onion sauce in a bason, or both.

Sauce for Forels.

TO fowls you should put good gravy in the dish, and either bread, parsley, or egg sauce in a bason.

Sauce for Ducks.

FOR ducks, a little gravy in the dish, and onion-fauce in a cup, if liked.

Sauce for Pheafants and Partridges.

PHEASANTS and partridges should have gravy in the dish, and bread-sauce in a cup, and poverroy-sauce.

To roast Larks.

PUT a small bird-spit through them, and tie them on another; roast them, and all the time they are roasting keep basting them very gently with butter, and sprinkle crumbs of bread on them till they are almost done; then let them brown before you take them up.

The best way of making crumbs of bread is to rub them through a fine cullender, and put into a little butter in a stew-pan; melt it, put in your crumbs of bread, and keep them stirring till they are of a light brown; put them on a sieve to drain a sew minutes; lay your larks in a dish, and the crumbs all around, almost as high as the larks, with plain butter in a cup, and some gravy in another.

To roast Woodcocks and Snipes.

PUT them on a little bird spit, and tie them on another, and put them down to roast; take a round

of a threepenny loaf, and toast it brown and butter it; then lay it in a dish under the birds; baste them with a little butter; take the trail out before you spit them, and put into a small stew pan, with a little gravy; simmer it gently over the fire for sive or six minutes; add a little melted butter to it, put it over your toast in the dish, and when your woodcocks are roasted put them on the toast, and set it over the lamp or chasing-dish for three minutes, and send them to table.

To roast a Pigeon.

TAKE some parsley shred sine, a piece of butter as big as a walnut, a little pepper and salt; tie the neckend tight: tie a string round the legs and rump, and sasten the other end to the top of the chimney-piece. Baste them with butter, and when they are enough lay them in the dish, and they will swim with gravy. You may put them on a little spit, and then tie both endsclose.

To broil a Pigeon.

WHEN you broil them, do them in the same manner, and take care your fire is very clear, and set your gridiron high, that they may not burn, and have a little parsley and butter in a cup. You may split them, and broil them with a little pepper and salt; and you may roast them only with a little parsley and butter in a dish:

Directions for Geefe and Ducks.

As to the geefe and ducks, you should have sage and onions shred fine, with pepper and falt put into the

belly.

PUT only pepper and falt into wild-ducks, eafterling, wigeon, teal, and all other forts of wild-fowl, with gravy in the dish, or some like sage and onion in one.

To roast a Hare.

TAKE your hare when it is cased; truss it in this manner, bring the two hind legs up to its sides, pull the fore legs back, put your skewer first into the hind-

leg, then into the fore-leg, and thrust it through the body; put the fore-leg on, and then the hind-leg, and a skewer through the top of the shoulders and back part of the head, which will hold the head up. Make a pudding thus; take a quarter of a pound of beef-suet, as much crumb of bread, a handful of parsley chopped fine, some sweet herbs of all forts, such as basil, marjoram, winter-savory, and a little thyme, chopped very fine, a little nutmeg grated, some lemon-peel cut sine, pepper and salt, chop the liver sine, and put in with two eggs, mix it up, and put it into the belly, and sew or skewer it up; then spit it and lay it to the fire, which must be a good one. A good fized hare takes one hour, and so on in proportion:

Different forts of Sauce for a Hare.

TAKE for fauce, a pint of cream, and half a pound of fresh butter; put them in a sauce-pan, and keep sturring it with a spoon till the butter is melted, and the sauce is thick; then take up the hare, and pour the sauce into the dish. Another way to make sauce for a hare is, to make good gravy, thickened with a little piece of butter rolled in slour, and pour it into your dish. You may leave the butter out, if you do not like it, and have some currant jelly warmed in a cup, or red wine and sugar boiled to a syrup, done thus: take a pint of red wine, a quarter of a pound of sugar, and set over a slow sire to simmer for about a quarter of an hour. You may do half the quantity, and put it into your sauce-boat or bason.

To broil Steaks.

FIRST have a very clear brifk fire: let your gridinon be very clean; put it on the fire, and take a chaffing difh with a few hot coals out of the fire, put the difh on it which is to lay your steaks on, then take fine rump steaks about half an inch thick; put a little pepper and falt on them, lay them on the gridiron, and (if you like it) take a shalot or two, or a fine onion, and cut it fine; put it into your dish. Keep turning your steaks quick till they are done, for that keeps the gravy in them.—When the steaks are enough, take them carefully off into your dish, that none of the gravy be lost; then have

ready a hot diffi and cover, and carry them hot to table with the cover on. You may fend shalot in a plate, chopt fine.

Directions concerning the Sauce for Steaks.

IF you love pickles or horse-raddish with steaks never garnish your dish, because both the garnishing will be dry, and the steaks will be cold, but lay those things on little plates, and carry to table. The great nicety is to have them hot and full of gravy.

General Directions concerning Broiling.

As to mutton and pork steaks, you must keep them turning quick on the griditon, and have your diffa ready over a chaffing-dish of hot coals, and carry them to table covered hot. When you broil sowls or pigeons, always take care your fire is clear, and never bafte any thing on the gridiron, for it only makes it finoked and burnt

General Directions concerning Boiling.

As to all forts of boiled meats, allow a quarter of an hour to every pound, be fure the pot is very clean, and skim it well, for every thing will have a schim rife, and if that boils down, it makes the meat black. All forts of fresh meat you are to put in when the water boils, but falt meat when the water is warm.

To boil a Ham.

WHEN you boil a ham, put it into your copper when the water is pretty warm, for cold water draws the colour out; when it boils, be careful it boils very flowly. A ham of twenty pounds takes four bours and an half, larger and finaller in proportion. Keep the copper well skimmed. A green ham wants no foaking, but an old ham must be foaked sixteen hours in a large tub of fost water.

To boil a Tongue.

A Tongue, if falt, foak it in fost water all night, boil it three hours; if fresh out of the pickle, two hours and an half, and put it in when the water boils, take it out and pull it, trim it, garnith with greens and carrots.

To boil Foruls and House-lamb.

FOWLS and house-lamb boil in a pot by themfelves, in a good deal of water, and if any scum arises take it off. They will be both sweeter and whiter than boiled in a cloth: A little chicken will be done in sisteen minutes, a large chicken in twenty minutes, a good sowl in half an hour, a little turkey or goose in an hour, and a large turkey in an hour and a half.

Sauce for a boiled Turkey.

THE best sauce for a boiled turkey is a good oyster and celery fauce. Make oyster-fauce thus : take a pint of oysters and set them off, strain the liquor from them, put them in cold water, and wash and beard them, put them into your liquor in a stew-pan, with a blade of mace, and some butter rolled in flour, and a quarter of a lemon; boil them up, then put in half a pint of cream, and boil it all together gently; take the lemon and mace out, fqueeze the juice of the lemon into the fauce, then ferve it in your boats or basons. Make celery-sauce thus: take the white part of the celery, cut it about one inch long; boil it in some water till it is tender, then take half a pint of veal broth, a blade of mace, and thicken it with a little flour and butter, put in half a pint of cream, boil them up gently together, put in your celery and boil it up, then pour it into your boats.

Sauce for a boiled Goofe.

SAUCE for a boiled goofe must be either onions or cabbage, first boiled and then stewed in butter for five minutes.

Sauce for boiled Ducks or Rabbits.

TO boiled ducks or rabbits, you must pour boiled onions over them, which do thus; take the onions, peel them, and boil them in a great deal of water; that your water, then let them boil about two hours, take them up, and throw them into a cullender to drain, then with a knife chop them on a board, and

rub them through a cullender; put them into a fauce-pan, just shake a little flour over them, put in a little milk or cream, with a good piece of butter, and a little falt; fet them over the fire, and when the butter is melted they are enough. But if you would have onion-sauce in half an hour, take your onions, peel them, and cut them in thin flices, put them into milk and water, and when the water boils they will be done in twenty minutes, then throw them into a cullender to drain, and chop them and put them into a sauce-pan; shake in a little flour, with a little cream if you have it, and a good piece of butter; stir all together over the fire till the butter is melted, and they will be very fine. The sauce is very good with roast mutton, and it is the best way of boiling onions.

To roast Venison.

TAKE a haunch of venison and spit it; rub some butter all over your haunch; take sour sheets of paper well buttered, put two on the haunch; then make a passe with some flour, a little butter and water; roll it out half as big as your haunch, and put it over the sat part, then put the other two sheets of paper on, and tie them with some pack-thread; lay it to a brisk fire, and basse it well all the time of roasting; if a large haunch of twenty-sour pounds it will take three hours and an half, except it is a very large fire, then three hours will do: smaller in proportion.

To dress a Haunch of Mutton.

HANG it up for a fortnight, and dress it as directed for a haunch of venision.

Different firts of Sauce for Venison.

YOU may take either of these sauces for venison. Currant-jelly warmed; or a pint of red wine, with a quarter of a pound of sugar, summered over a clear fire for sive or six minutes; or a pint of vinegar, and a quarter of a pound of sugar, summered till it is a syrup.

To roast Mutton Venison-fashion.

TAKE a hind quarter of fat mutton, and cut the leg like an haunch; lay it in a pan with the backfile of it down, pour a bottle of red wine over it, and let it lie twenty-four hours, then spit it, and baste it with the same liquor and butter all the time it is roasting at a good quick fire, two hours will do it. Have a little good gravy in a cup, and sweet sauce in another. A good fat neck of mutton eats finely thus.

To keep Venison or Hares sweet; or to make them fresh when they slink.

IF your venison be very sweet, only dry it with a cloth, and hang it where the air comes. If you would keep it any time, dry it very well with clean cloths, rub it all over with ground pepper and hang it in an airy place, and it will keep a great while. If it flinks, or is musty, take some lukewarm water and wash it clean; then take fresh milk and water lukewarm and wash it again; then dry it in clean cloths very well, and rub it all over with ground pepper, and hang it in an airy place. When you roast it, you need only wipe it with a clean cloth, and paper it as before mentioned. Never do any thing else to Venifon, for all other things spoil your venison, and take away the fine flavour, and this preferves it better than any thing you can do. A hare you may manage just the fame way.

To roal a Tongue and Udder.

PARBOIL them first for two hours, then roast it, sick eight or ten cloves about it; baste it with butter, and have some gravy and gallintine-sauce, made thus: take a few bread crumbs, and boil in a little water, beat it up, then put in a gill of red wine, some sugar to succeed it; put it in a bason or boat.

To roaft Rabbits.

BASTE them with good butter, and drudge them with a little flour. Half an hour will do them, at a very quick, clear fire; and if they are very finall, twenty minutes will do frem. Take the liver with a little banch of partley and boil them, and then chop them

very fine together. Melt fome good butter, and put half the liver and parsley into the butter; pour it into the dish, and garnish the dish with the other half—Let your rabbits be done of a fine light brown; or put the sauce in a boat.

To roast a Rabbit Hare-fashion.

LARD arabbit with bacon; roast it as you do a hare, with the stuffing in the belly, and, it eats very well. But then you must make gravy sance; but if you do not lard it, white sauce made thus: take a little veal broth, boil it up with a little slour and butter, to thicken it, then add a gill of cream; keep it stirring one way till it is smooth, then put it in a boat or in the dish.

Turkies, Pheasants, &c. may be larded.

YOU may lard a turkey or pheafant, or any thing, just as you like it.

To roast a Fowl Pheasant-fashion.

IF you should have but one pheasant, and want two in a dish, take a large full grown fowl, keep the head on, and truss it just as you do a pheasant; lard it with bacon, but do not lard the pheasant, and nobody will know it.

Rules to be observed in Roasting.

IN the first place, take great care that the spit be very clean; and be sure to clean it with nothing but sand and water. Wash it clean, and wipe it with a dry cloth; for oil, brick-dust, and such things, will spoil your meat.

B E E F.

TO roast a piece of beef about ten pounds will take an hour and an half, at a good fire. Twenty pounds weight will take three hours, if it be a thick piece; but if it be a thin piece of twenty pounds weight, two hours and a half will doit; and fo on according to the weight of your meat, more or less.—Observe, in frosty weather your beef will take half an hour longer.

MUTTON.

A Leg of Mutton of fix pounds will take an hour at a quick fire; if frosty weather an hour and a quarter; nine pounds, an hour and a half; twelve pounds will take two hours; if frosty, two hours and a half; a large saddle of mutton will take three hours, because of papering it; a small saddle will take an hour and a half, and so on according to the size; a breast will take half an hour at a quick sire; a neck, if large, an hour; if very small, little better than half an hour; a shoulder much about the same as a leg; a chine of twelve pounds an hour and an half, and so on.

P O R K.

PORK must be well done. To every pound allow a quarter of an hour: for example, a joint of twelve pounds weight, three hours, and so on; if it be a thin piece of that weight, two hours will roast it.

Directions concerning Beef, Mutton, and Pork.

THESE three you may baste with fine nice dripping. Be sure your dripping be very good and brisk; but do not lay your meat too near the fire, for fear of burning or scorching.

VEAL.

VEAL takes much the same time roasting as pork; but be sure to paper the sat of a loin or fillet, and baste your veal with good butter.

HOUSE-LAMB.

If a large fore-quarter, an hour and an half; if a finall one, an hour. The outfide must be papered, basted with good butter, and you must have a very quick fire. If a leg, about three quarters of an hour; if very small, half an hour will do.

A P I G.

IF just killed an hour; if killed the day before, an hour and a quarter; if a very large one, an hour and a half. But the best way to judge, is when the eyes drop out, and the skin is grown very hard; then you

must rub it with a coarse cloth, with a good piece of butter rolled in it, till the crackling is crisp, and of a fine light brown.

A HARE.

YOU must have a quick fire. If it be small hare, put three pints of milk and half a pound of fresh butter in the dripping-pan, which must be very clean and nice; if a large one, two quarts of milk and half a pound of fresh butter. You must baste your hare well with this all the time it is roassing; and, when the hare has soaked up all the butter and milk, it will be enough. Put your gravy, and hot currant-jelly, in boats.

A TURKEY.

A middling turkey will take an hour; a very large one, an hour and a quarter; a small one, three quarters of an hour. You must paper the breast till it is near done enough, then take the paper off and froth it up. Your fire must be very good.

A GOOSE.

Observe the same rules.

FOWLS.

A large fowl, three quarters of an hour; a middling one, half an hour; very finall chickens twenty minutes. Your firemust be very quick and clear when you lay them down.

TAME DUCKS.

Observe the same rules.

WILD DUCKS.

Twenty minutes; if you love them well done, twenty-five minutes.

TEAL, WIGEON, &c.

Wigeon a quarter of an hour. Teal eleven or twelve minutes.

WOODCOCKS.

Twenty-five minutes.

PARTRIDGES and SNIPES.

Twenty minutes.

PIGEONS and LARKS.

Twenty minutes.

Directions concerning Poultry.

IF your fire is not very quick and clear when you lay your poultry down to roaft, it will not eat near fo fweet, or look to beautiful to the eye.

To keep Meat hot.

THE best way to keep meat hot, if it be done before your company is ready, is to set the dish over a
pan of boiling water; cover the dish with a deep cover, so as not touch the meat, and throw a cloth
over all. Thus you may keep your meat hot a long
time, and it is better than over roasting and spoiling
the meat. The steam of the water keeps the meat
hot, and does not draw the gravy out, or draw it up;
whereas, if you set a dish of meat any time over a
chassing dish of coals, it will dry up all the gravy,
and spoil the meat.

To dress Greens, Roots, &c.

ALWAYS be very careful that your greens be nicely picked and washed. You should lay them in a clean pan, for fear of sand or dust which is apt to hang round wooden vessels. Boil all your greens in a copper or sauce pan by themselves, with a great quantity of water. Boil no meat with them, for that discolours them. Use no iron pans, &c. for they are not proper, but let them be copper, brass or silver.

To dress Spinach.

PICK it very clean, and wash it in five or fix waters; put it in a sauce-pan that will just hold it, throw a little salt over it, and cover the pan close. Do not put any water in, but shake the pan often. You must put your sauce-pan on a clear quick fire. As soon as you find the greens are shrunk and salten on the bottom, and that the liquor which comes out of them boils up, they are enough. Throw them into a clean

fieve to drain, and squeeze it well between two plates, and cut it in any form you like. Lay it in a plate, or small dish, and never put any butter on it, but put it in a cup.

To drefs Cabbages, &c.

CABBAGE, and all forts of young sprouts, must be boiled in a great deal of water. When all the stalks are tender, or fall to the bottom, they are enough; then take them off, before they lose their colour. Always throw salt in your water before you put your greens in. Young sprouts you send to table just as they are, but cabbage is best chopped and put into a sauce pan with a good piece of butter, stirring it for about five or six minutes, till the butter is all melted, and then send it to table.

To dies Carrots.

LET them be scraped very clean, and when they are enough, rub them in a clean cloth, then slice them into a plate, and pour some melted butter over them. If they are young spring carrots, half an hour will boil them; if large, an hour; but old Sandwich earrots will take two hours.

To drefs Turnips.

THEY eatheft boiled in the pot, and when enough take them out and put them in a pan, and mailt them with butter, a little cream, and a little falt, and fend them to table. But you may do them thus: pare your turnips, and cut them into dice, as big as the top of one's finger: put them into a clean fauce-pan, and just cover them with water. When enough, throw them into a fieve to drain, and put them into a fauce-pan with a good piece of butter and a little cream; stir them over the fire for five or fix minutes, and fend them to table.

To drefs Parfnips.

THEY should be boiled in a great deal of water, and when you find they are soft (which you will know by running a fork into them,) take them up, and carefully scrape all the dirt off them, and then with a

knife fcrape them all fine, throwing away all the flicky parts, and fend them up plain in a dish with melted butter.

To drefs Broccolis

STRIP all the little branches off till you come to the top one, then with a knife peel off all the hard outfide skin, which is on the stalks and little branches, and throw them into water. Have a stew-pan of water with some water in it: when it boils put in the broccoli, and when the stalks are tender it is enough, then send it to table with a piece of toasted bread soaked in the water the broccoli is boiled in under it, the same way as a sparagus, with butter in a cup. The French eat oil and vinegar with it.

To dies Potatoes.

YOU must boil them in as little water as you can, without burning the sauce pan. Cover the sauce pan close, and when the skin begins to crack they are enough. Drain the water out, and let them stand covered for a minute or two; then peel them, lay them in your plate, and pour some melted butter over them. The best way to do them is, when they are peeled to lay them on a gridiron till they are of a fine brown, and send them to table. Another way is to put them into a sauce-pan with some good beef dripping, cover them close, and shake the sauce-pan often for sear of burning to the bottom. When they are of a fine brown, and crisp, take them up in a plate, then put them into another for sear of the fat, and put butter in a cup.

To drefs Cauliflowers.

TAKE your flowers, cut off all the green part, and then cut the flowers into four, and lay them into water for an lour: then have fome milk and water boiling, put in the cauliflowers, and be fure to skim the sauce pan well. When the stakes are tender, take them carefully up, and put them into a cullender to drain: then put a spoonful of water into a clean stewpan with a little dust of slour, about a quarter of a pound of butter, and shake it round till it is all finely

melted, with a little pepper and falt; then take half the cauliflower and cut it as you would for pickling, lay it into the stew-pan, turn it, and shake the pan round. Ten minutes will do it. Lay the stewed in the middle of your plate, and the boiled round it. Pour the butter you did it in over it, and send it to table.

Another way.

CUT the cauliflower stalks off, leave a little green on, and boil them in spring water and salt: about sifteen minutes will do them. Take them out and drain them; send them whole in a dish, with some melted butter in a cup.

To drefs French Beans.

FIRST string them, and cut them in two, and afterwards acros; but if you would do them nice, cut the bean into four, and then across, which is eight pieces. Lay them into water and falt, and when your pan boils put in some salt and the beans, when they are tender they are enough; they will be soon done. Take care they do not lose their sine green. Lay them in a plate and have butter in a cup.

To drefs Artichokes.

WRING off the stalks, and put them into cold water, and wash them well, then put them in, when the water boils, with the tops downwards, that all the dust and fand may boil out. An hour and half will do them.

To dress Asparagus.

SCRAPE all the stalks very carefully till they look white, then cut all the stalks even alike, throw them into water, and have ready a stew-pau boiling. Put in some salt, and tie the asparagus in little bundles. Let the water keep boiling, and when they are a little tender take them up. If you boil them too much you lose both colour and taste. Cut the round of a small loaf, about half an inch thick, toast it brown on both sides, dip it in the asparagus liquor, and lay it in your dish: pour a little butter over the toast, then lay your asparagus on the toast all round the dish, with the

white tops outward. Do not pour butter over the afparagus, for that makes them greafy to the fingers, but have your butter in a bason, and send it to table.

Directions concerning Garden Things.

MOST people spoil garden things by over-boiling them. All things that are green should have a little crispness, for if they are over-boiled, they neither have any sweetness or beauty.

To drefs Beans and Bacon.

WHEN you dress beans and bacon, boil the baconby itself, and the beans by themselves, for the baconwill spoil the colour of the beans. Always throw some salt into the water, and some parsley, nicely picked. When the beans are enough (which you will know by their being tender,) throw them into a cullender to drain. Take up the bacon and skin it; throw some raspings of bread over the top, and if you have an iron, make it red hot and hold over it, to brown the top of the bacon; if you have not one, hold it to the fire to brown; put the bacon in the middle of the dish, and the beans all round, close up to the bacon, and send, them to table, with parsley and butter in a bason.

To make Gravy for a Turkey or any fort of Forols.

TAKE a pound of the lean part of the beef, hack it with a knife, flour it well, have ready a flew-pan with a piece of fresh butter. When the butter is melted, put in the beef, fry it till it is brown, and then pour in a little boiling water; shake it round, and then fill up with a tea-kettle of boiling water. Stir it altogether, and put in two or three blades of mace, four or five cloves, some whole pepper, an onion, a bundle of sweet herbs, a little crust of bread baked brown, and a little piece of carrot. Cover it close, and let it stew till it is as good as you would have it. This will make a pint of rich gravy.

To make Veal, Mutton, or Beef Grasy.

TAKE a rasher or two of bacon or ham, lay it at the bottom of your stew-pan; put your meat, cut in thin slices over it, and cut some onions, turnips, car-

rots, and cellery, a little thyme, and put over the meat, with a little all-spice; put a little water at the bottom, then fet it on the fire, which must be a gentle one, and draw it till it is brown at the bottom (which you may know by the pan's hiffing,) then pour boiling water over it, and flew it gently for one hour and a half: if a small quantity, less time will do it. fon it with falt.

Brown colouring for Made-diffies.

TAKE four ounces of fugar, beat fine; put it into an iron-frying-pan, or earthen pipkin; fet it over a clear fire, and when the fugar is melted it will be frothy; put it higher from the fire till it is a fine brown; keep it stirring all the time, fill the pan up with red wine, take care it don't boil over, add a little falt and iemon; put a little cloves and mace, a shallot or two, boil it gently for ten minutes; pour it in a bason till it is cold, then bottle it for use.

To make Gravy.

IF you live in the country where you cannot have gravy meat, when your meat comes from the butcher's, take a piece of beef, a piece of veal, and a piece of mutton: cut them into as small pieces as you can, and take a large deep fauce-pan with a cover, lay your beef at bottom, then your mutton, then a very little piece of bacon, a flice or two of carrot, some mace, cloves, whole pepper black and white, a large onion cut in flices, a bundle of fweet herbs, and then lay in your veal. Cover it close over a flow fire for fix or feven minutes, shaking the sauce-pan now and then; then shake fome flour in, and have ready fome boiling water; pour it in till you cover the meat and something more. Cover it close, and let it stew till it is quite rich and good; then feason it to your taste with falt, and ftrain it off. This will do for most things.

To bake a Leg of Beef.

DO it just in the same manner, as before directed, in the making gravy for soups, &c. and when it is baked, firain it through a coarfe fieve. Pick out all the finews and fat, put them into a fauce-pan with a

few spoonfuls of the gravy, a little red wine, a little piece of butter rolled in flour, and some mustard; shake your sauce-pan often, and when the sauce is hot and thick, dish it up, and send it to table. It is a pretty dish.

To bake an Ox's Head.

DO it just in the same manner as the leg of beef is directed to be done in making the gravy for soups, &c. and it does full as well for the same uses. If it should be too strong for any thing you want it for, it is only putting some hot water to it. Cold water will spoil it.

To boil Pickled Pork.

BE sure you put it in when the water boils. If a middling piece, an hour will boil it; if a very large piece, an hour and a half, or two hours. If you boil pickled pork too long, it will go to a jelly. You will know when it is done by trying it with a fork.

CHAP. II.

MADE DISHES.

To drefs Scotch Collops.

about as big as a crown piece, but very thin; shake a little flour over it, then put a little butter in a frying pan, and melt it; put in your collops and fry them quick till they are brown, then lay them in a dish: have ready a good ragoo made thus: take a little butter in your stew pan, and melt it, then add a large spoonful of flour, stir it about till it is smooth, then put in a pint of good brown gravy; season it with pepper and salt, pour in a small glass of whitewine, some veal sweet breads, sorce-meat balls, trusses, and morels, ox-palates, and mushrooms; stew them gently for half an hour, add the juice of half a

cmon to it; put it over the collops, and garnish with rashers of bacon. Some like the Scotch collops made thus: put the collops into the ragoo, and stew them for five minutes.

To drefs White Collops.

CUT the veal the fame as the Scotch coilops; throw them into a stew-pan; put some boiling water over them, and stir them about, then strain them off; take a pint of good veal broth, and thicken it; add a bundle of sweetherbs, with some mace; put sweethread, force-meat balls, and fresh mushrooms; if no fresh to be had, use pickled ones washed in warm water; stew them about sisteen minutes; add the yolk of two eggs, and a pint of cream; beat them well together with some nutmeg grated, and keep stirring till it boils up; add the juice of a quarter of a lemon, then put it in your dish. Garnish with lemon.

To dress a Fillet of Veal with Collops.

FOR an alteration, take a small fillet of veal, cut what collops you want, then take the udder and fill it with force-meat, roll it round, tie it with a pack-thread across, and roast it; lay your collops in the dish, and lay your adder in the middle. Garnish your dishes with lemon.

To make Force-Meat Ealls.

NOW you are to observe, that force-meat balls are a great addition to all made-dishes, made thus: take half a pound of veal, and half a pound of suct, cut fine, and beat in a marble mortaror wooden bowl; have a few sweet herbs and parsley shred fine, a little mace dried and beat fine, a small nutneg grated, or half a large one, a little lemon-peel cut very fine, a little pepper and salt, and the volks of two eggs; mix all these well together, then roll them in little round balls, and some in little long balls; roll them in flour, and fry them brown. If they are for any thing of white sauce, put a little water in a sauce-pan, and when the water boils put them in, and let them boil for a few minutes, but never fry them for white sauce.

Truffles and Morels good in Sauce and Soups.

TAKE half an ounce of truffles and morels, let them be well washed in warm water to get the sand and dirt out, then simmer them in two or three spoonfuls of water for a few minutes, then put them with the liquor into the sauce. They thicken both sauce and soup, and give it a fine slavour.

To stew Ox Palates.

putting them into cold water, and let them frew very foftly over a flow fire till they are tender, then take off the two skins, cut them in pieces, and put them either into your made-dish or soup; and cock's-combs and artichoke-bottoms, cut small, and put into the made-dish. Garnish your dishes with lemon, sweet-breads stewed, or white dishes, and fried for brown ones, and cut in little pieces.

To ragoo a Leg of Mutton.

TAKE all the skin and fat off, cut it very thin the right way of the grain, then butter your stew-pan, and shake some flour into it; slice half a lemon and half an onion, cut them very small, a little bundle of sweet herbs, and a blade of mace. Put all together with your meat into the pan, stir it a minute or two, and then put in six spoonfuls of gravy, and have ready an anchovy minced small; mix it with some butter and slour, shir it altogether, for six minutes, and then dish it up

To make a brown Fricafey.

Kin the rabbits, but not the chickens, then cut them into finall pieces, and rub them over with yolks of eggs. Have ready fome grated bread, a little beaten mace, and a little grated nutneg mixed together, and then roll them in it: put a little butter into a flewpan, and when it is melted put in your neat. Fry it of a fine brown, and take care they do not flick to the bottom of the pan; then pour the butter from them, and pour in half a pint of brown gravy, a glass of white wine, a few mushrooms, or two fpoonfuls of the

pickle, a little falt (if wanted), and a piece of butter rolled in flour. When it is of a fine thickness dish it up, and fend it to table. You may add truffles and morels, and cock's-combs.

To make a White Fricasey.

TAKE two chickens, and cut them in small pieces; put them in warm water to draw out the blood, then put them into some good veal broth; if no veal broth, a little boiling water, and stew them gently with a bundle of sweet herbs, and a blade of mace, till they are tender; then take out the fweet herbs, add a little flour and butter boiled together, to thicken it a little, then add halfa pint of cream, and the yolk of an egg beat very fine; fome pickled mushrooms; the best way is to put some fresh mushrooms in at first : if no fresh, then pickled; keep stirring it till it boils up, then add the juice of half a lemon, stir it well to keep it from curdling, then put it in your dish. Garnish with lemon.

To fricasey Rabbits, Lamb, or Veal. Observe the directions given in the preceding article.

A second Way to make a White Fricasey.

YOU must take two or three rabbits, or chickens, kin them, and lay them in warm water, and dry them with a clean cloth, put them into a stew-pan, with a blade or two of mace, a little black and white pepper, an onion, a little bundle of sweet herbs, and do but just cover them with water: stew them till they are tender, then with a fork take them out, strain the liquor, and put them into the pan again with half a pint of the liquor, and half a pint of cream, the yolks of two eggs beat well, half a nutineg grated, a glass of white wine, a little piece of butter rolled in flour, and a gill of mushrooms, keep stirring all together, all the while one way, till it is smooth and of a fine thickness, and then dish it up. Add what you please.

A third Way of making a White Fricafey.

TAKE three chickens, skin them, cut them into small pieces, that is every joint a funder; lay them in warm water for a quarter of an hour, take them out and dry them with a cloth, then put them into a flew-pan with milk and water, and boil them tender; take a pint of good cream, a quarter of a pound of butter, and flir it till it is thick, then let it fland till it is cool, and put to it a little beaten mace, half a nutmeg grated, a little falt, and a few mushrooms; stir all together, then take the chickens out of the stew-pan, throw away what they are boiled in, clean the pan, and put in the chickens and sauce together: keep the pan shaking round till they are quite hot, and dish them up. Garnish with lemon.

To fricasey Rabbits, Lamb, Sweethreads, or Tripe. Do them the same way.

Another way to fricasey Tripe.

TAKE a piece of double tripe, and cut it in pieces of about two inches; put them in a fance-pan of water, with an onion and a bundle of fweet herbs; boil it till it is quite tender, then have ready a bishemel made thus; take some lean ham, cut it in thin pieces and put it in a stew-pan, and some veal, having first cut off all the fat, put it over the ham; cut an onion in flices, fome carrot and turnip, a little thome, cloves and mace, and fome freth muthroom's chopped; put a little milk at the bottom, and draw it gently over the fire; be careful it does not feoreh; then put in a quart of milk, and half a pint of cream, flew it gently for an hour, thicken it with a little flour and milk, featon it with falt, and a very little Kian-pepper bruifed fine, then ftrain it off through a cammy, put your tripe into it, tols it up, and add fome force-meat balls, mushrooms, and oysters, blanched; then put it into your dish, and garnish with fried oyfters, or fweet breads, or lemons.

To ragoo Hogs Feet and Ears.

TAKE your ears out of the pickle they are foused in, or boil them till they are tender, then out them into little long thin bits, about two inches long, and about as thick as a quill; put them into a frew-pan with half a pint of good gravy, or as much as will

cover them, a glass of white wine, a good deal of mustard, a good piece of butter rolled in flour, and a little pepper and falt; stir all together till it is of a fine thickness, and then dish it up. The hogs feet must not be stewed but boiled tender, then slit them in two, and put the yolk of an egg over and crumbs of bread, and boil or fry them; put the ragoo of ears in the middle and the feet round it.

Note, they make a pretty dish fried with butter and mustard, and a little good gravy, if you like it. Then only cut the feet and ears in two. You may

add half an onion, cut finall.

To fry Tripe.

CUT your tripe in long pieces of about three inches wide, and all the breadth of the double; put it in some small beer batter, or yolks of eggs; have a large pan of good fat, and fry it brown, then take it out and put it to drain; dish it up with plain butter in a cup.

Tripe à la K'Ikenny.

THIS is a savourite Irish dish, and is done thus: take a piece of double tripe out in square pieces, have twelve large onions peeled and washed clean, cut them in two, and put them on to boil in clean water till they are tender; then put in your tripe, and boil it ten minutes; pour off almost all the liquor, shake a little thour in it, and put some butter in, and a little salt and mustard; shake it all over the fire till the butter is melted; then put it in your dish, and send it to table as hot as possible. Garnish with barberries or lenson.

Africafey of Pigcons.

TAKE eight pigeons new killed, cut them in fmall pieces, and put them in a flew pan with a pint of white wine and a pint of water. Season your pigeons with falt and pepper, a b'ade or two of mace, an onion, a bundle of sweet herbs, a good piece of butter just rolled in a very little flour; cover it close, and let them flew till there is just enough for fauce, and then take out the onion and fweet herbs, beat up the yolks of

C 2

toree eggs, grate half a nutmeg in, and with your fpoon push the meat all to one side of the pan and the gravy to the other side, and stir in the eggs: keep them stirring for fear of turning to curds, and when the sauce is sine and thick shake all together, and then put the meat into the dish, pour the sauce over it, and have ready some slices of bacon toasted, and sried oysters; throw the oysters all over, and lay the bacon round. Garnish with lemon.

A Fricasey of Lamb-stones and Sweet-breads.

HAVE ready some lambstones blanched, parboiled and sliced, and slour two or three sweet breads; if very thick, cut them in two; the yolks of six hard eggs whole, a sew pistachio-nut kernels, and a sew large oysters: fry these all of a sine brown, then pour out all the butter, and add a pint of drawn gravy, the lamb stones, some asparagus-tops about an inch long, some grated nutmeg, a little pepper and salt, two shalots shred small, and a glass of white wine. Stew all these together for ten minutes, then add the yolks of three eggs beat very sine, with a little cream, and a little beaten mace; stir all together till it is of a sine thickness, and dish it up. Garnish with lemon.

To hash a Calf's Head.

BOIL the head almost enough, then take the best half, and with a fliarp knife take it nicely from the bone, with the two eves. Lay it in a little deep dish before a good fire, and take great care no aftes fall into it, and then back it with a knife, crofs and crofs: grate some nutneg all over, the yolks of two eggs, a very little pepper and falt, a few fweet herbs, fome crumbs of bread, and a little lemon-peel chopped very fine, paste it with a little butter, then baste it again; keep the dish turning that it may be all brown alike: cut the other half and tongue into little thin bits, and fet on a pint of drawn gravy in a fauce pan, a little bundle of tweet herbs, an onion, a little pepper and falt, a glass of white wine, and two shalots; boil all these together a few minutes, then strain it through a fieve, and putitinto a clean stew-pan with the hash. Flour the meat before you put it in, and put in a few

mushrooms, a spoonful of the pickle, two spoonfuls of gatchup, and a few truffles and morels; stir all these together for a few minutes, then beat up half the brains, and stir into the stew pan, and a little piece of butter rolled in flour. Take the other half of the brains and beat them up with a little lemon peel cut fine, a little nutmeg grated, a little beaten mace, a little thyme shred small, a little parsley, the yolk of an egg, and have fome good dripping boiling in a flewpan; then fry the brains in little cakes, about as bigas a crown piece. Fry abont twenty oysters dipped in the yolk of an egg, toast fome slices of bacon, fry a few force-meat balls, and have ready a hot dish; if pewter, over a few clear coals; if china over a pan of hot water. Pour in your hash, then lay in your toasted head, throw the force meat balls over the hash, and garnish the dish with fried oysters, the fried brains and lemon; throw the rest over the hash, lay the bacon. round the dish, and fend it to table.

To hash a Calf's Head white.

TAKE a pint of white gravy, a large wine glass of white-wine, a little beaten mace, a little nutmeg, and a little falt; throw into your hash a few mushrooms, a few trussless and morels first parboiled; a few artichoke bottoms, and asparagus tops, if you have them, a good piece of butter rolled in flour, the yolks of two eggs, half a pint of cream, and one spoonful of mushroom catchup; slir it all together very carefully till it is of a fine thickness; then pour it into your dish, and lay the other half of the head, as before mentioned, in the middle, and garnish as before directed, with fried oysters, brains, lemon, and force-meat balls fried.

To bake a Calf's Head.

TAKE the head, pick it and wash it very clean; take an earthen dish large enough to lay the head on, rub a little piece of butter all over the dish, then lay some iron skewers across the top of the dish, and lay the head on them; skewer up the meat in the middle that it do not lie on the dish, then grate some nutmeg all over it, a few sweet herbs shred small, some crumbs

of bread, a lemon-peel cut fine, and then flour it all over: stick pieces of butter in the eves and all over the head, and flour it again. Let it be well baked and of a fine brown; you may throw a little pepper and falt over it, and put into the dish a piece of beef cut imall, a bundle of fweet herbs, an onion, fome whole pepper, a blade of mace, two cloves, a pint of water, and boil the brains with some fage. When the head is enough, lay it on a dish, and set it to the fire to keep warm, then stir all together in a dish, and boil it in a fauce pan; strain it off, put it into the faucepan again, add a piece of butter rolled in flour, and the fage in the brains chopped fine, a spoonful of catchup, and two spoonfuls of red wine; boil them together, take the brains, beat them well, and mix them with the fauce: pour it into the dist, and fend it to table. You must bake the tongue with the head. It will lie the handsomer in the dish.

To bake 'a Sheep's Head.

Do it the fame way and it eats very well.

To drefs a Lamb's Head.

BOIL the head and pluck tender, but do not let the liver be too much done. Take the head up, hack it crofs and crofs with a knife, grate some nutmeg over it, and lay it in a dish, before a good fire; then grate fome crumbs of bread, fome fweet herbs rubbed, a little lemon peel chopped fine, a very little pepper and falt, and baste it with a little butter: then throw a little flour over it and just as it is done do the same, baste it and drudge it. Take half the liver, the lights, the heart and tongue, chop them very small, with fix or eight spoonfuls of gravy or water; first shake some flour over the meat, and stir it together, then put in the gravy or water, a good piece of butter rolled in a little flour, a little pepper and falt, and what runs from the head in the dish; simmer all together a few minutes, and add half a spoonful of vinegar, pour it into your dish, lay the head in the middle of the mincemeat, have ready the other half of the liver cut thin, with fome flices of bacon broiled, and lay round the head. Garnifle the dish with lemon, and send it to table.

To ragoo a Neck of Veal ..

CUT a neck of yeal into fleaks, flatten them with a rolling pin, feafon them with falt, pepper, cloves, and mace, lard them with bacon, lemon peel, and thyme, dip them in the yolks of eggs, make a fliest of strong cap-paper up at the four corners in the form of a dripping-pan; pin up the corners, butter the paper and also the gridiron; and set it over a fire of charcoal; put in your meat, let it do leifurely, keep it basting and turning to keep in the gravy; and when it is enough have ready half a pint of firong gravy, feafon it high, put muslirooms and pickles, forcemeat balls dipped in the volks of eggs, oyfters flewed and fried, to lay round and a the top of your dith, and then ferve it up. If for a blown ragoo, put in red wine; if for a white one, put in white wine, with the yolks of eggs beat up with two or three spoonsu's of cream.

To raggo a Breast of Feal..

TAKE your breast of veal, put it into a large stewpan, put in a bundle of fweet herbs, an onion, some black and white pepper, a blade or two of mace, two or three cloves, a very little piece of lemon peel, and just cover it with water; when it is tender take up, bone it, put in the bones, boil it up till the gravy is very good, then strain it off, and if you have a little rich beef gravy, add a quarter of a pint, put in half an ounce of truffles and morels, a spoonful or two of catchup, two or three spoonfuls of white wine, and let thein al, boil together: in the mean time Aour the veal, and fry it in butter till it is of a fine brown, then drain out all the butter, and pour the gravy you are boiling to the yeal, with a few mushrooms: boil all together till the fauce is rich and thick, and cut the fweetbread into four. A few force-meat balls are proper in it. Lay the yeal in the dish, and pour the fauce all over it. Garnish with lemons.

Or thus: half roast a breast of veal, then cut it in fquare pieces; put it into a stew pan, with half a pint of gravy, a pint of water, a bundle of sweet herbs, an

onion stuck with cloves, a little mace, and stew it till it is tender; then take it out, and pull out all the bones, strain the gravy through a sieve, then put it into the stew-pan again, with a spoonful of mustard, some trusses and morels, a sweet-bread cut in pieces, one artichoke bottom, about twenty-force meat balls, some butter rolled in flour, enough to thicken it; boil it up till it is of a proper thickness; season it with pepper and salt, then put in your yeal, stew it for sive minutes, add the juice of half a lemon, then put your meat into the dish, the ragoo all over it. Garnish with lemon and beet root.

Another way to ragoo a Breast of Veal.

YOU may bone it nicely, flour it, and fry it of a fine brown, then pour the fat out of the pan, and the ingredients as above, with the bones; when enough take it out, and strain the liquor, then put in your meat again, with the ingredients as before directed.

A Breast of Veal in Hodge-podge.

TAKE a breast of yeal, cut the brisket into little pieces, and every bone afunder, then flour it, and put half a pound of good butter into a flew-pan; when it is hot, throw in the yea!, fry it all over of a fine light brown, and then have ready a tea-kettle of water boiling, pour it in the stew-pan, fill it up and stir it round, throw in a pint of green peas, a fine lettuce whole, clean washed, two or three blades of mace, a little whole pepper tied in a muslin rag, a little bundle of fweet herbs, a small onion stuck with a few cloves, and a little falt. Cover it close, and let it stew an hour, or till it is boiled to your palate, if you would have four made of it; if you would only have fauce to eat with the yeal, you must stew it till there is just as much as you would have for fauce, and feafon it with falt to your palate; take out the onion, sweet herbs. and spice, and pour it altogether into your dish. is a fine dish. If you have no peas, pare three or four cucumbers, fcoop out the pulp, and cut it into little pieces, and take four or five heads of cellery, clean washed, and cut the white part small; when you have

no lettuces, take the little hearts of favoys, or the little young sprouts that grow on the old cabbage-stalks, about as big as the top of your thumb.

Note, if you would make a very fine dish of it, fill the infide of your lettuce with force-meat, and tie the top close with a thread; stew it till there is but just enough for fauce; fet the lettuce in the middle, and the yealround, and pour the fauce all over it. Garnish your dish with rasped bread, made into figures with your fingers. This is the cheapest way of dreffing a breast of veal to be good, and serve a number of people.

To collar a Breast of Vial.

TAKE a very sharp knife, and nicely take out all the bones, but take great care you do not cut the . meat through; pick all the fat and meat off the bones, then grate some nutineg all over the inside of the veal, a very little beaten mace, a little pepper and falt, a few fweet herbs shred small; some parsley, a little lemon-peel shred small, a few crumbs of bread, and the bits of fat picked off the bones; roll it up tight, stick one skewer to hold it together, but do it clever, that it stands upright in the dish; tie a pack-thread across it to hold it together, spit it, then roll the caul all round it, and roast it. An hour and a quarter will do it. When it has been about an hour at the fire, take off the caul, drudge it with flour, baste it well with fresh butter, and let it be of a fine brown. For fauce take two-penny worth of gravy beef, cut it and hack it well, then flour it, fry it a little brown, then pour into your stew-pan fome boiling water, stir it well together, then fill your pan two parts full of water; put in an onion, a bundle of fweet herbs, a little crust of bread toasted, two or three blades of mace, four cloves, some whole pepper, and the bones of the veal. Cover it close, and let it stew till it is quite rich and thick; then strain it, boil it up with some trusses and morels, a few mushrooms, a spoonful of catchup, two or three bottoms of artichokes, if you have them; add a little falt, just enough to feafon the gravy, take the

pack-thread off the veal, and fet it upright in the dist; cut the fweet-bread into four, and broil it of a fine brown, with a few force-meat balls fried; lay these round the dish, and pour in the sauce. Garnish the dish with lemon, and fend it to table.

To collar a breaft of Mutton.

DO it the same way, and it eats very well; but you must take off the skin.

Another good Way to drefs a Breast of Mutton.

COLLAR as before; roast it, and baste it with half a pint of red wine, when that is all soaked in, baste it well with butter, have a little good gravy, set the mutton upright in the dish, pour in the gravy, have sweet sauce as for venison, and send to table. Do not garnish the dish, but be sure to take the skin off the mutton.

The infide of a firloin of beef is very good done this way. If you do not like the wine, a quart of milk, and a quarter of a pound of butter, put into the dripping pan, does full as well to baste it.

To force a Leg of Lan.b.

WITH a sharp knife carefully take out all the meat, and leave the skin whole and the fat on it, make the lean you cut out into force-meat thus: to two pounds of meat add two pounds of beef-fuet cut fine, and beat in a marble mortar tilllit is very fine, and take awayall the skin of the meat and fuet, then mix it with four ipoonfuls of grated bread, eight or ten cloves, five or fix large blades of mace dried and beat fine, half a large nutning grated, a little pepper and falt, a little lemon-peel cut fine, a very little thyme, some parfley, and four eggs; mix all together, put it into the fkin : gain ,uft as it was, in the fame shape, few it up, roast it, bafte it with butter, cut the loin into fteaks and fry it nicely, lay the leg in the diffi and the loin round it with flewed cauliflower (as in page 18) all round upon the loin; pour a pint of good grave into the dish, and fend it to table. If you do not like the cauliflywer, it may be omitted

To boil a Leg of Lamb.

LET the leg be boiled very white. An hour will do it. Cut the loin into steaks, dip them into a sew crumbs of bread and egg, fry them nice and brown, boil a good deal of spinach, and lay in the dish; put the leg in the middle, lay the loin round it, cut an orange in sour and garnish the dish, and have butter in a cup. Some love the spinach boiled, then drained, put into a sauce pan with a good piece of butter, and stewed.

To force a large Ford.

CUT the skin down the back, and carefully slit it up so as to take out all the mear, mix it with one pound of beef-suet, ent it small, and beat them together in a marble more; take a pint of large oysters cut small, two anchovies cut small, one shalot cut sine, a few sweet herbs, a little pepper and nutmeg grated, and the yolks of four eggs; mix all together and lay this on the bones, draw over the skin, and sew up the back, put the sowl into a bladder, boil it an hour and a quarter, stew some oysters in good gravy, thickened with a piece of butter rolled in slour; take the sowl out of the bladder, lay it in your dish, and pour the sance over it. Garnish with lemon.

It eats much better roafted with the fame fauce.

To roast a Turkey the genteel way.

FIRST cut it down the back, and with a sharp penknise bone it, then make your force-meat thus: take a large fowl, or a pound of yeal, as much grated bread, half a pound of suet cut and beat very sine, a little beaten mace, two cloves, half a nutting grated, about a large tea spoonful of lemon peel, and the yolks of two eggs; mix all together, with a little pepper and salt, sill up the places where the bones came out, and sill the body, that it may look just as it did before, sew up the back, and roast it. You may have oyster-sauce, cellery sauce, or just as you please; put good gravy in the dish, and garnish with lemon, is as good as any thing. Be sure to leave the pinions on.

To stew a Turkey or Fowl.

FIRST let your pot be very clean, lay four clean skewers at the bottom, lay your turkey or fowl upon them, put in a quart of gravy, take a bunch of cellery, cut it fmall, and wash it very clean, put it into your pot, with two or three blades of mace, let it flew foftly till there is just enough for sauce, then add a good piece of butter rolled in flour, two spoonfuls of red wine, two of catchup, and just as much pepper and falt as will feafon it: lay your fowl or turkey in the dish, pour the sauce over it, and fend it to table. If the fowl or turkey is enough before the fauce, take it up, and keep it up till the fauce is boiled enough, then put it in, let it boil a minute or two and dish it up.

To flew a Knuckle of Veal.

BE fure let the pot or fauce-pan be very clean, lay at the bottom four clean wooden skewers, wash and clean the knuckle very well, then lay it in the pot with two or three blades of mace, a little whole pepper, a little piece of thyme, a finall onion, a crust of bread, and two quarts of water. Cover it down close, make it boil, then only let it fimmer for two hours, and when it is enough take it up, lay it in a dish, and ftrain the broth over it.

Another way to stew a Knuckle of Veal.

CLEAN it as before directed, and boil it till there is just enough for sauce, add one spoonful of catchup, one of red wine, and one of walnut pickle, fome truffles and morels, or fome dried mushrooms cut finall; boil all together, take up the knuckle, lay it in a dish, pour the sauce over it and send it to table.

Note, it eats very well done as the turkey, before

directed.

To ragoo a Piece of Beef.

TAKE a large piece of the flank, which has fat at the top, cut square, or any piece that is all meat, and has fat at the top, but no bones. The rump does well. Cut all nicely off the bone (which makes fine foup); then take a large flew-pan, and with a good piece of butter fey it a little brown all over, flouring your

meat well before you put it into the pan, then pour in as much gravy as will cover it, made thus: take about a pound of coarse beef, a little piece of veal cut fmall, a bundle of sweet herbs, an onion, some whole black pepper and white pepper, two or three large blades of mace, four or five cloves, a piece of carrot, a little piece of bacon steeped in vinegar a little while, a crust of bread toasted brown; put to this a quart of white wine, and let it boil till half is wasted. While this is making, pour a quart of boiling water into the stew-pan, cover it close, and let it be stewing softly; when the gravy is done, strain it, pour it into the pan where the beef is, take an ounce of truffles and morels cut finall, fome fresh or dried mushrooms cut fmall, two spoonfuls of catchup, and cover it close. Let all this flew till the fauce is rich and thick; then have ready some artichoke buttoms cut into four, and a few pickled mushrooms, give them a boil or two, and when your meat is tender, and your fauce quite rich, lay the meat into a dish and pour the sauce over it.-You may add a fweetbread cut into fix pieces, a palate stewed tender cut into little pieces, fome cock's-combs, and a few force meat balls. Thefe are a great addition, but it will be good without.

Note, for variety, when the beef is ready, and the gravy put to it, add a large bunch of celery cut small and washed clean, two spoonfuls of catchup, and a glass of red wine. Omit all the other ingredients.—When the meat and celery are tender, and the sauce rich and good, serve it up. It is also very good this way: take six large cucumbers, scoop out the seeds, pare them, cut them in slices, and do them just as

you do the celery.

Beef Tremblonque.

TAKE the fat end of a brisket of beef, and tic it up close with pack-thread; put it into a pot of water and boil it six hours very gently; season the water with a little falt, a handful of all-spice, two onions, two turnips, and a carrot: in the mean while put a piece of butter in a stew-pan and melt it, then put in two spoonfuls of flour, and stir it till it is smooth; put in

a quart of gravy, a spoonful of catchup, the same of browning, a gill of white wine, carrots and turnips, and cut the same as for harrico of mutton; stew them gently till the roots are tender, season with pepper and falt, skim all the fat clean off, put the beef in the distr, and pour the sauce all over. Garnish with pickles of any fort; or make a sauce thus; chop a handful of parsley, one onion, sour pickled encumbers, one walnut, and a gill of capers; put them into a pint of good gravy, and thicken it with butter rolled in flour and season it with pepper and salt; boil it up for ten minutes, and then put over the beef; or you may put the beef in a dish, with greens and carrots round it.

To force the Inside of a Sirloin of Beef.

TAKE a sharp knife and carefully lift up the sat of the inside, take out all the meat close to the bone, chop it small, take a pound of suet and chop sine, about as many crumbs of bread, a little thyme and lemon-peel, a little pepper and salt, half a nutmeg grated, and two shalots chopped sine, mix and beat all very sine in a marble mortar, with a glass of red wine, then put it into the same place, cover it with the skin and sat, skewerit down with sine skewers, and cover it with paper. Do not take the paper off till the meat is on the dish. Take a quarter of a pint of red wine, two shalots shred small, boil them and pour into the dish, with the gravy which comes out of the meat. Spit your meat before you take out the inside.

Another way to force a Sirloin.

WHEN it is quite roufled, take it up and lay it in the dish with the inside uppermost; with a sharp knile lift up the skin, hack and cut the inside very sine, shake a little pepper and falt over it, with two shalots, cover it with the skin, and fend it to table. You may add red wine or vinegar just as you like.

Sirlsin of Beef en Egigram.

ROAST a firloin of beef, take it off the spit, then raise the skin carefully off, and cut the lean part of the beef out, but observe not to cut near the ends or siles; hash the meat in the following manner; cut it

into pieces about as big as a crown piece, put half a pint of gravy into a tofs-pan, an onion chopped fine, two spoonfuls of catchup, some pepper and salt, six small pickled cucumbers cut in thin slices, and the gravy that comes from the beef, a little butter rolled in flour, put the meat in, and tofs it up for five minutes, put it on the sirloin, and then put the skin over, and send it to table. Garnish with horse raddish.

You may do the infide instead of the outside.

To force the infide of a Rump of Beef.

YOU may do it just in the same manner, only list up the outside skin, take the middle of the meat, and do as before directed; put it into the same place, and with fine skewers put it down close.

A rolled Rump of Bref.

CUT the meat all off the bone whole, flit the inside down from top to bottom, but not through the Ikin, spread it open; take the flesh of two fowls and beef-fuet, an equal quantity, and as much cold boiled ham, if you have it, a little pepper, an anchovy, a nutmeg grated, a little thyme, a good deal of paifley, a few mushrooms, and chop them altogether, beat them in a mortar, with a half-pint bason full of crumbs of bread; mix all these together, with four yolks of eggs, lay it into the meat, cover it up and roll it round, flick one skewer in, and tie it with a pack-thread cross and cross to hold it together; take a pot or large saucepan that will just hold it, lay a layer of bacon and a layer of beef cut in thin flices, a piece of carrot, fome whole pepper, mace, fivect herbs, and a large onion; lay the rolled beef on it; just water enough to cover the top of the beef; cover it close, and let it siew very foll'y on a flow fire for eight or ten hours, but not too fish. When you find the beef tender, which you will know by running a skewer into the meat, then take it up, cover it up hot, boil the gravy till it is good, then strain it off, and add some mushrooms chopped, some truffles and morels cut small, two fpoonfuls of red or white wine, the yolks of two eggs, and a piece of butter rolled in flour; boil it together, fet the meat before the fire, baite it with butter, and

throw crumbs of bread all over it: when the fauce is enough, lay the meat into the dish, and pour the fauce over it. Take care the eggs do not curdle; or you may omit the eggs.

To boil a Rump of Beef the French Fashion.

TAKE a rump of beef, boil it half an hour, take it up, lay it into a large deep pewter dish or stew-pan, cut three or sour gashes in it all along the side, rub the gashes with pepper and salt, and pour into the dish a pint of red wine, as much hot water, two or three large onions cut small, the hearts of eight or ten lettuces, cut small, and a good piece of butter rolled in a little flour; lay the slessly part of the meat downwards, cover it close, let it stew two hours and a half over a charcoal sire, or a very slow coal sire. Observe that the butcher chops the bone so close that the meat may lie as stat as it can in the dish. When it is enough, take the beef, lay it in the dish, and pour the sauce over it.

Note, when you do it in a pewter dish, it is best done over a chaffing dish of hot coals, with a bit or

two of charcoal to keep it alive.

Beef Escarlot.

TAKE a brisket of beef, half a pound of coarse sugar, two ounces of bay-salt, one ounce of saltpetre, a pound of common salt; mix all together, and rub the beef; lay it in an earthen pan, and turn it every day. It may lie a fortnight in the pickle; then boil it, and serve it up either with savoys, cabbage, or greens, or peas-pudding.

Note, it eats much finer cold, cut into flices, and

fent to table.

Beef à la Daube.

TAKE a rump, and bone it, or a part of the legof-mutton piece, or a piece of the buttock; cut some fat bacon as long as the beef is thick, and about a quarter of an inch square; take eight cloves, sour blades of mace, a little all-spice, and half a nutmeg beat very fine; chop a good handful of parsley sine, some sweet herbs of all forts chopped sine, and some

pepper and falt; roll the bacon in thefe, and then take a large larding-pin, or small-bladed knife, and put the bacon through and through the beef with the larding-pin or knife; when that is done, pour it in a stew-pan, with brown gravy enough to cover it. Chopthree blades of garlic very fine, and put in some fresh mushrooms or champignons, two large onions, and a carrot; stew it gently for fix hours; then take the meat out, strain off the gravy, and skim all the fat off. Put your meat and gravy into the pan again; put a gill of white wine into the gravy, and if it wants feasoning, season with pepper and falt; stew them gently for half an hour; add some artichoke bottoms, truffles and morels, ovfters, and a spoonful of vinegar. Put the meat into a foup-dish, and the sauce over it; or you may put turnips out in round pieces, and carrots cut round, fome fmall onions, and thicken the fauce; then put the meat in, and stew it gently for half an hour with a gill of white wine. Some like savoys or cabbage stewed and put into the sauce.

To make Beef Alamode.

TAKE a small buttock, or leg of mutton piece of beef, or a clod, of a piece of buttock of beef, also two dozen of cloves, as much mace, and half an ounce of all-spice beat fine; chop a large handful of parsley, and all forts of sweet herbs fine; cut fat bacon as for beef à la daube, and put it into the spice, &c. and into the beef the same; put it into a pot, and cover it with water; chop four large onions very fine, and fix cloves of garlic, fix bay-leaves, and a bandful of champignons, or fresh mushrooms; put all into the pot with a pint of porter or ale, and half a pint of red-wine; put in some pepper and salt, some Cavenne pepper, a spoonful of vinegar, strew three handfuls of bread raspings, sisted fine, over all; cover the pot close and flew it for fix hours, or according to the fize of the piece; if a large piece eight hours, then take the beef out, and put it in a deep dish, and keep it hot over forme boiling water; strain the gravy through a sieve, and pick out the champignons or mushrooms; tkim all the fat off clean, put it into your pot again, and

give it a boil up; if not feafoned enough, feafon it to your liking; then put the gravy over your beef, and fend it to table hot: or you may cut it in flices if you like it best, or put it to get cold, and cut in flices with the gravy over it; for when the gravy is cold, it will be in a strong jelly.

Beef Alamode in Pieces.

YOU must take a buttock of beef, cut it into two-pound pieces, lard them with bacon, stythem brown, put them into a pot that will just hold them, put in two quarts of broth or gravy, a sew sweet herbs, an onion, some mace, cloves, nutmeg, pepper and salt; when that is done, cover it close, and stew it till it is tender, skim off all the sat, lay the meat in the dish, and strain the sauce over it. You may serve it up hot or cold.

Beef Olives.

, TAKE a rump of beef, cut it into steaks of half an inch thick, cut them as square as you can, and about three pairs as long, put fome yolk of an egg on the beef, put the bacon on it and the yolk of an eggeon the bacon, and fome good favoury force-meat on that; fome yolk of an egg on the force-meat, then roll them up and tie them round with a string in two places; put fome yolk of an egg on them and fome crumbs of bread, then fry them brown in a large pan of good beef-dripping; take them out and put them to drain: take some butter and put into a stew-pan, melt it, and put in a spoonful of flour, stir it well till it is smooth; then put a pint of good gravy in, and a gill of white wine, put in the olives and flew them for an hour; add fome mushrooms, truffles and morels, fone forcemeat balls and fweet breads cut in finall fquare pieces, fome ox-palates; feafon with pepper and falt, and squeeze the juice of half a lemon; tofs them up. Be careful to fkim all the fat off, then put them in your difh. Garnish with beet-root and lemon.

Feal Olives.

CUT them out of a leg of yeal, and do them the fame as beef olives, with the fame fruce and garnish.

Or thus: cut some slices of a leg of veal, about three inches long, and two broad, cut them thin, spread them on the table, and back them with the back of a knife; put some yolk of egg over them, and fome favoury force-ment on the egg as thick as the veal, then some yolk of egg over it; roll them up tight, and tie them with a firing; rub them all over . with yolk of egg, and firew bread crumbs over them; have ready a pan of boiling fat; fry them of a good colour, put them before the fire to drain. Have ready the following ragoo: put about two ounces of butter in your stew-pan, and melt it, put a spoonful of flour, and flir it about till it is small; put a pint of gravy, a glass of white wine, some pepper and falt, a little cloves and mace, a little ham or lean bacon out fine, two shalots cut fine, and half a lemon, slew them gently for ten minutes, strain it through a sieve, skim off the fat, then put it into your pan again, add a fweet-bread cut in pieces, artichoke-bottoms cut in pieces, fonie force meat balls, a few truffles and morels, and mullirooms, a spoonful of catchup, give them aboil up; put your olives in the dish, and pour the ragoo over them. Garnish with lemon,

Beef Collops.

TAKE fome rump steaks, or any tender piece, cut like Scotch collops, only larger, hack them a little with a knife, and flour them: put a little butter in a stew pan, and melt it, then put in your collops, and fry them quick for about two minutes; put in a pint of gravy, a little butter rolled in flour; season with pepper and salt; cut four pickled cucumbers in thin slices, half a walnut, and a few capers, a little onion shred sine; stew them sive minutes, then put them into a hot dish, and send them to table. You may put half a glass of white wine into it.

To stead Beef-Steaks.

TAKE rump steaks, pepper and falt them, lay them in a stew-pan, pour in half a pint of water, a blade or two of mace, two or three cloves, a little bundle of sweet herbs, an anchovy, a piece of butter rolled in flour, a glass of white wine, and an onion; cover them

then take out the steaks, flour them, fry them in fresh butter, and pour away all the fat, strain the sauce they were stewed in, and pour into the pan; toss it all up together till the sauce is quite hot and thick. If you add a quarter of a pint of oysters, it will make it better. Lay the steaks into the dish, and pour the sauce over them. Garnish with any pickle you like.

To fry Beef-steaks.

TAKE rump steaks, pepper and salt them, fry them in a little butter very quick and brown; take them out, and put them in a dish, pour the fat out of the frying-pan, and then take half a pint of hot gravy; if no gravy, half a pint of hot water, and put into the pan, and a little butter rolled in flour, a little pepper and salt, and two or three shalots chopped sine; boil them up in your pan for two minutes, then put it over the steaks, and send it to table.

A second way to fry Beef-steaks.

CUT the lean by itself, and beat them well with the back of a knife, fry them in just as much butter as will moisten the pan, pour out the gravy as it runs out of the meat, turn them often, do them over a gentle fire, then fry the fat by itself and lay upon the meat, and put to the gravy a glass of red wine, half an anchovy, a little nutmeg and beaten pepper, and a shalot cut small; give it two or three boils, season it with salt, pour it over the steaks, and send them to table.

A pretty Side-Dish of Beif.

ROAST a tender piece of beef, lay fat bacon all over it and roll it in paper, baste it, and when it is rousted cut about two pounds in thin slices, lay them in a stew-pan, and take six large cucumbers, pecl them, and chop them small, lay over them a little pepper and salt, and stew them in butter for about ten minutes, then drain out the butter, and slake some flour over them; toss them up, pour in half a pint of gravy, let them stew till they are thick, and dish them up.

To drefs a Fillet of Reef.

IT is the infide of a firloin. You must carefully cut

it all out from the bone, grate some nutmeg over it, a few crumbs of bread, a little pepper and salt, a little demon-peel, a little thyme, some parsley shred small, and roll it up tight; tie it with a packthread, roast it, put a quart of milk and a quarter of a pound of butter into the dripping-pan, and baste it; when it is enough take it up, untie it, leave a little skewer in it to hold it together, have a little good gravy in the dish, and some sweet sauce in a cup. You may baste it with red wine and butter, if you like it bettet; or it will do very well with butter only.

Beef-Steaks rolled.

TAKE three or four beef-steaks, flat them with a cleaver, and make force-meat thus: take a pound of veal beat fine in a mortar, the flesh of a large fowl cut fmall, half a pound of cold ham, and the kidney fat of a loin of veal chopped small, a sweet-bread cut in little pieces, an ounce of truffles and morels, first stewed, and then cut small, some parsley, the yolks of sour eggs, a nutmeg grated, a very little thyme, a little lemon-peel cut fine, a little pepper and falt, and half a pint of cream: mix all together, lay it on your steaks, roll them up firm, of a good fize, and put a little skewer into them, put them into the stew-pan, and fry them of a nice brown, and pour all the fat quite out, and put in a pint of good fried gravy (as in page 21,) put one spoonful of catchup, and two of red wine, a few mushrooms, and let them stew for half an hour. Take up the steaks, and cut them in two, lay the cut side uppermost, and pour the sauce on it. Garnish

Note, before you put the force-meat into the beef, you are to stir it all together over a flow fire for eight or ten minutes.

To Sterv a Rump of Beef.

HAVING boiled it till it is little more than halt enough, take it up, and peel off the skin: take salt, pepper, beaten mace, grated nutmeg, a handful of parsley, a little thyme, winter-savory, sweet marjoram, all chopped sine and mixed, and stuff them in great holes in the sat and lean, the rest spread over it, with

the yolks of two eggs; fave the gravy that runs out, put to it a pint of clare;, and put the meat in a deep pan, pour the liquor in, cover it close and let it bake two hours, then put it into the dish, strain the liquor through a sieve, and skim off the fat very clean, then pour it over the meat, and fend it to table.

an Another way to stew a Rump of Beef;

YOU must cut the meat off the bone, lay it in your flew-pan, cover it with half gravy and half water, put in a spoonful of whole pepper, two onions, a bundle of sweet herbs, some falt, and a pint of red wine; cover it close, set it over a stove or slow fire for four hours, shaking it sometimes, and turning it sour or five times; keep it stirring till dinner is ready; take ten or twelve turnips, cut them into flices the broad way, then cut them into four, flour them, and fry them brown in beef-dripping. Be fure to let your dripping boil before you put them in, then drain them well from the fat, lay the beef in your foup-diffi, toast a little bread very nice and brown, cut in three corner dice, lay them into the dish, and the turnips likewise; skim the fat off clean, strain in the gravy, and fend it-to table. If you have the convenience of a stove, put the dish over it for five or fix minutes; it gives the liquor a fine flavour of the turnips, makes the bread eat better, and is a great addition. Scason it with pepper and falt to your palate.

Portugal Beef.

TAKE a rump of beef, cut it off the bone, cut it across, flour it, fry the thin part brown in butter, the thick end stuff with suct, boiled chesnuts, an anchovy, an onion, and a little popper. Sew it in a pan of strong broth, and when it is tender, lay both the fried and stewed together in your distinct the fried in two, and lay on each side of the stewed, strainthe gravy it was stewed in, put to it some pickled gerkins chopped and boiled chesnuts, thicken it with a piece of butter rolled in slour, a spoonful of browning, give it two or three boils up, season it with salt to your palate, and pour it over the best. Garnish with lemon.

To stew a Rump of Beef, or Brisket, the French Way.

TAKE a rump of beef, cut it from the bone; take half a pint of white port, and half a pint of red, a littlevinegar, some cloves and mace; half a nutmeg beat fine, some parfley chopped, and all forts of sweet herbs, a little pepper and falt; mix the herbs, spice, and wine all together; lay your beef in an earthen pan, put the mixture over it, and let it lie all night, then take the beef, and put it into a deep stew-pan, with two quarts of good gravy, the wine, &c. an onion chopped fine, fome carrot, and two or three bay leaves; you may put in some thick rashers of bacon at the bottom of your pan; slew it very gently for five hours, if twelve pounds; if eight or nine, four hours, and keep the stew-pan close covered : then take the meat out and strain the liquor through a fieve, skim all the fat off, put it into your stew-pan with some truffles and morels, artichoke-bottoms blanched and cut in pieces; or fome carrots or turnips cut as for harrico of mutton; or a few favoys tied up in quarters and stewed till tender; bo'l it up, season it with a little Cayenne pepper and filt to your palate, then put the meat in just to make it hot : dish it up. Garnish with fried fippets, orlemon and beet-root.

To stew Beef Gobbet ..

GET any piece of beef, except the leg, cut in pieces about the bigness of a pullet's egg, put them in a stew pan, cover them withwater, let them stew, skim them clean, and when they have flewed an hour, take mace, cloves, and whole pepper tied in a muslin rag losse, fome celery cut small, put them into the pan with some falt, turnips and carrots pared and ent in flices, a little parfley, a bundle of fweet herbs, and a large crust of bread. You may put in an ounce of bailey or rice, if you like it. Cover it close, and let it stew till it is tender; take out the herbs, spices, and bread, and have ready fried a French roll cut in four. Dish up all together, and fend it to table.

Becf Royal.

TAKE a firloin of beef, or a large rump, bone it and beat it very well, then lard it with bacon, feafon

all over with falt, pepper, mace, cloves, and nutmeg, all beat fine, some lemon-peel cut small, and fome fweet herbs; in the mean time make a ftrong broth of the bones; take a piece of butter with a little flour, brown it, put in the beef; keep it turning often till it is brown, then strain the broth, put all together into a pot, put in a bay-leaf, a few truffles, and some ox-palates cut small, cover it close and let it stew till it is tender, take out the beef, skim off all the fat, pour in a pint of claret, some fried oysters, an anchovy, and some gerkins shred small; boil all together, put in the beef to warm, thicken your fauce with a piece of butter rolled in flour, or muliroom powder. Lay your meat in the dish, pour the sauce over it, and fend it to table. This may be eat either hot or cold.

A Tongue and Udder forced.

FIRST parboil the tongue and udder, blanch the tongue and stick it with cloves; as for the udder, you must carefully raise it, and fill it with force-meat, made with yeal; first wash the inside with the yolk of an egg then put in the force-meat, tie the ends close and spit them, roast them, and baste them with butter; when enough, have good gravy in the dist, and sweet sauce in a cup.

Note, for variety you may lard the udder,

To fricasey Neats Tougues brown.

TAKE neats tongues, boil them tender, peel them, cut them into thin flices, and fry them in fresh butter, then pour out the butter, put in as much gravy as you shall want for sauce, a bundle of sweet herbs, an onion, some pepper and salt, and a blade or two of mace, a g'as of white wine, simmer all together half an hour; then take out your tongue, strain the gravy, put it with the tongue in the stew-pan again, beat up the yolk of two eggs, a little grated nutmeg, a piece of butter as bigas a walnut, rolled in flour; shake all together for sour or sive minutes. Dish it up and send it to table

To force a Tongue.

BOIL it till it is tender; let it stand till it is cold, then cut a hole at the rootend of it, take out some of the meat, chop it with as much beef fuet, a few pippins, some pepper and salt, a little mace beat, some nutmeg, a few sweet herbs, and the yolks of two eggs; beat all together well in a marble mortar; stuff it, cover the end with a veal caul or buttered paper, roast it, baste it with butter, and dish it up. Have for sauce good gravy, a little melted butter, the juice of an orange or lemon, and some grated nutineg; boil it up, and pour it into the dish.

To stew Neats Tongues whole.

TAKE two tongues, let them stew in water just to cover them for two hours; then peel them, put them in again with a pint of strong gravy, half a pint of white wine, a bundle of sweet herbs, a little pepper and falt, some mace, cloves, and whole pepper tied in a muslin rag, a spoonful of capers chopped, turnips and carrots fliced, and a piece of butter rolled in flour; let all stew together very softly over a flow fire for two hours, then take out the spice and sweet herbs, and fend it to table. You may leave out the turnips and carrots, or boil them by themselves, and lay them in a dift, just as you like.

To ragoo Ox Palates.

TAKE four ox palates, and boil them very tender, clean them well, cut some in square pieces, and some long; take and make a rich cooley thus: put a piece of batter in your stew-pan and melt it, put a large spoonful of flour to it, stir it well till it is smooth; then put a quart of good gravy to it, chop three shalots, and put in a gill of Lisbon, cut some lean ham very fine and put in, also half a lemon; boil them twenty minutes, then strain it through a sieve, Jut it into your pan, and the palates, with fome forcemeat balls, truffles and morels, pickled or fresh mushrooms stewed in gravy; season with pepper and falt to your liking, and to s them up five or fix minutes, then difft then up. Garnish with lemon or beet-root.

To fricasey Ox Palates.

AFTER boiling your palates very tender (which you must do by setting them on incold water, and letting them do softly), then blanch and scrape them clean; take mace, nutmeg, cloves, and pepper beat fine, rub them all over with those, and with crumbs of bread; have ready some butter in a stew-pan, and when it is hot put in the palates; fry them brown on both sides, then pour out the sat, and put to them some mutton or beef gravy, enough for sauce, an anchovy, a little nutmeg, a little piece of butter rolled in flour, and the juice of a lemon: let it summer all together for a quarter of an hour; dish it up, and garnish with lemon.

To roast Ox Palates.

HAVING boiled your palatestender, blanch them, cut them into flices about two inches long, lard half with bacon, then have ready two or three pigeons, and two or three chicken peepers, draw them, truss them, and fill them with force meat; let half of them be nicely larded, spit them on a bird-spit thus; a bird, a palate, a fage leaf, and a piece of bacon; and fo on, a bird, a palate, a fage leaf, and a piece of bacon. Take cock's-combs and lamb-stones, parboiled and blanched, lard them with little bits of bacon, large oyfters parboiled, and each one larded with one piece of bacon; put these on a skewer, with a little piece of bacon and a fage leaf between them, tie them on a spit and roast them, then beat up the yolks of three eggs, some nutmeg, a little fait, and crumbs of bread, bafte them with these all the time they are roafting, and have ready two fweet breads each cut in two, fome artichoke bottoms cut into four and fried, and then rub the difft with shalets: lay the birds in the middle, piled upon one another, and lay the other things all feparately by themselves round about in the dish. Have ready for sauce a pint of good gravy, a quarter of a pint of red wine, an anchovy, the oyfter liquor, a piece of butter rolled in flour; boil all these together and pour into the dish, with a little juice of lemon. Garnish your dish with lemon.

To dress a Leg of Mutton à la Royale.

HAVING taken off all the fat, skin, and shankbone, lard it with bacon, scason it with pepper and falt, and a round piece of about three or four pounds of beef, or leg of veal, lard it, have ready some hog's lard boiling, flour your meat, and give it a colour in the lard, then take the meat out and put it into a pot with a bundle of fweet herbs, some parsley, an onion fluck with cloves, two or three blades of mace, fome whole pepper, and three quarts of gravy: cover it close, and let it boil very fortly for two hours, meanwhile get ready a sweet-bread split, cut into four, and broiled, a few truffles and morels stewed in a quarter of a pint of strong gravy, a glass of red wine, a few · mushrooms, two spoonfuls of catchup, and some asparagus-tops, boil all these together, then lay the mutton in the middle of the dish, cut the beef or veal in flices, make a rim round your mutton with the flices, and pour the ragoo over it; when you have taken the meat out of the pot, skim all the fat off the gravy; strain it, and add as much to the other as will hil the dish. Garnish with lemon.

A Leg of Mutton à la Haut Gout.

LET it hang a fortnight in an airy place, then have ready some cloves of garlic, and stuff it all over, rub it with pepper and falt; roaft it, have ready fome good gravy and red wine in the diffi, and fend it to

To roast a Leg of Mutton with Oysters.

TAKE a leg about two or three days killed, stuss it all over with oysters, and roast it. Garnish

To reast a Leg of Mutton with Cockles.

STUFF it all over with cockles, and roast it. Garnish with horse-raddish.

A Shoulder of Mutton en Epigram.

Roaft it al noft enough, then very carefully take off the skin about the thickness of a crown-piece, and the mank-bone with it at the end; then season that skin

and shank bone with pepper and salt, a little lemonpeel cut small, and a few sweet herbs and crumbs of
bread, then lay this on the gridiron, and let it be of a
fine brown; in the mean time take the rest of the
meat and cut it like a hash about the bigness of a
shilling; save the gravy and put to it, with a few
spoonfuls of strong gravy, half an onion cut sine, a
little nutmeg, a little pepper and salt, a little bundle
of sweet herbs, some gerkins cut very small, a few
mushrooms, two or three trusses cut small, two spoonsuls of wine, either red or white, and throw a little
slour over the meat: let all these stew together very
softly, for sive or six minutes, but be sure it does not
boil; take out the sweet herbs, and put the hash into
the dish, lay the broiled upon it, and fend it to table.

A Harrico of Mutton.

TAKE a neck or loin of mutton, cut it into thick chops, flour them, and fry them brown in a little butter; take them out, and lay them to drain on a fieve, then put them into a stew-pan and cover them with gravy; put in a whole onion, and a turnip or two, and stew them till tender; then take out the chops, strain the liquor through a sieve, and skim off all the fat; put a little butter in the stew-pan, and melt it with a spoonful of flour, stir it well till it is fmooth, then put the liquor in, and fiir it well all the time you are pouring it, or it will be in lumps; put in your chops and a glass of Lisbon; have ready some carrot about three quarters of an inch long, and cut round with an apple-corer, fome turnips cut with a turnip scoop, a dozen small onions all blanched well; put them to your meat, and feafon with pepper and falt; stew them very gently for fifteen minutes, then take out the chops with a fork, lay them in your dith, and pour the ragoo over it. Garnish with beet root.

To French a Hind Sailille of Mutton.

IT is the two champs of the loins. Cut off the rump, and carefully lift up the fkin with a knife; begin at the broad end, but be fure you do not crack it or take it quite off; then take fome flicts of ham or bacon chopped fine, a few truffles, some young

winter favory, a little thyme, fweet marjoram, winter favory, a little lemon-peel, all chopped fine, a little mace and two or three cloves beat fine, half a nutmeg, and a little pepper and falt; mix all together and throw over the meat where you took off the skin, then lay on the skin again, and fasten it with two fine skewers at each fide, and roll it in well buttered paper. It will take three hours roasting: then take off the paper, baste the meat, strew it all over with crumbs of bread, and when it is of a fine brown take it up. For sauce take six large shalots, cut them very fine, put them into a saucepan with two spoonfuls of vinegar, and two of whate wine; boil them for a minute or two, pour it into the dish, and garnish with horse-raddish.

Another French Way, called St. Menchout.

TAKE the hind part of a chine mutton, take off the skin, lard it with bacon, season it with pepper, falt, mace, cloves beat, and nurmeg, fwect herbs, young onions, and parfley, all chopped fine; take a large oval or a large gravy pan, lay layers of bacon, and then layers of beef all over the bottom; lay in the mutton; then lay layers of bacon on the mutton, and then a layer of beef, put in a pint of wine, and as much good gravy as will flew it, put in a bay-leaf and two or three shalots, cover it close, put fire over and under it, if you have a close pan, and let it fland flewing for two hours: when done, take it out, firew crumbs of bread all over it, and put it into the oven to brown, strain the gravy it was stewed in, and boil it till there is enough for fauce; lay the mutton into a diffi, pour the fauce in, and ferve it up. You must brown it before a fire, if you have not an oven.

Cutlets à la Maintenon. A very good D'fu.

TAKE a neck of mutton, cut it into chops, in every chop must be a long hone; take the fat off the hone, and scrape it clean; have some bread crumbs, parsley, marjoram, thyme, winter-savoury, and basil, all chopped fine, grate some nutning on it, some pepper and 12 t; mixthese all together, melt a little butter in a slew-

pan, dip the chops in the butter, then roll them in the herbs, and put them in half sheets of buttered paper; leave the end of the bone bare, then broil them on a clear fire for twenty minutes, fend them up in the paper with poverroy sauce in a boat, made thus; chop sour shalots sine, put them in half a gill of gravy, a little pepper and salt, and a spoonful of vinegar; boil them up one minute, then put it in your boat.

To make a Mutton Hash.

CUT your mutton in little bits as thin as you can, firew a little flour over it, have ready some gravy (enough for sauce) wherein sweet herbs, onion, pepper, and salt, have been boiled; strain it, put in your meat, with a little piece of butter rolled in flour, and a little salt, a shalot cut fine, a sew capers and gerkins chopped sine, toss altogether for a minute or two; have ready some bread toasted and cut into thin sippets, lay them round the dish, and pour in your hash. Garnish your dish with pickles and horse-raddish.

Note, some love a glass of red wine, or walnut pickle. You may put just what you will into a hash.

If the fippets are toasted it is better.

To drefs Pigs Petty-toes.

PUT your petty-toes into a fauce-pan with half a pint of water, a blade of mace, a little whole pepper, a bundle of fweet herbs, and an onion. Let them boil five minutes, then take out the liver, lights, and heart, mince them very fine, grate a little nutmeg over them, and shake a little flour on them; let the feet do till they are tender, then take them out and strain the liquor, put all together with a little fair, and a piece of butter as big as a walnut, shake the fauce-pan often, let it simmer five or six minutes, then cut some toasted sippets and lay round the dish, lay the mince-meat and sauce in the middle, and the petty-toes split round it. You may add the juice of half a lemon, or a very little vinegar.

A fecond Way to reast a Leg of Mutton with Oysters.
SIUFF a leg of mutton with mutton-suet, salt,

pepper, nutineg, and the yolks of eggs; then roaft it, flick it all over with cloves, and when it is about half done, cut off fome of the under fide of the fleshy end in little bits put these into a pipkin with a pint of oysters; liquor and all, a little sauce and mace, and half a pint of hot water: slew them till half the liquor is wasted, then put in a piece of butter rolled in flour, shake all together, and when the mutton is enough take ic up; pour the sauce over it, and fend it to table.

To drefs a Leg of Mutton to eat like Venifon.

TAKE a hind quarter of mutton, and cut the leg in the shape of a haunch of venison, save the blood of the sheep and steep it for five or fix hours, then take it out and roll it in three or sour sheets of white paper well buttered on the inside, tie it with a puckthread, and roast it, basting it with good beef-dripping or butter. It will take two hours at a good fire, for your mutton must be fat and thick. About five or six minutes before you take it up, take off the paper, baste it with a piece of butter, and shake a little flour over it to make it have a sine froth, and then have a little good drawn gravy in a bason, and sweet sauce in an other. Do not garnish with any thing.

To drefs Mutton the Turkish way.

FIRST cut your meat into thin slices, then wash it in vinegar, and put it into a pot or sauce-pan that has a close cover to it, put in some rice, whole pepper and three or sour white onions; let all these stew together, skimming it frequently; when it is enough, take out the onions, and season it with salt to your palate, lay the mutton in the dish, and pour the rice and liquor it.

Note, the neck or leg are the best joints to dress this way; put in to a leg four quarts of water, and a quarter of a pound of rice; to a neck, two quarts of water, and two ounces of rice. To every pound of meat allow a quarter of an hour, being close covered.

you put in a blade or two of mace, and a bundle

of fweet herbs, it will be a great addition. When it is just enough put in a piece of butter, and take care the rice do not burn to the pot. In all these things you should lay skewers at the bottom of the pot to lay your meat on, that it may not slick.

A Shoulder of Mutton with a ragoo of Turnips.

TAKE a shoulder of mutton, get the blade-bone taken out as neat as possible, and in the place put a ragoo, done thus: take one or two sweet-breads, some cock's combs, half an ounce of truffles, fome mullirooms, a blade or two of mace, a little pepper and falt; stew all these in a quarter of a pint of good gravy, and thicken it with a piece of butter rolled in flour, or yolks of eggs, which you pleafe : let it le cold before you put it in, and fill up the place where you took the bone out just in the form it was before, and few it up tight: take a large deep stew-pan, or one of the round deep copper pans with two handles, lay at the bottom thin flices of bacon, then flices of veal, a bundle of parsley, thyme, and sweet herbs, fome whole pepper, a blade or two of mace, three or four cloves, a large onion, and put in just thin gravy enough to cover the meat; cover it close, and let it flew two hours, then take eight or ten turnips, pare them, and cut them into what shape you please, put them into boiling water, and let them be just enough, throw them into a fieve to drain over the hot water that they may keep warm: then; take up the mutton, drain it from the fat, lay it in a dish, and keep it hot covered; firain the gravy it was flewed in, and take off all the fat, put in a little falt, a glass of white wine, two fpoonfuls of catchup, and a piece of butter rolled in flour, boil them together till there is just enough for fauce; then put in the turnips, give them a boil up, pour them over the meat, and fend it to table. You may fry the turnips of a light brown, and tofs them up with the fance; but that is according to your palate.

NOTE, For a change you may leave out the turnips, and add a bunch of celety cut and washed clean, and stewed in a very little water, till it is quite tender, and the water almost boiled away. Pour the gravy, as before directed, into it, and boil it up till

the fauce is good: or you may leave both these out, and add truffles, morels, fresh and pickled mushrooms, and artichoke-bottoms.

N. B. A shoulder of yeal w'thout the knuckle, half roafted, very quick and brown, and then done like the mutton, eats well. Do not garnish your mutton, but garnish your yeal with lemon.

To Suff a Leg or Shoulder of Mutton.

TAKE a little grated bread, fome beef-fuet, the volks of hard eggs, three anchovies, a bit of onion, fome pepper and falt, a little thyme and winter favory, twelve oviters, and fome nutmeg grated; mix all thefe together, fhred them very fine, work them up with raw eggs like a paste, stuff your mutton under the skin in the thickest place, or where you please, and roast it; for sauce, take some of the oyster liquor, fome claret, one anchovy, a little nutmeg, a bit of onion, and a few oysters; sew all these together, then take out your onion, pour fauce under your mutton, and fend it to table. Garnish with horse-raddish.

Oxford Juhn.

KEEP a leg of mutton till it is stale, cut it into thin collops, and take out all the finews and fat, fca. fon them with pepper and salt, a little beaten mace, and strew among them a little shred parsley, thyme, and three or four flialots; put about a quarter of a pound of butter in a stew-pan, and make it hot, put all your collops in, keep them stirring with a wooden spoon till they are three parts done, and then add a pint of gravy, a little juice of lemon, and thicken it with butter rolled in flour, let it fimmer four or five minutes, and they will be enough. Take care you do not let them boil, nor have them ready before you want them, for they will grow bard; fry fome bread fippets, and throw over and round them, and fend them up hot.

Mutten Rumps à la Braife.

TAKE fix mutton rumps, and boil them for fifteen minutes in water; take them out, cut them in two, and put them into a stew-pan with half a pint of good gravy, a gill of white wine, an onion stuck with cloves, alittle salt and Cayenne pepper, cover them close and stew them till tender; take them out and the onion, skim off all the sat, thicken the gravy with a little butter rolled in slour, a spoonful of browning, the juice of half alemon; boil it up till it is smooth, but not too thick; put in your rumps, give them a tossor two, and dish them up hot. Garnish with horse-raddish and beet-root.

For variety you may leave the rumps whole, and lard fix kidneys on one fide, and do them the fame as the rumps, only not boil them, and put the rumps in the middle of the dish, and kidneys round them with fauce over all. The kidneys make a pretty fide-dish

of themselves.

Sheeps Rumps with Rice.

TAKE fix rumps, put them into a stew-pan, with fome mutten gravy enough to fill it; flew them about half an hour; take them up and let them stand to cool, then put into the liquor a quarter of a pound of rice, an onion fluck with cloves, and a blade or two of mace; let it boil till the rice is as thick as a pudding, but take care it does not flick to the bottom, which you must do by stirring it often; in the mean time take a clean stew-pan, put a piece of butter into it; dip your rumps in the yolks of eggs beat, and then in crumbs of bread with a little nutmeg, lemonpeel, and a very little thyme in it, fry them in the butter of a fine brown, then take them out. lay them in a dish to drain, pour out all the fat, and toss the rice into that pan; stir it all together for a minute or two, then lay the rice into the diffi, and the rumps all round upon the rice; have ready four eggs boiled hard, cut them into quarters. Lay them round the dish with rried parfley between them, and fend it to table.

To make Lamb and Rice.

TAKE a neck or loin of lamb, half roast it. take it up, ent it into sleaks, then take half a pound of rice boiled in a quart of water ten minutes, put it into a

quart of good gravy, with two or three blades of mace, and a little nutmeg. Do it over a stove or slow fire till the rice begins to be thick; then take it off, stir in a pound of outter, and when that is quite melted stir in the yolks of fix eggs, first beat; then take a dish and butter it all over, take the steaks and put a little pepper and salt over them, dip them in a little melted butter, lay them into the dish, pour the gravy which comes out of them over them, and then the rice; beat the yolks of three eggs and pour all over, fend it to the oven, and bake it better than half an hour.

Aforced Leg of Lamb.

TAKE a large leg of lamb, cut a long flit on the back fide and take out the meat, but take care you do not deface the other fide; then chop the meat small with marrow, half a pound of beef-fuet, some oysters, ananchovy washed, an onion, some sweet herbs, a little lemon-peel, and fome beaten mace and nutmeg; beat all these together in a mortar, stuff it up in the shape it was before, sew it up, and rub it all over with the yolks of eggs beaten, spit it, flour it all over, lay it to the fire, and baste it with butter. An hour will roast it. You may bake it, if you please, but then you must butter the dish, and lay the butter over it: cut the loin into steaks, season them with pepper, falt, and nutmeg, lemon-peel cut fine, and a few fweet herbs; fry them in fresh butter of a fine brown, then pour out all the butter, put in a quarter of a pint of white wine, fluke it about, and put in half a pint of strong gravy, wherein good spice has been boiled, a quarter of a pint of oysters and the liquor, some mushrooms, and a spoonful of the pickle, a piece of butter rolled in flour, and the yolk of an egg beat; flir all these together till thick, then lay your leg of lamb in the diffi, and the loin round it, pour the sauce over it, and garnish with lemon.

To fry a Loin of Lamb.

CUT your lamb into chois, jubit over on both files with the yolk of an egg, and firinkle fome bread crumbs, a little parfley, thyme, ma joram, and

winter favory chopped very fine, and a little lemonpeel chopped very fine; fry it in butter of a nice light brown, fend it up in a dish by itself. Garnish with a good deal of fried parsley.

Another Way of fixing a Neck or Loin of Lamb.

CUT it into thin steaks, beat them with a rolling pin, fry them in half a pint of ale, season them with a little salt, and cover them close; when enough, take them out of the pan, lay them in a plate before the fire to keep hot, and pour all out of the pan into a bason; then put in half a pint of white wine, a few capers, the yolks of two eggs beat, with a little nutmeg and a little salt; add to this the liquor they were fried in, and keep stirring it one way all the time till it is thick, then put in the lamb, keep shaking the pan for a minute or two, lay the freaks into the dish, pour the sauce over them, and have some parsley in a plate before the fire to crisp. Garnish your dish with that and lemon.

To make a Ragon of Lamb.

TAKE a fore-quarter of lamb, cut the knucklebone off, lard it with little thin bits of bacon, flour it, fry it of a fine brown, and then put it into an earthen-pot or stew-pan; put to it a quart of broth or good gravy, a bundle of herbs, a little mace, two or three cloves, and a little whole pepper; cover it close, and let it stew pretty fast forhalf an hour : pour the liquor all out, strain it, keep the lamb hot in the pot till the fauce is ready. Take half a pint of ovsters, flour them, fry them brown, drain out all the fat clean that you fried them in, fkim all the fat off the gravy, then pour it into the oysters, put in an anchovy, and two spoonfuls of either red or white wine; boil all together till there is just enough for fauce, add fome fresh mushrooms (if you can get then,) and fome pickledones, with a spoonful of the pickle, or the juice of half a lemon. Lav your lamb in the difh, and pour the fauce over it. Garnish with lemon.

Lamb Cutlets fricasced.

TAKE a leg of lamb, cut it in thin cutlets across the grain, put them in a stew-pan; in the mean time make some good broth with the bones and sank, &c. enough to cover the collops, put it into the cover with a bundle of sweet herbs, an onion, a little cloves and mace tied in a muslin rag, stew them gently for ten minutes; take out the collops, fk m the fat off, and take out the sweet herbs and mace, thicken it with butter rolled in flour, season it with falt and a little Cayenne perper, put in a few mushrooms, trufiles and morels clean washed, some force meat balls, three yolks of eggs beat up in half a pint of cream, some nutmeg grated; keep stirring it one wav till it is thick and fmooth; put in your collops, give them a sofs up, take them out with a fork and lay them in a difti, pour the fauce over them. Garnish with lemon and beet-root.

Lamb Chops larded.

CUT the best end of a neck of lamb in chops, and lard one fide, feafon them with beaten cloves, mace and nutmeg, a little pepper and falt; put them into a stew-pan, the larded side uppermost; put in half a pint of gravy, a gill of white wine, an onion, a bundle of fweet herbs, stew them gently till tender; take the chops out, skim the fat clean off, and take out the onion and fweet herbs; thicken the gravy with a little butter rolled in flour, add a spoonful of browning, a spoonful of catchup, and one of lemon pickle. Boil it up till it is smooth, put in the chops larded side down, flew them up gently for a minute or two; take the chops out, and put the larded fide uppermost in the dish, and the sauce over them. Gainish with lemon and pickles of any fort; you may add truffles and morels and pickled mushrooms in the fauce if you please, or you may do the chops without larding.

Lamb Chops en Caforole.

CUT a loin of lamb in chops, put yolk of egg on both fides, and ftrew bread crumbs over, with a little cloves and mace, pepper and falt mixed; fry them of a nice light brown, and put them round in a dish close as you can, and leave a hole in the middle to put the following sauce in: all forts of sweet herbs and parsley choot sine, stewed a little in some good thick gravy. Garnish with fried parsley.

To stew a Lamb or Calf's Head.

FIRST wash it, and pick it very clean, lay it in water for an hour, take out the brains, and with a fharp penknife carefully take out the bones and the tongue, but he careful you do not break the meat; then take out the two eyes, and take two pounds of veal and two pounds of beef fuet, a very little thyme, a good deal of lemon-peel minced, a nutmeg grated, and two anchovies: chop all very well together, grate two stale rolls, and mix all together, with the volks of four eggs: fave enough of this meat to make about twenty balls, take half a pint of fresh mushrooms clean peeled and washed, the yolks of fix egg-chopped, half a pint of oysters clean washed, or pickled cockles: mix all these together; but first stew your oysters, put the force-meat into the head and closeit, tie it tight with a packthread, and put into a deep flew-pan, and put to it two quarts of gravy, with a blade or two of mace. Cover it close and let it stew two hours, in the mean time beat up the brains with fonie lemon-peel out fine, a little parfley chopped, half a nutmeg grated, and the volk of an egg, have fome dripping boiling, fry half the brains in little cakes, and fry the balls, keep them both bot by the fire, takehalf an ounce of truffles and morels, then Arain the gravy the head was stewed in. put the trusfles and morels to it with the liquor, and a few mushrooms, boil all together, then put in the rest of the brains that were not fried, stew them together for aminute or two, pour it over the head, and lay the fried brains and balls round it. Garnish with lemon, You may fry about twelve oysters and put over.

To drefs V. al à la Burgeoife.

CUT pretty thick flices of yeal, lard them with bacon, and teafon them with pepper, falt, beaten mace, cloves, nutning, and chopped parfley; then take the stew pan and cover the bottom with sl ces of

fat bacon, lay the veal upon them, cover it and fet it over a flow fire for eight or ten minutes, just to be hot and no more, then brisk up your fire, and brown your veal on both sides, then shake some flour over it and brown it; pour in a quart of good broth or gravy, cover it close, and let it stew gently till it is enough; when enough, take out the slices of bacon, and skim all the fat off clean, and beat up the yolks of three eggs with some of the gravy: mix all together, and keep it stirring one way till it is smooth and thick, then take it up, lay your meat in the dish, and pour the sauce over it. Garnish with lemon.

A difguised Leg of Veal and Bacon.

LARD your veal all over with flips of bacon, and a little lemon-peel, and boil it with a piece of bacon: when enough, take it up, cut the bacon into flices, and have ready fome dried fage and pepper rubbed fine; rub over the bacon, lay the veal in the dish and the bacon round it, strew all over with fried parsley, and have green fauce in cups, made thus: take two handfuls of forrel, pound it in a mortar, and squeeze ont the juice, put it into a sauce-pan with some melted butter, a little sugar, and the juice of a lemon. Or you may make it thus: beat two handfuls of forrel in a mortar, with two pippins quartered, squeeze the juice out, with the juice of a lemon, or vinegar, and sweeten it with sugar.

Loin ef Veal en Epigram.

ROAST a fine loin of veal as directed in the chapter for roatting: take it up, and carefully take the skin off the back part without breaking: fake and cut out all the lean meat, but mind and leave the ends whole, that it may hold the following mince meats: mince all the meat very fine with the kidney part, put it in a little veal gravy, enough to moisten it with the gravy that comes from the loin; put in a little pepper and salt, some lemon-peel shred fine, the yolks of three eggs, a spoonful of catchup, and thicken it with a little butter rolled in flour: give it a shake or two over the fire and put it into the loin, and then pull the skin over; if the skin should not quite cover it, give

it a brown with a hot iron, or put it in an oven for fifteen minutes. Send it up hot, and garnish with barberries and lemon.

A Pillaw of Veal.

TAKE a neck or breast of veal, half roast it, then cut it into six pieces, season it with pepper, sait, and nutning: take a pound of rice, put to it a quart of broth, some mace, and a little salt, do it over a stove or very slow fire till it is thick, but butter the bottom of the dish or pan you do it in; beat up the yolks of fix eggs and stir into it, then take a little round deep dish, butter it, lay some of the rice at the bottom, then lay the veal on a round heap, and cover it all over with rice, wash it over with the yelks of eggs, and bake it an hour and a half; then open the top and pour in a pint of rich good gravy. Garnish with a Seville orange cut in quarters, and fend it to table hot.

Bombarded Feal.

YOU must get a fillet of yeal, cut ont of it five lean pieces as thick as your hand, round them up a little, then lard them very thick on the round fide with little narrow thin pieces of bacon, and lard five fheeps tongues (being first boiled and blanched.) lard them here and there with very little bits of lemon-peel, and make a well feafoned force-meat of yeal, bacon. ham, beef-fuet, and an anchovy beat well; make another tender force-meat of veal, beef-suet, mushrooms, spinach, parsley, thyme, sweet-marjoram, winter favory, and green onions. Season with pepper, falt, and mace; beat it well, make around ball of the other force-meat and stuff in the middle of this, roll it up in a veal caul, and bake it; what is left tie up like a Bologna faufage, and boil it, but first rub the caul with the yolk of an egg, put the larded veal into a flew-pan with form good gravy, and flew it gently till it is enough; thim off the fat, put in forme truffles and morels, and tome mufficeers and the e-ment being baked enough, as conddly the yeal round it and the tony un. boiled cut into theet, the rate, are a to an ever

Pour on them the fauce. You may add artichoke-bottoms, sweet-breads, and cocks-combs, if you please. Garnish with lemon.

Veal Rolls.

TAKE ten or twelve thin flices of veal, lay on them some force meat according to your fancy, roll them up, and tie them just across the middle with coarse thread, put them on a bird spit, rub them over with the yolks of eggs, flour them, and baste them with butter. Half an hour will do them. Lay them into a dish, and have ready some good gravy with a few trusses and morels, and some mushrooms. Garnish with lemons.

Olives of Veal the French Way.

TAKE two pounds of veal, some marrow, two anchovies, the yolks of two hard eggs, a sew mushrooms, and some oysters, a little thyme, marjoram, parsley, spinach, lemon-peel, salt, pepper, nutineg and mace, sinely beaten, take your veal caul, lay a layer of bacon and lay a layer of the ingredients, roll it in the veal caul, and either roast it or bake it. An hour will do either. When enough, cut it into slices, lay it into your dish, and pour good gravy over it. Garnish with lemon.

Scotch Collops à la Françoise.

TAKE a leg of veal, cut it very thin, lard it with bacon, then take half a pint of ale boiling, and pour over it till the blood is out, and then pour the ale into a bason; take a sew sweet herbschopped small, strew them over the veal and sry it in butter, slour it a little till enough, then pour it into a dish, and pour the butter away, toast little thin pieces of bacon and lay round, pour the ale into the stew pan with two anchovies and a glass of white wine, then beat up the volks of two eggs, and slir in, with a little nutmeg, some pepper, and a piece of butter; sliake all together till thick, and then pour it into the dish. Garnish with lemon.

To make a Savory Dish of Veal.

CUT large collops out of a leg of yeal, spread abroad on a dresser, lack them with the back of a

knife, and dip them in the yolks of eggs; scason them with cloves, mace, nutmeg and pepper, beat fine; make force-meat with some of your veal, beef suet, oysters chopped, sweet herbs shred sine, and the aforesaid spice; strew all these over your collops, roll and tie them up, put them on skewers, tie them to a spir, and roast them; to the rest of your force-meat add a raw egg or two, roll them in balls and fry them; put them in your dish with your meat when roasted, and make the sauce with strong broth, an anchovy, a shalot, a little white-wine, and some spice. Let it stew, and thicken it with a piece of butter rolled in slour; pour the sauce into the dish, lay the meat in, and garnish with lemon.

Italian Collops.

PREPARE a fillet of veal, cut it into thin flices, cut off the skin and sat, lard them with bacon, fry them brown, then take them out and lay them in a dish, pour out all the butter, take a quarter of a pound of butter and melt it in the pan, then strew in a large spoonful of flour; stirit till it is brown, and pour in three pints of good gravy, a bundle of sweet herbs, and an onion, which you must take out soon: let it boil a little, then but in the collops, let them stew half a quarter of au hour, put in some sorce-near balls, fried, and a sew pickled mushrooms, trusses and morels; stir all together, for a minute or two till it is thick; and then dish it up. Garnish with lenon.

To do them White.

AFTER you have cut your yeal in thin flices, lard it with bacon; feafon it with cloves, mace, nutmeg, pepper and falt; fome grated bread, and fweet-herbs. Stew the knuckle in as little liquor as you can, a bunch of fweet herbs, fome whole pepper, a blade of mace, and four cloves; then take a pint of the broth, flew the cutlets in it, and add to it fome mushrooms, a piece of butter rolled in flour, and the yolks of two eggs, and a gill of cream; flir all together till it is thick, and then dish it up. Garnish with lemon.

Feal Blanquets.

ROAST a piece of fillet of veal, cut off the skin and nervous parts, cut it into little thin bits, put some butter into a stew pan over the sire, with some chopped onions, fry them a little, then add a dust of slour, stir it together, and put in some good broth, or gravy, and a bundle of sweet herbs: season it with spice, make it of a good taste, and then put in your veal, the yolks of two eggs beat up with cream and grated nutmeg, some chopped parsley, a shalot, some lemonpeel grated, and a little juice of lemon. Keep it stirring one way; when enough, dish it up.

A Shoulder of Veal à la Piedmontoise.

TAKE a shoulder of yeal, cut off the skin that it may hang at one end, then lard the meat with bacon and ham, and feafon it with pepper, falt, mace, fweet herbs, parsley, and lemon-peel; cover it again with the skin, stew it with gravy, and when it is just tender take it up, then take forrel, fomelettuce chopped fmall, and flew them in fome butter with parfley, onions, and mushrooms; the herbs being tender, put to them some of the liquor, some sweet-breads and some bits of ham. Let all stew together a little while; then lift up the skin, lay the stewed herbs over and under, cover it with the fkin again, wet it with melted butter, strew it over with crumbs of bread, and fend it to the oven to brown; ferve it hot, with fome good gravy in the dish. The French strew it over with Parmesan before it goes to the oven.

Calf's Head Surprize.

TAKE a calf's head with the skin on, take a sharp knise and raise off the skin with as much meat from the bone as you can possibly get, so that it may appear like a whole head when stuffed, then make a force-meat in the following manner; take half a pound of veal, a pound of beef-suct, the crumb of a two-penny loas, half a pound of fat bacon, beat them well in a mortar, with some sweet herbs and parsley shred sine, some cloves, mace and nutmeg beat fine, some salt and Cayenne pepper chough to feason it, the yolks of sourcegs beat up and mixt all

together in a force-meat, stuff the head with it, and skewer it tight at each end; then put it into a deep pot or pan, and put two quarts of water, half a pint of white-wine, a blade or two of mace, a bundle of fweet herbs, an anchovy, two spoonfuls of walnut and mushroom catchup, the same quantity of lemon pickle, a little falt and pepper; lay a coarse paste over it to keep in the steam, and put it for two hours and a half in a fhurp oven; when you take it out, lay, the. head in a foup-dish, skim off the fat from the gravy and ffrain it thro' a fieve into a flew-pan, thicken it with butter rolled in flour, and when it has boiled a few minutes, put in the yolks of four eggs well beaten and minced with half a pint of cream; have ready boiled fome force-meat balls, bulf an ounce of truffles and morels, but don't put them into the grave, pour the gravy over the head, and garnish with force-mentballs, truffles, morels and mushrooms.

Sweetbreads of Veal à la Dauphine.

TAKE the largest sweetbreads you can get, and lard them; open them in fuch a manner as von can stuff in force-meat, three will make a fine dish : make your force-meat with a large fowl or young cock; fkin it, and pluck off all the flesh; take half a pound of fat and lean bacon, out these very fine and beat them in a mortar, feafon it with an anchovy, fome nutmeg, a little lemon peel, a very little thyme, and fome pailley: mix thefe up with the volks of two eggs, fill your fweetbreads and fasten them with fine wooden skewers, take the stew-pan, lay layers of bacon at the bottom of the pan, feafon them with pepper, falt, mace, cloves, fweet herbs, and a large onion fliced, upon that lay thin flices of yeal, and then lay on your sweetbreads, cover it close, let it fland eight orten minutes over a flow fire, and then pour in a quart of boiling water or broth, cover it close, and let it stew two hours very fouly, then take out the fweetbreads, keep them hot, ftrain the gravy, fkim all the fat off, boil it up till there is about balf a pint, put in the fweetbreads, and give them two or three minutes flew in the gravy, then lay them in the dish, and pour the gravy over them. Garnish with lemon.

Another Way to dress Sweetbreads.

DO not put any water or gravy into the stew-pan, but put the same yeal and bacon over the sweet-breads, and season as under directed; cover them close, put fire over as well as under, and when they are enough, take out the sweet-breads, put in a ladleful of gravy, boil it, and strain it, skim off all the fat, let it boil till it jellies, then put in the sweetbreads to glaze; lay essence of ham in the dish, and lay the sweetbreads upon it; or make a very rich gravy with mushrooms, trusses and morels, a glass of white-wine, and two spoonfuls of catchup. Garnish with cocks-combs forced, and stewed in the gravy.

Note, You may add to the first, trustles, morels, mushrooms, cocks-combs, palates, artichoke bottoms, two spoonfuls of white-wine, two of catchup, or just.

as you pleafe.

N.B. There are many ways of dressing sweetbreads: you may lard them with thin slips of bacon, and roast them with what sauce you please; you may marinate them, cut them into thin slices, flour them and fry them. Serve them up with fried parsley, and either butter or gravy. Garnish with lemon.

Sweetbreads en Gordineere.

TAKE three sweetbreads and parboil them, take a stew-pan and lay layers of bacon or ham and veal, over that lay the sweetbreads on with the upper side downwards, put a layer of veal and bacon over them, a pint of veal broth, three or four blades of mace, stew them gently three quarters of an hour; take the sweetbreads out, strain off the gravy through a sieve, and skim off the fat; make an aumlet of yolk of eggs in the following manner: beat up four yolks of eggs, put two in a plate, and put them over a stew-pan of water boiling over the fire, put another plate over it, and it will soon be done; put a little spinach juice into the other half, and serve it the same; cut it out in sprigs or what form you please, and put it

over the sweetbreads in the dish, and keep them as hot as you can; put some butter rolled in flour to thicken the gravy, two yolks of eggs beat up in a gill of cream; put it over the five and keep stirring it one way till it is thick and smooth; put it under the sweetbreads and fend them up. Garnish with lemon and beet-root.

Calf's Chitterlings, or Andouilles.

TAKE fome of the largest calf's nuts, cleanse them in pieces proportionable to the length of the puddings you defign to make, and tie one end to those pieces; then take some bacon, with a calf's udder and chaldron blanched, and cut into dice or flices, put them into a flew-pan and feafon with fine fpice pounded, a bay leaf, some falt, pepper and shalot cut small, and about half a pint of cream; tofs it up, take off the pan and thicken your mixture with four or five yolks of eggs, add some crumbs of bread, then fill up your chitterlings with the stuffing : keep it warm, the the other ends with packthread, blanch and boil them like hog's chitterlings, let them grow cold in their own liquor before you ferve them up; boil them over a moderate fire, and ferve them up pretty hot. These fort of andouilles, or puddings, must be made in fummer when hogs are feldom killed.

To drefs Calf's Chitterlings curioufly.

CUT a calf's nut in flices of its length, and the thickness of a singer, together with some ham, bacon and the white of chickens, cut after the same manner; put the whole into a slew-pan, seasoned with salt, pepper, sweet herbs, and spice; then take the guts cleansed, cut and divide them in parcels, and fill them with your slices; then lay in the bottom of a kettle or pan some slices of bacon and veal, season them with some pepper, salt, a bay leaf, and an onion, and lay some bacon and veal over them, then put in a pint of white wine, and let it slew softly, close covered with fire over and under it, if the pot or pan will allow it; then broil the puddings on a sheet of white paper, well buttered on the inside.

To drefs a Ham à la Braise.

CLEAR the knuckle, take off the skin, and lay it in water to freshen; then tie it about with a string; take slices of bacon and beef, beat and season them well with spice and sweet herbs; then lay them in the bottom of a kettle with onions, parsnips and carrots sliced, with some cives and parsley; lay in your ham the fat side uppermost, and cover it with slices of beef, and over that with slices of bacon; then lay on some sliced roots and herbs, the same as under it: cover it close, and stop it close with paste; put fire both over and under it, and let it stew with a very slow fire twelve hours; put it in a pan, drudge it well with grated bread, and brown it with a hot iron; or put it in the oven, and bake it one hour: then serve it upon a clean napkin. Garnish with raw parsley.

Note, if you eat it hot, make a ragoo thus: take a veal fweetbread, fome livers of fowls, cocks combs, mushrooms, and triffles, to sthem up in a pint of good gravy, feafoned with spice as you like it, thicken it with a piece of butter rouled in flour, and a glass of red wine; then brown your ham as above, and let it stand a quarter of an hour to drain the fat out; take the liquor it was stewed in, strain it, skim all the fat off, put it to the gravy, and boil it up with a spoonful of browning. It will do as well as the effence of ham. Sometimes you may serve it up with a ragoo of crawfish, and sometimes with carp-sauce.

To roaft a Ham or Gammon.

TAKE off the fwerd, or what we call the skin, or rind, and lay it in lukewarm water for two or three hours; then lay it in a pan, pour upon it a quart of canary, and let it steep in it for ten or twelve hours. When you have spitted it, put some sheets of white paper over the sat side, pour the canary in which it was soaked in the dripping-pan, and baste with it all the time it is roasting; when it is roasted enough, pull off the paper, and drudge it well with crumbled bread and partley shred sine: make the sire brisk, and brown it well. If you eat it hot, garnish it with

()

raspings of bread: if cold, serve it on a clean napkin,

and garnish it with parsley for a second course.

Or thus: Take off the skin of the ham or gammon, when you have half boiled it, and dredge it with oatmeal sifted very fine, baste it with butter, then roast it gently two hours fir up your fire and brown it quick; when so done, dish it up, and pour brown gravy in the dish. Garnish with bread raspings is hot, if cold garnish with parsley.

To stuff a Chine of Pork.

MAKE a stuffing of the fat leaf of pork, parsley, thyme, sage, eggs, crumbs of bread, season it with pepper, salt, shalot, and autmeg, and stuff it thick; then roast it gently, and when it is about a quarter roasted, cut the skin in slips; and make your sauce with apples, lemon-peel, two or three cloves, and a blade of mace; sweeten it with sugar, put some butter in, and have mustard in a cup.

Various Ways of dressing a Piz.

FIRST skin your pig up to the ears whole, then make a good plum-pudding batter, with good beef fat, fruit, eggs, milk and flour, fill the skin, and few it up; it will look like a pig; you must bake it; flour it very well, and rub it all over with butter, and when it is near enough, draw it to the oven's mouth, rub it dry, and put it in again for a few minutes; lay it in the diffe, and let the fauce be small gravy and butter in the dish: gut the other part of the pig into four quarters, roaft them as you do lamb, throw mint and parfley on it as it roafts; then by them on watercresses, and have mint-sauce in a bason. Any one of these quarters will make a pretty side dish : or take one quarter and rouft, out the other into steaks, and fry them fine and brown. Have flewed spinach in the dish, and lay the roast upon it, and the fried in the middle. Garnith with hard eggs and Seville oranges cut into quarters, and have fome butter in a cup : or for change, you may have good gravy in the diffi, and garnish with fried parsley and lemon : or you may make a ragoo of sweetbreads, and artichokebottoms, truffles, morels, and good gravy, and pour over them. Garnish with lemon. Either of these will do for a top dish of a first course. You may fricasey it white for a second course at top, or a sidediffi.

You may take a pig, skin him, and fill him with force-meat made thus; take two pounds of young pork, fat and all, two pounds of veal the same, some fage, thyme, parfley, a little lemon-peel, pepper, falt, mace, cloves, and a nutmeg: mix them, and beat them fine in a mortar, then fill the pig, and few it up. You may either roast or bake it. Have nothing but good gravy in the dish. Or you may cut it into flices, and lay the head in the middle. Save the head whole with the skin on, and roast it by itself: when it is enough cut it in two, and lay it in your dish: have ready some good gravy and dried sage rubbed in it, thicken it with a piece of butter rolled in flour, take out the brains, beat them up with the gravy, and pour them into the diffi.

Note, you may make a very good pie of it, as you may fee in the directions for pies, which you may either make a bottom or fide dish.

You must observe in your white fricasey that you take off the fat. Or you may make a very good dish thus: take a quarter of pig skinned, cut it into chops, feafon them with spice, and wash them with the yolks of eggs, butter the bottom of a dish, lay thefe steaks on the dish, and upon every steak lay some force-meat the thickness of half a crown, made thus: take half a pound of yeal, and of fat pork the fame quantity, chop them very well together, and beat them in a mortar fine; add fome sweet herbs and fage, a little lemon-peel, nutmeg, pepper, and falt, and a little beaten mace; upon this lay a layer of bacon or ham, and then a bay-leaf; taken little fine skewer, and slick just in, about two inches long, to hold them together, then pour a little melted butter over them, and fend them to the oven to bake: when they are enough, lay them in your dish, and pour good gravy over them, with mushrooms, and garnish with

A Pig in Jelly.

CUT it into quarters, and lay it in your flew-pan, put in one calf's foot and the pig's feet, a pint of Rhenish wine, the juice of four lemons, and one quart of water, three or four blades of mace, two or three cloves, some salt, and a very little piece of lemon-peel; stove it, or do it over a flow fire two hours; then take it up, lay the pig into the dish you intended for it, then strain the liquor, and when the jelly is cold, skim off the fat, and leave the settling at the bottom. Beat up the whites of fix eggs, and boil up with the jelly about ten minutes, and put it through a bag till it is clear, then pour the jelly over the pig: then serve it up cold in the jelly.

Collared Pig.

KILL a fine young roasting pig, dress off the hair and draw it, and wash it clean, rip it open from one end to the other, and take out all the bones; rub it all over with pepper and falt, a little cloves and mace beat fine, fix fage leaves and sweet herbs chopt small; roll up your pig tight, and bind it with a fillet, fill the pot you intend to boil it in with foft water, a bunch of fweet herbs, fome pepper-corns, fome cloves and mace, a handful of falt, and a pint of vinegar; when the liquor boils put in your pig; boil it till it is tender; take it up, and when it is almost cold, bind it over again, put it into an earthen pan, and pour the liquor your pig was boiled in over it, and always keep it covered; when you want to take it out of the pan, untie the fillet as far as you want to cut it; then ent it in slices, and lay it in your dish. Garnish with parslev.

To drefs a Pig the French Way.

SPIT your pig, lay it down to the fire, let it roaft till it is thoroughly warm, then cut it off the spit, and divide it in twenty pieces. Set them to stew in half a pint of white wine, and a pint of strong broth, feasoned with grated nutmeg, pepper, two onions cut small, and some stripped thyme. Let it stew an hour, then put to it half a pint of strong gravy, a piece of

butter rolled in flour, some anchovies, and a spoonful of vinegar, or mushroom pickle: when it is enough lay it in your dish, and pour the gravy over it, then garnish with orange and lemon.

To dress a Pig au Pere Duillet.

CUT off the head, and divide it into quarters, lard them with bacon, feafon them well with mace, cloves, pepper, nutmeg, and falt. Lay a layer of fat bacon at the bottom of a kettle, lay the head in the middle, and the quarters round; then put in a bay-leaf, an onion fliced, lemon, carrots, parfnips, parfley, and chives; cover it again with bacon, put in a quart of broth, stew it over the fire for an hour, and then take it up; put your pig into a stew-pan or kettle, pour in a bottle of white wine, cover it close, and let it stew for an hour very foftly. If you would ferve it cold, let it stand till it is cold; then drain it well and wipe it, that it may look white, and lay it in a dish with the head in the middle, and the quarters round, then throw some green parssey all over: or any one of the quarters is a pretty little dish, laid on water cresses. If you would have it hot, whilst your pig is stewing in the wine, take the first gravy it was stewed in, and Arain it, skim off all the fat, then take a sweetbread cut into five or fix flices, some truffles, morels, and mushrooms; stewall together till they are enough, thicken it with the yolks of two eggs, or a piece of butter rolled in flour, and when your pig is enough take it out, and lay it in your dish; put the wine it was stewed in to the ragoo, then pour all over the pig, and garnish with lemon.

A Pig Matelotc.

GUT and feald your pig, cut off the head and petty-toes, then cut your pig into four quarters, put them with the head and toes into cold water; cover the bottom of a stew-pan with slices of bacon, and place over them the faid quarters, with the pettytoes and head cut in two. Seafon the whole with pepper, falt, thyme, a bay-leaf, au onion, and a bottle

of white wine; lay over more flices of bacon, put over it a quart of water, and let it boil. Take two large eels, fkin and gut them, and cut them about five or fix inches long, when your pig is half done, put in your eels, then boil a dozen of large craw-fish, cut off the claws, and take off the shells of thetails, and when your pig and eels are enough, lay first your pig and the petty-toes round it, but do not put in the head (it will be a pretty dish cold,) then lay your eels and craw-fish over them, and take the liquor they were stewed in, skim off all the fat, then add to it half a pint of strong gravy, thickened with a little piece of butter rolled in flour, and a spoonful of browning, and pour overit, then garnish with crawfish and lemon. This will do for a first course or remove. Fry the brains and lay round, and all over the dish.

To dress a Pig like a fat Lamb.

TAKE a fat pig, cut off his head, slit and truss him up like a lamb; when he is slit through the middle and skinned, parboil him a little, then throw some parsley over him, roast it and drudge it. Let your fauce be half a pound of butter and a pint of cream, stirring all together till it is smooth, then pour it over and fend it to table.

Barbicued Pig.

HAVING dressed a pig ten or twelve weeks old, as if you intended to roast it, make a force-meat in the following manner: take the liver of the pig, two anchovies, and fix sage leaves chopped small; put them into a marble mortar, with the crumbs of a penny loas, half a pint of Madeira wine, sour ounces of butter, and half a tea-spoonful of Cayenne pepper, beat them all together to a passe, put it into your pig's beily, and sew it up; lay your pig down at a good distance, before a large-brisk fire, put into your dripping-pan two bottles of red wine, and one of Madeira, baste it with wine all the time it is roast-ing, and when it is half roasted, put two penny loaves under the pig; if there is not wine enough put in more, and when the pig is near done, take the loaves

and sauce out of the pan, and put to the sauce half a lemon, a bundle of sweet herbs; an anchovy chopped fmall, boil it five minutes, and then draw your pig when it has roafted four hours; put into the pig's mouth an orange or lemon, and a loaf on each fide; fkin off the fat, and strain your fauce through a fieve. and pour over the pig boiling hot; ferve it up garnithed with length and barberries; or you may bake it, only keep it bassing with wine.

To make a pretty Dish of a Breast of Fanison.

TAKE half a pound of butter, flour your venifon, and fry it of a fine brown on both fides; then take it up and keep it hot covered in the diffi: take fonce flour, and stir it into the butter till it is quite thick and brown (but take care it do not burn.) stir in it half a pound of lump-fugar beat fine, and pour in as much red wine as will make it of the thickness of a ragoo; squeeze in the juice of a lemon, give it a boil up, and pour it over the venison. Do not garnish the dish, but send it to table.

To boil a Haunch or Neck of Venison.

LAY it in falt for a week, then boil it in a cloth well floured: for every pound of venifon allow a quarter of an hour for the boiling. For fauce you must boil some cauliflowers, pulled into little sprigs, in milk and water, some fine white cabbage, some turnips cut into dice, with fome beet-root cut into long narrow pieces, about an inch and a half long, and half an inch thick: lay a sprig of caulislower, and some of the turnips mashed with some cream and a little butter; let your cabbage be boiled, and then beat in a fauce-pan with a piece of butter and falt, lay that next the cauliflower, then the turnips, then cabbage, and foon till the dish is full; place the beet-root here and there, just as you fancy; it looks very pretty, and is a fine diffi. Have a little inclted butter in a cup, if wanted.

Note, a leg of mutton cut venison fashion, and dressed the same way, is a pretty dish: or a fine neck, with the forag cut off. This eats well boiled, or hashed, with gravy, and sweet sauce, next day.

To dress POULTRY.

To roast a Turkey.

THE best way to roast a turkey is to loosen the fkin on the breast of the turkey, and fill it with forcemeat, made thus: take a quarter of a pound of beeffuet, as many crumbs of bread, a little lemon-peel, an anchovy, forne nutmeg, pepper, parfley, and a little thyme. Chop and beat them all well together, mix then with the volk of an egg, and stuff up the breast; when you have no fuet, butter will do : or you may make your force-meat thus; foread bread and butter thin, and grate fome nutneg over it, when you have enough roll it up, and stuff the breast of the turkey; then roast it of a fine brown, but be sure to pin some white paper on the breast till it is near enough. You must have good gravy in the dish, and bread-fauce, made thus: take a good piece of crumb, put it into a pint of water, with a blade or two of mace, two or three cloves, and fome whole pepper. Boil it up five or fix times, then with a spoon take out the spice you had before put in, and then you must pour off the water (you may boil an onion in it if you pleafe;) then beat up the bread with a good piece of butter and a little falt. Or onion fauce made thus: take fome onions, peel them, and cut them into thin flices, and boil them half an hour in milk and water; then drain the water from them, and beat them up with a good piece of butter; fliake a little flour in, and ftir it all together with a little cream, if you have it (or milk will do:) put the fauce into boats, and garnish with lemon.

Another way to make fauce: take half a pint of oyfiers, strain the liquor, and put the oysters with the liquor into a fauce-pan with a blade or two of mace; let them just lump, then pour in a glass of white wine, let it boil once, and thicken it with a piece of butter rolled in flour. Serve this up in a bason by itself, with good gravy in the dish, for every body does not love oyster faucc. This makes a pretty side dish

for supper, or a corner dish of a table for dinner. If you chase it in the dish, add half a pint of gravy to it, and boil it up together. The sauce is good either with boiled or roasted turkeys or sowls; but you may leave the gravy out, adding as much butter as will do for sauce, and garnish with lemon.

Another bread-fauce. Take fome crumbs of bread rubbed through a fine cullender, put to it a pine of milk, a little butter, and fome falt, a few corns of white pepper, and an onion, boil them for fifteen minutes, take out the onion and beat it up well, then

tofs it up, and put in your fauce-boats.

A White Sauce for Fowls or Chickens.

TAKE a little strong veal gravy, with a little white pepper, mace, and falt, boiled in it, have it clear from any skin or fat, as much cream, with a little flour mixed in the cream, and a little mountain wine to your liking, boil it up gently for sive minutes, then strain it over your chickens, or fowls, or in boats.

To make mock Oyster-sauce, either for Turkies or Forels boiled.

FORCE the turkies or fowls as above, and make your fauce thus; take a quarter of a pint of water, an anchovy, a blade or two of mace, a piece of lemon-peel, and five or fix whole pepper corns. Boil these together, then strain them, add as much butter with a little flour as will do for fauce, let it boil, and lay fausages round the fowl or turkey. Garnish with lemon.

To make Musuroom-sauce for white Fowls of all Sorts.

TAKE a quart of fresh mushrooms, well cleaned and washed, cut them in two, put them in a stew-pan with a little butter, a blade of mace, and a little salt, stew it gently for half an hour, then add a pint of cream and the yolks of two eggs beat very well, and keep it stirring till it boils up, then squeeze half a lemon, put it over your sowls, or turkies, or in basons, or in a dish, with a piece of French bread sirst

buttered, then toasted brown, and just dip it in boiling water, put it in the dish, and the mushrooms over.

Mushroom-sauce for white Foruls boiled.

TAKE half a pint of cream, and a quarter of a pound of butter, flir them together one way till it is thick, then add a spoonful of mushroom pickle, pickled mushrooms, or fresh if you have them. Garnish only with lemon.

To make Celery fauce, either for roafted or boiled Fowls, Turkies, Partridges, or any other Game.

TAKE a large bunch of celery, wash and pare it very clean, cut it into little bits, and boil it softly in a little water till it is tender, then add a little beaten mace, some nutmeg, pepper and falt, thickened with a good piece of butter rolled in flour, then boil it up, and pour in your dish.

You may make it with cream thus: boil your celery as above, and add fome mace, nutmeg, a piece of butter as big as a walnut rolled in flour, and half a

pint of cream, boil them all together.

To make brown Celery fauce.

STEW the celery as above, then add mace, nutmeg, pepper, falt, a piece of butter rolled in flour, with a glass of red wine, a spoonful of catchup, and half a pint of good gravy, boil all these together, and pour into the dish. Garnish with lemon.

To slew a Turkey or Forth in Celery-sauce.

YOU may judge according to the largeness of your turkey or sowl, what celeiv or sauce you want. Take a large sowl, put it into a sauce-pan or pot, and put to it one quart of good broth or gravy, a bunch of celery washed clean and cut small, with some mace, cloves, pepper, and all-spice, tied loose in a muslin rag; put in an onion and a sprig of thyme, a little salt and Cayenne pepper; let these stew softly till they are enough, then add a piece of butter rolled in slour; take up your sowl, and pour the sauce over it. An hour will do a large sowl, or a small turkey; but a very large turkey will take two hours to do it softly.

If it is overdone or dry, it is spoiled; but you may be a judge of that, if you look at it now and then. Mind to take out the onion, thyme, and spice before you send it to table.

Note, a neck of veal done this way is very good,

and will take two hours doing.

To make Egg-sauce proper for roasted Chickens.

MELT your butter thick and fine, chop two or three hard boiled eggs fine, put them into a bason, pour the butter over them, and have good gravy in the dish.

Shallot-fauce for roafting Foruls.

TAKE fix shalots chopped fine, put them into a fauce-pan with a gill of gravy, a spoonful of vinegar, some pepper and falt, stew them for a minute; then pour them into your dish, or put it in sauce-boats.

Carrier-fauce.

TAKE a Spanish onion, and cut it in thin slices, put it into a deep plate, take half a pint of boiling water, with a spoonful of vinegar, a little pepper and salt, and pour it over the onion.

Shallot sauce for a Scrag of Mutton boiled.

TAKE two spoonfuls of the liquor the mutton is boiled in, two spoonfuls of vinegar, two or three shalots cut fine, with a little falt; put it into a saucepan, with a piece of butter as big as a walnut, rolled in a little flour; stir it together, and give it a boil. For those who love shalot, it is the prettiest sauce that can be made to a scrag of mutton.

To drefs Livers with Mushroom fauce.

TAKE some pickled or fresh mushrooms cut small; both if you have them; and let the livers be bruised sine, with a good deal of parsley chopped small, a spoonful or two of catchup, a glass of white wine, and as much good gravy as will make sauce enough; thicken it with a piece of butter rolled in slour. This does either for roasted or boiled.

A pretty little Sauce.

TAKE the liver of the fowl, bruise it with a little of the liquor, cut a small lemon-peel sine, melt some good butter, and mix the liver by degrees; give it a boil, and pour it into the dish.

To make Lemon-sauce for boiled Fowls.

TAKE a lemon and pare off the rind, cut it into flices, and take the kernels out, cut it into fquare bits, blanch the liver of the fowl, and chop it fine; mix the lemon and liver together in a boat, and pour fome hot melted butter on it, and fir it up. Boiling of it will make it go to oil.

A German way of dressing Fowls.

TAKE a turkey or fowl, stuff the breast with what force meat you like, and fill the body with roasted chesnuts peeled. Roastit, and have some more roasted chesnuts peeled, put them in half a pint of good gravy, with a little piece of butter rolled in flour: boil these together, with some small turnips and saufages cut in slices, and fried or poiled. Garnish with chesnuts. You may leave the turnips out.

Note, you may dress ducks the same way.

To dress a Turkey or Fowl to perfection.

BONE them, and make a force-meat thus: take the flesh of a fowl, cut it finall, then take a pound of veal, beat it in a mortar, with half a pound of beeffuet, as much crumbs of bread, some mushrooms, trustles, and morels, cut small, a few sweet herbs and parsley, with some nutmeg, pepper, and salt, a little mace beaten, some lemon-peel cut sine; mix all these together with the yolks of two eggs, then fill your turkey, and roast it. This will do for a large turkey, and so in proportion for a sowl. Let your sauce be good gravy, with mushrooms, trustles, and morels in it: then garnish with lemon, and for variety sake you may lard your sowl or turkey.

To stew a Turkey brown.

TAKE your turkey, after it is nicely picked and drawn, fill the ikin of the breaft with force-meat, and

put an anchovy, a shalot, and a little thyme in the belly, lard the breast with bacon, then put a good piece of butter in the flew-pan, flour the turkey, and fry it just of a fine brown; then take it out, and put it into a deep stew-pan, or a little pot, that will just hold it, and put in as much gravy as will barely cover it, a glass of white wine, some whole pepper, mace, two or three cloves, and a little bundle of fweet herbs; cover it close, and stew it for an hour, then take up the turkey, and keep it hot covered by the fire, and boil the fauce to about a pint, strain it off, and the yolks of two eggs, and a piece of butter rolled in flour; stir it till it is thick and then lay your turkey in the dish, and pour your fauce over it. You may have ready fome little French loaves, about the bigness of an egg, cut off the tops and take out the crumb; then fry them of a fine brown, fill them with stewed oysters, lay them round the dish, and garnish with lemon.

To stew a Turkey brown the nice way.

BONE it, and fill it with force-meat made thus: take the flesh of a fowl, half a pound of veal, and the flesh of two pigeons, with a well pickled or dry tongue, peel it, chop it all together, then beat it in a mortar, with the marrow of a beef bone, or a pound of the fat of a loin of veal; feafon with two or three blades of mace, two or three cloves, and half a nutmeg dried at a good distance from the fire, and pounded, with a little pepper and falt; mix all thefe well together, fill your turkey, fry them of a fine brown, and put it into a little pot that will just hold it; lay four or five skewers at the bottom of the pot, to keep the turkey from flicking; put in a quart of good beef and yeal gravy, wherein was boiled spice and sweet herbs, cover it close, and let it stow halfan hour; then put in a glass of white wine, one spoonful of catchup, a large spoonful of pickled mustirooms, and a few fresh ones, it you have them, a few truffles and morels, a piece of butter as big as a walnut, rolled in flour; cover close, and let it flew half an hour longer; get the little French rolls ready

fried, take some oysters, and strain the liquor from them, then put the oysters and liquor into a saucepan, with a blade of mace, a little white-wine, and a piece of butter rolled in flour; let them stew till it is thick, then sill the loaves, lay the turkey in the dish, and pour the sauce over it. If there is any fat on the gravy, take it off, and leave the loaves on each side of the turkey. Garnish with lemon when you have no loaves, and take oysters dipped in butter and fried.

Note, the same will do for any white fowl.

A Fowl à la Braise.

TRUSS your fowl with the legs turned into the belly, feafon it both infide and out with beaten mace. nutmeg, pepper, and falt, lay a layer of bacon at the bottom of a deep stew-pan, then a layer of veal, and afterwards the fowl, then put in an onion, two or three cloves fluck in a little bundle of fweet herbs, with a piece of carrot, then put at the top a layer of bacon, another of veal, and a third of beef, coverit close, and let it stand over the fire for two or three minutes, then pour in a pint of broth, or hot water; cover it close, and let it flew an hour; afterwards take up vour fowl, strain the fauce, and after you have skimmed off the fat, boil it down till it is of a glaze, then put it over the fowl. You may add just what you please to the sauce. A ragoo of sweet-breads, cock'scombs, truffles, and morels, or mushrooms, with forcemeat balls, look very pretty, or any of the fauces above.

To Force a Fowl.

TAKE a good fowl, pick and draw it, shit the skin down the back, and take the sless from the bones; mince it very small, and mix it with one pound of beef suer shred, a pint of large oysters chopped, two anchovies, a shalot, a little grated bread, and some sweet herbs; shred all these very well, mix them together, and make it up with the volks of eggs; then turn all these ingredients on the bones again, and draw the skin over again; then sew up the back, and

either boil the fowl in a bladder an hour and a quarter, or roast it, then stew some more oysters in gravy, bruise in a little of your force-meat, mix it up with a little fresh butter, and a very little flour, then give it a boil, lay your sowl in the dish, and pour the sauce over it, garnishing with lemon.

To roast a Forol with Chesnuts.

FIRST take some chesnuts, roast them very carefully, fo as not to burn them, take off the skin and peel them; take about a dozen of them cut small, and bruife them in a mortar, parboil the liver of the fowl, bruife it, cut about a quarter of a pound of ham or bacon, and pound it, then mix them all together, with a good deal of parfley chopped small, a little sweet herbs, some mace, pepper, salt, and nutmeg, mix these together and put into your fowl, and roast it. The best way of doing it is to tie the neck, and hang it up by the legs to roast with a string, and baste it with butter. For sauce, take the rest of the chesnuts peeled and skinned, put them into some good gravy, with a little white wine, and thicken it with a piece of butter rolled in flour, then take up your fowl, lay it in the dish, and pour in the sauce. Garnish with lemon.

Pullets à la Sainte Menelioui.

AFTER having truffed the legs in the body, flit them along the back, spread them open on a table, take out the thigh-bones, and beat them with a rolling-pin, then season them with pepper, falt, mace, nut-meg, and sweet herbs, after that take a pound and a half of veal, cut it into thin slices, and lay it in a stew-pan of a convenient size, to stew the pullets in, cover it, and set it over a stove or slow fire, and when it begins to cleave to the pan, stir in a little slour, shake the pan about till it be a little brown; then pour in as much broth as will stew the sowls, stir it toget er, put in a little whole pepper, an onion, and a little piece of bacon or ham; then say in your sowls, cover them close, and let them stew half an hour; then take them out, say them on the gridiron to brown

on the inside, then lay them before the fire to do on the outside, strew them over with the yolk of an egg, some crumbs of bread, and baste them with a little butter, let them be of a fine brown, and boil the gravy till there is about enough for sauce, strain it, put a few mushrooms in, and a little piece of butter rolled in flour, lay the pullets in the dish, and pour in the sauce. Garnish with lemon.

Note, you may brown them in an oven, or fry

them, which you pleafe.

Chicken Surprize.

IF a small dish, one large fowl will do; roast it, and take the lean from the bone: cut it in thin flices, about an inch long, tofs it up with fix or feven fpoonfuls of cream, and a piece of butter rolled in flour, as big as a walnut. Boil it up and fet it to cool, then cut fix or feven thin flices of bacon round, place them in a petty-pan, and put fome force-meat on each fide, work them up in form of a French roll, with a raw egg in your hand, leaving a hollow place in the middle, put in your fowl, and cover them with fome of the same sorce-meat, rubbing them smooth with your hand and a raw egg, make them of the height and bigness of a French roll, and throw a little fine grated bread over them. Bake them three quarters of an hour, in a gentle oven, or under a baking cover, till they are come to a fine brown, and place them on your mazarine, that they may not touch one another, but place them fo that they may not fall flat in the baking, or you may form them on your table with a broad kitchen knife, and place them on the thing you intend to bake them on. You may put the leg of a chicken into one of the loaves you intend for the middle. Let your fauce be gravy, thickened with butter and a little juice of lemon. This is a pretty fide-diffi for a first courfe, summer or winter, if you can get them.

Mutton Chops in Difguife.

TAKE as many mutton-chops as you want, rub them with pepper, falt, nutmeg, and a little parfley;

roll each chop in half a sheet of white paper, well buttered on the infide, and rolled on each end close. Have fome hog's lard, or beef-dripping, boiling in a flew-pan; put in the fleaks, fry them of a fine brown, lay them in your dish, and garnish with fried parsley; throw some all over, have a little good gravy in a cup; but take great care you do not break the paper, nor have any fat in the dish; but let them be well drained.

Chickens roafted with Force-meat and Cucumbers.

TAKE two chickens, drefs them very neatly, break the breast bone; and make force-meat thus: take the flesh of a fowl, and of two pigeons, with some slices of ham or bacon; chop them all well together, take the crumb of a penny loaf 10aked in milk and boiled; then fet to cool; when it is cool mix all together; feafon it with beaten mace, nutmeg, pepper, and a little falt, a very little thyme, fome parfley, and a little lemon-peel, with the yolks of two eggs; then fill your fowls, fpit them, and tie them at both ends; after you have papered the breast, take four cucumbers, cut them in two, and lay them in falt and water two or three hours before; then dry them, and fill them with some of the force-meat (which you must take care to fave,) and tie them with a pack-thread; flour them, and fry them of a fine brown; when your chickens are enough, lay them in the difh, and untie your cucumbers; but take care the meat do not come out; then lay them round the chickens, with the flat fide downwards, and the narrow end upwards. You must have fome rich fried gravy, and put into the difh: then garnish with lemon.

Note, one large fowl done this way, with the cucumbers laid round it, looks pretty, and is a very

good diffi.

Chickens à la Braise.

YOU must take a couple of fine chickens, lard them and feafon them with pepper, falt and mace, then lay a layer of veal in the bottom of a deep stewpan, with a flice or two of bacon, an onion cut to

pieces, a piece of carrot, and a laver of beef, then lay in the chickens with the breasts downward, and a bundle of sweet herbs, after that, a layer of beef, and put in a quart of broth or water, cover it close, let it flew very foftly for an hour, after it begins to simmer. In the mean time, get ready a ragoo thus: take a good veal sweetbread, or two, cut them small, fet them or the fire, with a very little brothor water, a few cock's. combs, truffles, and morels, cut small, with an oxpalate, if you have it; stew them all together till they are enough, and when your chickens are done, take them up, and keep them hot, then strain the liquor they are stewed in, skim the fat off, and pour into your ragoo, add a glass of red wine, a spoonful of catchup, and a few mushrooms, then boil all together with a few artichoke bottoms cut in four, and asparagus-tops. If your fauce is not thick enough, take a little piece of butter rolled in flour, and when enough lay your chickens in the dish, and pour the ragoo over them. Garnish with lemon.

Or you may make your fauce thus: take the gravy the fowls were stewed in, strain it, skim off the fat, have ready half a pint of oysters, with the liquor strained, put them to your gravy with a glass of white wine, a good piece of butter rolled in flour, then boil them all together, and pour over your fowls. Gar-

To marinate Foruls.

nish with lemon.

TAKE a fine large fowl or turkey, raife the skin from the breast-bone with your singer, then take a yeal sweetbread and cut it small, a few oysters, a few mushrooms, an anchovy, some pepper, a little nutmeg, some lemon-peel, and a little thynic; enop all together small, and mix it with the voik of an egg, stuff it in between the skin and the stess, but take great care you do not break the skin, and then sufficiently what oysters you please into the look of the sowl. You may lard the breast of the sowl with lacon, if you chuse it. Piper the breast of the sowl with lacon, if you chuse it. Piper the breast of the sowl with lacon, if you chuse it. Piper the breast of the sowl with lacon, if you chuse it. Piper the breast of the sowl with lacon, if you chuse it. Piper the breast of the sowl with lacon, if you chuse it. Piper the breast of the sowl with lacon, if you chuse it. Piper the breast of the sowl with lacon, if you chuse it. Piper the breast of the sowl with lacon, if you chuse it. Piper the breast of the sowl with lacon, if you chuse it. Piper the breast of the sowl with lacon, if you chuse it. Piper the breast of the sowl with lacon.

To broil Chickens.

SLIT them down the back, and feafon them with pepper and falt, lay them on a very clear fire, and at a great distance. Let the inside lie next the fire till it is above half done; then turn them, and take care the fleshy side do not burn, and let them be of a fine brown. Let your fauce be good gravy, with mushrooms, and garnish with lemon and the livers broiled, the gizzards cut, slassed, and broiled with pepper and falt.

Or this fauce: take a handful of forrel dipped in boiling water, drain it, and have ready half a pint of good gravy, a shalot shred small, and some parsley boiled very green; thicken it with a piece of butter rolled in flour, and add a glass of red wine, then lay your forrel in heaps round the fowls, and pour the fauce over them. Garnish with lemon.

Note, you may make just what fauce you fancy.

Pulled Chickens.

TAKE three chickens, boil them just fit for eating, but not too much: when they are boiled enough, flay all the skin off, and take the white flesh off the bones, pull it into pieces about as large as a large quill, and half as long as your finger. Have ready a quarter of a pint of good cream, and a piece of fresh butterabout as big as an egg; stir them together till the butter is all melted, and then put in your chickens with the gravy that came from them; give them two or three tosses round on the fire, put them into a dish, and fend them up hot.

Note, the legs, pinions, and rump must be peppered and salted, done over with the yolk of an egg and bread crumbs, and broiled on a clear fire; put the white meat, with the rump, in the middle, and the

legs and pinions round.

A pretty way of Serving Chickens.

TAKE two fine chickens, half boil them, then take them up in a pewter, or filver dish, if you have one, cut up your fowls, and feparate all the jointbones one from another, and then take out the breastbones. If there is not liquor enough from the fowls, add a few spoonfuls of the water they were boiled in, put in a blade of mace, and a little salt; cover it close with another dish; set it over a stove, or chassing dish of coals; let it stew till the chickens are enough, and then send them hot to table in the same dish they were stewed in.

Note. This is a pretty dish for any sick person, or a lying-in-lady. For change it is better than butter,

and the fauce is very agreeable and pretty.

N. B. You may do rabbits, partridges, or moorgame this way.

Chickens Chiringrate.

CUT off their feet, break the breast-bone flat with a rolling-pin; but take care you do not break the skin; flour them, fry them of a fine brown in butter, then drain all the fat out of the pan, but leave the chickens in. Lay a pound of gravy-beef, cut very thin, over your chickens, and a piece of veal cut very thin, a little mace, two or three cloves, fome whole pepper, an onion, a little bundle of sweet-herbs, and a piece of carrot, and then pour in a quart of boiling water; cover it close, let it stew for a quarter of an hour; then take out the chickens and keep them hot; let the gravy boil till it is quite rich and good; then strain it off and put it into your pan again, with two spoonfuls of red wine and a few mushrooms; put in your chickens to heat, then take them up, lay them into your dish, and pour sauce over them. Garnish with lemon, and a few slices of cold ham broiled.

Note. You may fill your chickens with force-meat, and lard them with bacon, and add truffles and morels and fweet-breads, cut finall; but then it will be a ve-

ry high diffi.

Chicken's boiled with Bacon and Celery.

BOIL two chickens very white in a pot by themfelves, and a piece of ham, or good thick bacon; boil two bunches of celery render; then cut them about two inches long, all the white part; put it into a fauce-pan, with half a pint of cream, a piece of butter rolled in flour, and fome pepper and falt; fet it on the fire, and shake it often: when it is thick and fine, lay your chickens in the dish, and pour your sauce in the middle, that the celery may lie between the fowls; and garnish the dish all round with slices of ham or bacon.

Note, if you have cold ham in the house, that, cut into slices and broiled, does full as well, or better, to lay round the dish.

Chickens with Tengues. A good Dift for a great deal of Company.

TAKE fix small chickens, boiled very white, fix hogs tongues boiled and peeled, a cauliflower boiled very white in milk and water whole, and a good deal of spinach boiled green; then lay your cauliflower in the middle, the chickens close all round, and the tongues round them with the roots outward, and the spinach in little heaps between the tongues. Garnish with little pieces of bacon toasted, and lay a little piece on each of the tongues.

Scotch Chickens.

FIRST wash your chickens, dry them in a clean cloth, and singe them; then cut them into quarters; put them into a stew-pan or sauce-pan, and just cover them with water; put in a blade or two of mace, and a little bundle of parsley; cover them close, and let them stew half an hour; then chop half a handful of clean washed parsley, and throw in, and have ready six eggs, whites and all, heat fine. Let your liquor boil up, and pour the eggs all over them as it boils; then send all together hot in a deep dish, but take out the bundle of parsley sirft. You must be sure to skim them well before you put in your mace, and the broth will be fine and clear.

Note. This is also a very pretty dish for sick people; but the Scotch gentlemen are very fond of it.

To Rew Chickens the Dutch way.

TAKE two chickens, truss them as for boiling; beat fine six cloves, and sour blades of mace, a handful of parsley shred sine, some pepper and salt; mix all together, and put into the inside of your chickens; singe them and sour them, put them into a stew-pan, clarify as much butter as will cover them, stew them gently one hour, put them into a china bowl with the butter, and send them up hot.

To sterv Chickens.

TAKE two chickens, cut them into quarters, washithem clean, and then put them into a sauce-pan; put to them a quarter of a pint of water, half a pint of red wine, some mace, pepper, a bundle of sweet herbs, an onion, and a few raspings, cover them close, let them stew half an hour, then take a piece of butter about as big as an egg, rolled in flour, put in, and cover it close for five or six minutes, shake the sauce-pan about, then take out the sweet herbs and onion. You may take the yolks of two eggs, beat and mixed with them, if you do not like it, leave them out. Garnish with lemon.

Ducks Alamode.

TAKE two fine ducks, cut them into quarters, fry them in butter a little brown; then pour out all the fat, and throw a little flour over them, and half a pint of good gravy, a quarter of a pint of red wine, two shalots, an anchovy, and a bundle of sweet herbs; cover them close, and let them shew a quarter of an hour, take out the herbs, skim off the fat, and let your sauce be as thick as cream, send it to table and garnish with lemon.

To drefs a Wild Duck the best way.

FIRST half roast it, then lay it in a dish, carve it, but leave the joints hanging together, throw a little pepper and salt, and squeeze the juice of a lemon over it, turn it on the breast, and press it hard with a plate, and add to its own gravy two or three spoonfuls of good gravy, cover it elose with another

dish, and set it over a stove ten minutes; then send it to table hot in the dish it was done in, and garnish with lemon. You may add a little red wine, and a shalot cut small, if you like it; but it is apt to make the duck eat hard, unless you first heat the wine, and pour it in just as it is done.

Another way to dress a Wild Duck.

TAKE a wild duck, put some pepper and salt in the inside, and half roast it; have ready the following sauce; a gill of good gravy, and a gill of red wine; put it in a stew-pan, with three or sour shalots cut sine; boil it up; then cut the duck in small pieces, and put it in with a little Cayenne pepper and salt; be careful to put in all the gravy that comes from the duck; simmer it for three minutes, and squeeze in a Seville orange; if no orange, a lemon; put in the dish, and garnish with lemon.

To boil a Duck or Rabbit with Onions.

BOIL your duck, or rabbit, in a good deal of water; be fure to skim your water: for there will always arife a foum, which if it boils down, will difcolour your fowls, &c. They will take about half an hour boiling. For fauce, your onions must be peeled and throw them into water as you peel them: then cut them into thin flices, boil them in milk and water, and skim the liquor. Half an hour will boil them. Throw them into a clean fieve to drain; chop them and rub them through a cullender; put them into a sauce-pan, shake in a little flour; put to them two or three spoonfuls of cream, a good piece of butter; stew all together over the fire till they are thick and fine; lay the duck or rabbit in the diffi, and pour the fauce all over: if a rabbit, you must pluck out the jaw-bones, and slick one in each eye, the small end inwards.

Or you may make this fauce for change: take one large onion, cut it small, half a handful of parsley clean washed and picked, chop it small, a lettuce cut small, a quarter of a pint of good gravy, a good piece of butter rolled in a little slour; add a little juice of

lemon, a little pepper and falt; let all flew together for half an hour; then add two spoonfuls of red wine. This sauce is most proper for a duck; lay your duck in the dish, and pour your sauce over it.

To dress a Duck with Green Peas.

PUT a deep-stew-pan over the fire, with a piece of fresh butter; finge your duck and flour it, turn it in the pan two or three minutes; then pour out all the fat, but let the duck remain in the pan; put it to a pint of good gravy, a pint of peas, two lettuces cut fmall, a small bundle of sweet herbs, a little pepper and falt; cover them close, and let them stew for half an hour; now and then give the pan a shake; when they are just done, grate in a little nutmeg, and put in a very little beaten mace, and thicken it either with a piece of butter rolled in flour, or the yolk of an egg beat up with two or three spoonfuls of cream; flake it all together for three or four minutes, take out the fweet herbs, lay the duck in the dish, and pour the fauce over it. You may garnish with boiled mint chopped, or let it alone.

To drefs a Duck with Cucumbers.

TAKE three or four cucumbers, pare them, take out the feeds, cut them into little pieces, lay them in vinegar for two or three hours before, with two large onions peeled and fliced; then do your ducks as above; then take the duck out, and put in the cucumbers and onions, first drain them in a cloth, let them be a little brown; shake a little flour over them. In the mean time let your duck be stewing in the sauce-pan with a pint of gravy, for a quarter of an hour; then add to it the cucumbers and onions, with pepper and salt to your palate, a good piece of butter rolled in flour, and two or three spoonfuls of red wine; shake all together, and let it she w for eight or ten minutes; then take up your duck, and pour the sauce over it.

Or you may roast your duck, and make this fauce, and pour over it; but then half a pint of gravy will

be enough.

To dress a Duck à la Braise.

TAKE a duck, lard it with little pieces of bacon. feafon it infide and out with pepper and falt; lay a layer of bacon, cut thin, in the bottom of a stewpan, and then a layer of lean beef, cut thin; then lay your duck with fome carrot, an onion, a little bundle of fweet herbs, a blade or two of mace, and a thin layer of beef over the duck; cover it close, and fet it over a flow fire for eight or ten minutes; then take off the cover and shake in a little flour, give the pan a shake, pour in a pint of small broth, or boiling water: give the pan a shake or two, cover it close again, and let it stew half an hour; then take off the cover, take out the duck, and keep it hot; let the sauce boil till there is about a quarter of a pint, or a little better; then strain it, and put it into the stewpan again, with a glass of red wine; put in your duck, shake the pan, and let it stew four or five minutes; then lay your duck in the dift, and pour the fauce over it, and garnish with lemon. If you love your duck very high, you may fill it with the following ingredients; take a veal sweetbread, cut it in eight or ten pieces, a few truffles, some oysters, a few sweet herbs and parsley chopped fine, a little pepper, salt, and beaten mace: fill your duck with the above ingredients, tie both ends tight, and drefs as above; Or you may fill it with force-meat made thus: take a little piece of veal, take all the skin and fat off, beat it in a mortar, with as much fuet, and an equal quantity or crumbs of bread, a few sweet herbs, some parsley chopped, a little lemon-peel, pepper, salt, beaten mace, and nutmeg, and mix it up with the volk of an egg.

You may flew an ox's palate tender and cut it into pieces, with fome articlioke-bottoms cut into four and toffed up in the fauce. You may lard your duck or let it alone, just as you please: for my part I think

it is best without.

To boil Ducks the French way.

Let your ducks be larded, and half roasted; then take them off the spit, put them into a large earthen pipkin, with half a pint of red wine, and a pint of good gravy, some chesnuts, first roasted and peeled, half a pint of large oysters, the liquor strained, and the beards taken off, two or three little onions minced small, a very little stripped thyme, mace, pepper, and a little ginger beat fine; cover it close and let them stew half an hour over a slow fire, and the crust of a French roll grated when you put in your gravy and wine. When they are enough, take them up, and pour the sauce over them.

To drefs a Goose with Onions or Cabbage.

SALT the goofe for a week, then boil it. It will take an hour. You may either make onion-fauce, as we do for ducks, or cabbage boiled, chopped, and flewed in butter, with a little pepper and falt; lay the goofe in the dish, and pour the fauce over it. It eats very good with either.

Directions for roafting a Goofe.

TAKE fome fage, wash and pick it clean, and an onion; chop them very fine, with some pepper and salt, and put them into the belly; let your goose be clean picked, and wipe it dry with a dry cloth, inside and out; put it down to the fire, and roast it brown; one hour will roast a large goose, three quarters of an hour, a small one. Serve it in your dish with some brown gravy, apple-sauce in a boat, and some gravy in another.

A Green Goofe.

NEVER put any thing but a little pepper and falt, unless desired: put gravy in the dish, and green sauce in a boat, made thus: take half a pint of the juice of sorrel; if no forrel, spinach juice: have ready a cullis of yeal broth, about half a pint, some sugar, the juice of an orange or lemon; boil it up for sive or six minutes, then put your sorrel juice in, and just boil it up. Be careful to keep it stirring all the time, or it will curdle; then put it in your boat.

To dry a Goofe.

GET a fat goose, take a handful of common sait, a quarter of an ounce of falt-petre, a quarter of a pound of coarfe fugar, mix all together, and rub your goofe very well; let it lie in this pickle a fortnight, turning and rubbing it every day, then roll it in bran, and hang it up in a chimney where wood-smoke is, for a week. If you have not that conveniency, send it to the baker's: the smoke of the oven will dry it: or you may hang it in your own chimney, not too near the fire, but make a fire under it, and lay horse-dung and faw-dust on it, and that will smother and smokedry it; when it is well dried keep it in a dry place; you may keep it two or three months, or more; when you boil it put in a good deal of water, and be fure to skim it well.

Note, You may boil turnips, or cabbage, boiled and stewed in butter, or onion-fauce.

To dress a Goose in Ragoo.

FLAT the breast down with a cleaver, then press it down with your hand, skin it, dip it into scalding water, let it be cold, lard it with bacon, season it well with pepper, falt, and a little beaten mace, then flour it all over, take a pound of good beef-fuet cut small, put it into a deep stew-pan, let it be melted, then put in your goose, let it be brown on both fides; when it is brown put in a quart of boiling gravy, an onion or two, a bundle of sweet herbs, a bay leaf, some whole pepper, and a few cloves, cover it close, and let it ftew fostly till it is tender. About an hour will do it if small, if a large one, an hour and a half. In the mean time make a ragoo: boil some turnips almost enough, fome carrots and onions quite enough : cut your turnips and carrots the fame as for a harrico of mutton, put them into a sauce-pan with half a pint of good beef gravy, a little pepper and falt, a piece of butter rolled in flour, and let this stew all together a quarter of an hour. Take the goofe and drain it well; then lay it in the dish, and pour the ragoo over

Where the onion is disliked, leave it out. You may add cabbage boiled and chopped finall.

A Goofe Alamode.

TAKE a large fine goose, pick it clean, skin it, bone it nicely, take the fat.off; then take a dried tongue, boil it, and peel it, take a fowl and do it in the same manner as the goose, season it with pepper, falt, and beaten mace, roll it round the tongue, feafon the goose with the same, put the tongue and fowl in the goose, put it into a little pot that will just hold it; put to it two quarts of beef gravy, a bundle of sweet herbs and an onion; put some flices of ham, or good bacon, between the fowl or goofe, cover it close, and let it stew an hour over a good fire; when it begins to boil let it do very fostly; then take up your goose, and skim off all the fat; strain it, put in a glass of red wine, two spoonfuls of catchup, a veal sweetbread cut small, some truffles, morels, and mushrooms, a piece of butter rolled in flour, and some pepper and falt, if wanted; put in the goose again, cover it close, and let it stew half an hour longer; then take it up, and pour the ragoo over. Garnish with lemon.

Note, This is a very fine dist. You must mind to fave the bones of the goofe and fowl, and put them into the gravy when it is first set on; and it will be better if you roll some beef-marrow between the tongue and the fowl, and between the fowl and goofe, it will make them mellow and eat fine. You may add fix or feven yolks of hard eggs whole in the disti; they are a pretty addition. Take care to skim off the

fat.

The best method to bone a goose or fowl of any fort, is to begin at the breast, and take all off the bones without cutting the back : for when it is fewed up, and you come to stew it, it generally bursts in the back, and spoils the shape of it.

To feer Giblets.

LET them be nicely fealded and picked, cut the pinions in two: cut the head, and the neck, and legs in two, and the gizzards in four; wash them very

clean, put them into a stew-pan or soup-pot, with three pounds of scrag of yeal, just cover them with water; let them boil up, take all the scum clean off; then put three onions, two turnips, one carrot, a little thyme and parsley, stew them till they are tender, strain them through a sieve, wast the giblets clean with some warm water out of the herbs, &c.; then take a piece of butter as big as a large walnut, put it in a stew-pan, melt it, put in a large spoonful of flour, keep it stirring till it is smooth; then put in your broth and giblets, stew them for a quarter of an hour; season with falt: or you may add a gill of Lisbon wine and just before you ferve them up, chop a handful of green parsley and put in; give them a boil up, and serve in a tureen, or soup-dish.

N. B. Three pair will make a handsome tureen

full.

To make Giblets à la Turtle.

Let three pair of giblets be done as before (well cleaned) put them into your stew-pan, with four pounds of scrag of veal, and two pounds of lean beef, covered with water; let them boil up, and skim them very clean; then put in fix cloves, four blades of mace, eight corns of all-spice, beat very fine, some basil, sweet marjoram, winter-savory, and a little thyme chopped very fine, three onions, two turneps, and one carrot; stew them till tender, then strain them through a fieve, and wash them clean out of the herbs in some warm water; then take a piece of butter, put it in your stew-pan, melt it, and put in as much flour as will thicken it, stir it till it is smooth, then put your liquor in, and keep stirring it all the time you pour it in, or elfe it will go into lumps, which, if it happens, you must strain it through a fieve; then put in a pint of Madeira wine, some pepper and falt, and some Cayenne pepper; stew it for ten minutes, then put in your giblets, add the juice of a lemon, and stew them fifteen minutes; then ferve them in a tureen. You may put in fome egg-balls, made thus: boil fix eggs hard, take out the

yolks, put them in a mortar, and beat them, throw in a spoonful of flour, and the yolk of a raw egg, beat them together till smooth; then roll them in little balls, and feald them in boiling water, and just before you ferve the giblets up, put them in.

N. B. Never put your livers in at first, but boil

them in a fauce-pan of water by themselves.

To roaft Pigeons.

FILL them with parfley, clean washed and chopped, and some pepper and salt rolled in butter; fill the bellies, tie the neck end close, fo that nothing can run out, put a skewer through the legs, and have a little iron on purpose, with fix hooks to it, and on each hook hang a pigeon; fasten one end of the string to the chimney, and the other end-to the iron (this is what we call the poor man's spit,) flour them, baste them with butter, and turn them gently for fear of hitting the bars. They will roast nicely, and be full of gravy. Take care how you take them off, not to lose any of the liquor. You may melt a very little butter, and put into the dish. Your pigeons ought to bequite fresh, and not too much done. This is by much the best way of doing them, for then they will swim in their own gravy, and a very little melted butter will do.

N. B. You may spit them on a long small spit, only tie both ends close; and send parsley and butter

in one boat, and gravy in another.

When you roast them on a spit, all the gravy runs out; or if you stuff them and broil them whole, you cannot fave the gravy fo well; though they will be very good with parfley and butter in the diffi, or split and broiled, with pepper and falt.

To boil Pigcons.

BOIL them by themselves, for fisteen minutes; then boil a handsome square piece of bacon and lay in the middle; stew some spinach to lay round; and lay the pigeons on the spinach. Garnish your dish with parsley, laid in a plate before the fire to crisp. Or you may lay one pigeon in the middle, and the rest round, and the spinach between each pigeon, and a slice of bacon on each pigeon. Garnish with slices of bacon, and melted butter in a cup.

To à la daub Pigeons.

TAKE a large fauce pan, lay a layer of bacon, then a layer of veal, a layer of coarfe beef, and another little layer of veal, about a pound of veal, and a pound of beef cut very thin, a piece of carrot, a bundle of fweet herbs, an onion, fome black and white pepper, a blade or two of mace, four or five cloves. Cover the sauce-pan close, set it over a slow fire, draw it till it is brown, to make the gravy of a fine light brown; then put in a quart of boiling water, and let it ftew till the gravy is quite rich and good; then strain it off, and skim off all the fat. In the mean time stuff the bellies of the pigeons with force-meat, made thus: take a pound of veal, a pound of beef-suet, beat both in a mortar fine, an equal quantity of crumbs of bread, some pepper, salt, nutmeg, beaten mace, a little lemon peel cut fmall, some parsley cut small, and a very little thyme stripped; mix all together with the yolks of two eggs, fill the pigcons and flat the breasts down, flour them and fry them in fresh butter, a little brown; then pour the fat clean out of the pan, and put the gravy to the pigeons, cover them close, and let them stew a quarter of an hour, or till you think they are quite enough; then take them up, lay them in a disti, and pour in your sauce: on each pigeon lay a bay leaf, and on the leaf a flice of bacon. You may garnish with a lemon notched, or let it alone.

Note, You may leave out the stuffing, they will be very rich and good without it, and it is the best way of dressing them for a fine made dish.

Pigeons au Poire.

MAKE a good-force-meat as above, cut off the feet quite, stuff them in the shape of a pear, roll them in the yolk of an egg, and then in crumbs of bread, slick the leg at the top, and butter a dish to

lay them in; then fend them to an oven to bake, but do not let them touch each other. When they are enough, lay them in a dish, and pour in good gravy thickened with the yolk of an egg, or butter rolled in flour; do not pour your gravy over the pigeons. You may garnish with lemon. It is a pretty genteel dish: or, for change, lay one pigeon in the middle, the rest round, and stewed spinach between; poachedeggs on the spinach. Garnish with notched lemon and orange, cut into quarters, and have melted butter in hoats.

Or thus: bone your pigeons, and stuff them with force-meat; make them in the shape of a pear, with one foot stuck at the small end, to appear like the stalk of a pear, rub them over with the yolk of an egg, and ftrew some crumbs of bread on; fry them in a pan of good dripping a nice light brown; put them in a drainer to drain all the fat off, then put them in a stew-pan with a pint of gravy, a gill of white wine, an onion fluck with cloves, cover them close, and flew them for half an hour, take them out, ikim off all the fat, and take out the onion, put in some butterrolled in flour, a spoonful of catchup, the same of browning, fome truffles and morels, pickled mushrooms, two artichoke bottoms cut in fix pieces each, a little falt and Cayenne pepper, the jnice of half a lemon; stew it five minutes, put in your pigeons, and make them hot, put them in your dish, and pour the fauce over them. Garnish with fried force-meat balls, or with a lemon cut in quarters.

Pigeons Stoved.

TAKE a small cabbage lettuce, just cut out the heart, and make a sorce-meat as before, only chop the heart of the cabbage and mix with it: then sill up the place, and tie it across with a packthread; fry it of a light brown in fresh butter, pour out all the sat, lay the pigeons round, stat them with your hand, season them a luttle with pepper, salt, and beaten mace (take great care not to put too much salt,) pour in half a pint of Rhenish wine, cover it close, and let it stew about sive or six minutes; then put in half a pint

of good gravy, cover them close, and let them stew half an hour. Take a good piece of butter rolled in stour, shake it in; when it is fine and thick take it up, untie it, lay the lettuce in the middle, and the pigeons round; squeeze in a little lemon juice, and pour the sauce all over them. Stew a little lettuce, and cut it into pieces for garnish, with pickled red cabbage.

Note. Or for change, you may stuff your pigeons with the same force-meat, and cut two cabbage-lettuces into quarters, and sew it as above; so lay the lettuce between each pigeon, and one in the middle, with the lettuce round it, and pour the sauce all over

them.

Pigeons Surtout ..

FORCE your pigeons as above, then lay a flice of bacon on the breast, and a slice of veal beat with the back of a knife, and seasoned with mace, pepper and salt, tie it on with a small packthread, or two little sine skewers are better; spit them on a fine bird-spit, roast them and baste them with a piece of butter, then with the yolk of an egg, and then baste them again with crumbs of bread, a little nutmeg and sweet herbs; when enough lay them in your dish, have good gravy ready, with trussless, morels, and mushrooms, to pour into your dish. Garnish with lemon.

Pigeons Compote. .

TAKE fix young pigeons and skewer them as for boiling: make a force-meat thus: grate the crumber of a penny-loaf, half a pound of fat bacon, shred some sweet herbs and parsley fine, two shalots, or a little onion, a little lemon-peel, a little grated nutmeg, season it with pepper and salt, and mix it up with the yolk of two eggs, put it into the craws and bellies, lard them down the breast, and fry them brown with a little butter, then put them in a stewpan, with a pint of strong brown gravy, a gill of white-wine; stew them three quarters of an hour, thicken it with a little butter rolled in flour, season.

with falt and Cayenne pepper, put the pigeons in the dish, and strain the gravy over them. Lay some hot force-meat balls round them and send them up hot.

A French Pupton of Pigeons.

TAKE favoury force-meat rolled out like paste, put it in a butter dish, lay a layer of very thin bacon, squab pigeons, sliced sweetbread, asparagus tops, mushrooms, cocks combs, a palate boiled tender and cut into pieces, and the yolks of hard eggs; make another force-meat and lay over like a pye, bake it; and when enough turn it into a dish, and pour gravy round it.

Pigeons boiled with Rice.

TAKE fix pigeons, stuff their bellies with parsler, pepper, and falt, rolled in a very little piece of butter, put them into a quart of mutton broth, with a little beaten mace, a bundle of fweet herbs, and an onion; cover them close, and let them boil a full quarter of an hour: then take out the onion and fweet herbs, and take a good piece of butter rolled in flour, put it in and give it a thake, feafon it with falt, if it wants it, then have ready half a pound of rice boiled tender in milk; when it begins to be thick (but take care it Joes not burn,) take the yolks of two or three eggs, beat them up with two or three spoonfuls of cream, and a little nutmeg; stir it together till it is quite thick; then take up the pigeons and lay them in a dish; pour the gravy to the rice, stir all together and pour over the pigeons. Garnish with hard eggs cut into quarters.

Pigeons transmogrified.

TAKE your pigeons, season them with pepper and salt, take a large piece of butter, make a pust-paste, and roll each pigeon in a piece of paste; tie them in a cloth, so that the paste do not break, boil them in a good deal of water. They will take an hour and a half boiling, untie them carefully that they do not break; lay them in the dish, and you may pour a little good gravy in the dish. They will eat exceedingly

good and nice, and will yield fauce enough of a very agreeable relish.

Pigeons in Fricando.

AFTER having trusted your pigeons with their legs in their bodies, divide them in two, and lard them with bacon; then lay them in a stew-pan with the larded side downwards, and two whole leeks cut sinall two ladlefuls of mutton broth, or veal gravy; cover them close over a very slow fire, and when they are enough make your fire very brisk, to waste away what liquor remains; when they are a fine brown take them up and pour out all the fat that is left in the pan; then pour in some veal gravy to loosen what slicks to the pan, and a little pepper; stir it about for two or three minutes and pour it over the pigeons. This is a pretty little side-dish.

To roast Pigeons with a Farce.

MAKE a farce with the livers minced finall, as much sweet suet or marrow, grated bread, and hard eggs, an equal quantity of each; feafon with beaten mace, nutmeg, or a little pepper, falt and sweet-herbs; mix all these together, with the yolk of an egg, then cut the skin of your pigeon between the legs and the body, and very carefully with your fingers raife the ikin from the flesh, but take care you do not break it: then force them with this farce between the skin and flesh, then truss the legs close to keep it in; spit them and roast them, drudge them in a little flour, and baste them with a piece of butter; fave the gravy which runs from them, and mix it up with a little red wine, a little of the force-meat, and forme nutmeg. Let it boil, then thicken it with a piece of butter rolled in flour, and the yolk of an egg beat up, and some minced lemon; when enough lay the pigcons in the dish, and pour in the sauce. Garnith with lemon.

Pigcons à la Souffel.

TAKE four pigeons and bone them; make a force-meat as for pigeons Compote, and stuff them,

flew them in a stew-pan with a pint of veal gravys stew them half an hour very gently, then take them out; in the mean time make a veal force-meat and wrap all round them, sub it over with the yolk of an egg, and fry them in good dripping of a nice brown; take the gravy they were stewed in, skim off the fat, thicken it with a little butter rolled in flour, the yolk of an egg, and a gill of cream beat up, season it with pepper and salt, mix it all together, and keep it stirring one way till it is smooth; strain it into your dish, and put the pigeons on. Garnish with plenty of fried parsley; you may leave out the egg and cream, and put in a spoonful of browning, a little lemon pickle and catchup, if you like it best.

Pigeons in Pimlico.

TAKE the livers, with some fat and lean of ham or bacon, mushrooms, truffles, parsley, and sweet herbs; feason with beaten mace, pepper and salt; beat all this together, with two raw eggs, put it intothe bellies, roll them all in a thin flice of veal, over that a thin flice of bacon; wrap them up in white paper, fpit them on a fmall fpit, and roast them. the mean time make for them a ragoo of truffles and mushrooms chopped small with parsley cut small; put to it half a-pint of good veal gravy, thicken with a piece of butter rolled in flour. An hour will do your pigeons; baste them, when enough lay them in your dish, take off the paper, and pour your sauce over them. Garnish with patties, made thus: take veal and cold ham, beef-fuet, an equal quantity, fome mushrooms, facet herbs, and spice; chop them small, fet them on the fire, and moisten with milk or cream; then make a little puff paste, roll it, and make little patties, about an inch deep, and two inches long, fill them with the above ingredients, cover them close and bake them; lay fix of them round a dish. This makes a fine diffi for a first course.

To jug Pigcons.

PULL, crop, and draw pigeons, but do not wash them; fave the livers and put them in scalding water,

and fet them on the fire for a minute or two: then take them out and mince them small, and bruife them with the back of a spoon; mix them with a little pepper, falt, grated nutmeg, and lemon-peel shred very fine, chopped parsley, and two yolks of eggs very hard; bruife them as you do the liver, and put as much fuet as liver, shaved exceedingly fine, and as much grated bread; work thefe together with raw eggs, and roll it in fresh butter; put a piece into the crops and bellies, and few up the neck and vents, then dip your pigeons in water, and feafon them with pepper and fait as for a pie; put them in your jug, with a piece of celery, a bundle of sweet herbs, four cloves and three blades of mace beat fine, stop them close, and set them in a kettle of water, first cover them close, and lay a tile on the top of the jug, and let it boil three hours; then take them out of the jug, and lay them in a dish, take out the celery and fweet-herbs, put in a piece of butter rolled in flour, shake it about till it is thick, and pour it on your pigeons. Garnish with lemon.

To New Pigeons.

SEASON your pigeons with pepper and falt, a few cloves and mace, and fome fweet herbs; wrap this feafoning up in a piece of butter, and put it in their bellies; then tie up the neck and vent, and half roaft them; put them in a flew-pan, with a quart of good gravy, a little white-wine, a few pepper-corns, three or four blades of mace, a bit of lemon, a bunch of fweet herbs, and a small onion; stew-them gently till they are enough; then take the pigeons out, and strain the liquor through a fieve; skim it, and thicken it in your stew-pan, put in the pigeons, with some pickled mushrooms and oysters; stew it sive minutes, and put the pigeons in a dish, and the sauce over.

To drefs a Calf's Liver in a Caul.

TAKE off the under skin, and shred the liver very small, then take an ounce of trusses and morels chopped small, with parsley; roast two or three onions, take off the outermost coats, pound six cloves, and a dozen ooriander-seeds, add them to the onions, and

pound them together in a clean mortar; then take them out, and mix them with the liver, take a pint of cream, half a pint of milk, and feven or eight new laid eggs; beat them together, boil them, but do not let them curdle, shred a pound of suet as small as you can, half melt it in your pan, and pour it into your egg and cream, then pour it into your liver, then mix all well together, feason with pepper, salt, nutmeg, and a little thyme, and let it stand till it is cold: spread a caul over the bottom and fides of the stewpan, and put in your bashed liver and cream together, fold it up in the caul, in the shape of a calf's liver, then turn it upfide down carefully, lay it in a dish that will bear the oven, and do it over with beaten egg, drudge it with grated bread, and bake it in an oven. Serve it up hot for a first course.

To roast a Calf's Liver.

LARD it with bacon, then spit it and roast it: ferve it up with good gravy.

To roast Partridges.

LET them be nicely roasted, but not too much; baste them gently with a little butter, and drudge with stour, sprinkle a little salt on, and froth them nicely up; have good gravy in the dish, with bread-sauce in a boat, made thus: take about a handful or two of crumbs of bread, put in a pint of milk or more, a small whole onion, a little whole white pepper, a little salt, and a bit of butter, boil it all well up: then take the onion out, and beat it well with a spoon; take poverroy-sauce in a boat make thus: chop four shalots sinc, a gill of good gravy, and a spoonful of vinegar, a little pepper and salt; boil them up one minute, then put it in a boat.

To boil Partridges.

BOIL them in a good deal of water, let them boil quick; fifteen minutes will be fufficient. For fauce take a quarter of a pint of cream, and a piece of fresh butter as big as a walnut; stir it one way till it is melted, and pour it into the dish.

Or this fauce: take a bunch of celery clean washed, cut all the white very small, mash it again very clean, put it into a sauce-pan with a blade of mace, a little beaten pepper, and a very little salt; put to it a pint of water, let it boil till the water is just wasted away, then add a quarter of a pint of cream, and a piece of butter rolled in flour; stir all together, and when it is thick and sine, pour it over the birds.

Or this fauce; take the livers and bruife them fine, fome parfley chopped fine, melt a little nice fresh butter, and then add the livers and parfley to it, squeeze in a little lemon, just give it a boil, and pour

over the birds.

Or this fauce; take a quarter of a pint of cream, the yolk of an egg beat fine, a little grated nutmeg, a little beaten mace, a piece of butter as big as a nutmeg, rolled in flour, and one spoonful of whitewine; stir all together one way, when fine and thick pour it over the birds. You may add a few mushrooms.

Or this fauce: take a few mushrooms, fresh peeled, and wash them clean, put them in a sauce-pan with a little salt, put them over a quick fire, let them boil up, then put in a quarter of a pint of cream and a little nutmeg; shake them together with a very little piece of butter rolled in flour, give it two or three shakes over the fire, three or four minutes will do: then pour it over the birds.

Or this fauce: boil half a pound of rice very tender in beef gravy; feafon it with pepper and falt, and pour over your birds. These fauces do for boiled fowls; a quart of gravy will be enough, and let it

boil till it is thick.

To dress Partridges à la Braise.

TAKE two brace, truss the legs into the bodies, lard them, season with beaten mace, pepper and salt; take a stew-pan, lay slices of bacon at the bottom, then slices of bees, and then slices of veal, all cut thin, a piece of carrot, an onion cut small, a bundle of sweet herbs, and some whole pepper; lay the partridges with the breasts downward, lay some thin slices

of beef and yeal over them, and fome parfley shred fine; cover them and let them stew eight or ten minutes over a flow fire, then give your pan a shake, and pour in a pint of boiling water; cover it close, and let it stew half an hour over a little quicker fire; then take out your birds, keep them hot, pour into the pan a pint of thin gravy, let them boil till there is about half a pint, then strain it off, and skim off all the fat; in the mean time, have a veal sweetbread cut small, truffies and morels, cock's-combs, and fowl livers stewed in a pint of good gravy half an hour, fome artichoke-bottoms, and afparagus-tops; both blanched in warm water, and a few mushrooms: then add the other gravy to this, and put in your partridges to hoat: if it is not thick enough, take a piece of butter rolled in flour, and tofs up in it: if you will be at the expence, thicken it with yeal and ham cullies, but it will be full as good without.

To make Partridges Panes.

TAKE two roafted partridges, and the flesh of a large fowl, a little parboiled bacon, a little marrow or fweet fuet chopped very fine, a few mushroomsand niorels chopped very fine, truffles, and artichoke-bottoms, feafon with beaten mace, pepper, a little nutmeg, falt, fweet herbs, chopped fine, and the crumbs of a twopenny-loaf foaked in hot gravy; mix all well together with the yolk of two eggs, make your panes on, paper, of a round figure, and the thickness of an egg, at a proper distance from one another, dip the point of a knife in the yolk of an egg, in order to shape them, bread them neatly, and bake them a quarter of an hour in a quick oven : observe that the truffles and morels be boiled tender in the gravy you foak the bread in. Serve them up for a fide-difh, or they will ferve to garnish the above dish, which will be a very fine one for a first course.

Note. When you have cold fowls in the house, this make a pretty addition to an entertainment.

To roaft. Pheafants.

PICK and draw your pheafants, and finge them, lard one with bacon but not the other, fpit them, roast them fine, and paper them all over the breast; when they are just done, flour and baste them with a little nice butter, and let them have a fine white froth; then take them up, and pour good gravy in the dish, and bread-sauce in boats or basons.

Or you may put water-creffes, with gravy in the

dish, and lay the cresses under the pheasants.

Or you may make celery fauce, stewed tender, strained and mixed with cream, and poured into the dish.

If you have but one pheasant, take a large fowl about the bigness of a pheasant, pick it nicely with the head on, draw it, and truss it with the head turned as you do a pheasant's, lard the fowl all over the breast and legs with bacon cut in little pieces; when roasted put them both in a dish, and no body will know it. They will take three quarters of an hour doing, as the fire must, not be too brisk. Put gravy: in the dish, and garnish with water-cresses.

. A Sterved Pheasant.

TAKE your pheasant and stew it in veal gravy, take artichoke-bottoms parboiled, some chesnuts, roasted and blanched: when your pheasant is enough (but it must stew till there is just enough for sauce, then skim it), put in the chesnuts and artichoke-bottoms, a little beaten mace, pepper and salt enough to feason it, and a glass of white-wine; if you do not think it thick enough, thicken it with a little piece of butter rolled in sour: squeeze in a little lemon, pour the sauce over the pheasant, and have some force-meat balls fried and put into the dish.

Note, a good fowl will do full as well, truffed with the head on, like a pheafant. You may fry faufages

instead of force-meat balls.

To dress a Pheasant à la Braise.

Lay a layer of beef all over your pan, then a layer of yeal, a little piece of bacon, a piece of carrot,

an onion stuck with cloves, a blade or two of mace, a fpoonful of pepper black and white, and a bundle of fweet herbs; then lay in the pheafant, lay a layer of a yeal and then a layer of beef to cover it, fet it on the fire five or fix minutes, then pour in two quarts of boiling gravy: cover it close, and let it stew very foftly an hour and a half, then take up your pheafant, keep it hot, and let the gravy boil till there is about a pint; then strain it off, and put it in again, and put in a veal sweetbread, first being stewed with the pheafant; then put in fome truffles and morels, some livers of fowls, artichoke-bottoms, and afparagustops, if you have them; let these simmer in the gravy about five or fix minutes, then add two spoonfuls of catchup, two of red wine, and a little piece of butter rolled in flour, a spoonful of browning, shake all together, put in your pheafant, let them stew all tooether, with a few mushrooms about five or fix minutes more, then take up your pheafant and pour your ragoo all over, with force-meat balls. Garnish with lemon. You may lard it, if you chuse.

To boil a Pheafant.

TAKE a fine pheafant, boil it in a good deal of water, keep your water boiling; half an hour will do a small one, and three quarters of an hour a large one. Let your sauce be celery stewed and thickened with cream, and a little piece of butter rolled in flour; take up the pheafant, and pour the sauce all over. Garnish with lemon. Observe to stew your celery so that the liquor will not be all wasted away before you put your cream in; if it wants salt, put in some according to your palate.

To falmee Snipes or Woodcocks.

HALF roast them, and cut them in quarters, put them in a stew-pan with a little gravy, two shalots chopt fine, a glass of red wine, a little salt and Cavenne pepper, the juice of half a lemon; stew them gently for ten minutes, and put them on a toast served the same as for roasting, and fend them up hot. Garnish with lemon. Snipes in a Surtout, or Woodcocks.

TAKE force-meat made with yeal, as much beeffuet chopped and beat in a mortar, with an equal quantity of crumbs of bread; mix in a little beaten mace, pepper and falt, some parsley, and a little sweet herbs, mix it with the yolk of an egg, lay some of this meat round the dish, then lay in the snipes, being first drawn and half roasted. Take care of the trail;

chop it, and throw it all over the dish.

Take some good gravy according to the bigness of your furtout, some truffles and morels, a few mushrooms, a sweetbread cut into pieces, and artichokebottoms cut small, let all stew together, shake them, and take the yolks of two or three eggs, according as you want them, beat them up with a spoonful or two of white wine, stir all together one way, when it is thick take it off, let it cool, and pour it into the furtout : have the yolks of a few hard eggs put in here and there: season with beaten mace, pepper, and falt, to your taste, cover it with the force-meat all over; rub the yolks of eggs all over to colour it, then. fend it to the oven. Half an hour does it, and fend it hot to table.

To boil Snipes or Woodcocks.

BOIL them in good strong broth, or beef gravy, made thus: take a pound of beef, cut it into little pieces, put it into two quarts of water, an onion, a bundle of sweet herbs, a blade or two of mace, fix cloves, and some whole pepper; cover it close, let it boil till about half wasted, then strain it off, put the gravy into a sauce-pan, with salt enough to season it, take the saipes and gut them clean (but take care of the guts,) put them into the gravy and let them boil, cover them close, and ten minutes will boil them. In the mean time, chop the guts and liver small, take a little of the gravy the snipes are boiling in, and stew the guts in, with a blade of mace. Take some crumbs of bread, and have them ready fried in a little fresh butter crisp, of a fine light brown. You must take about as much bread as the infide of a stale roll, and rub them small into a clean cloth; when they are

done, let them stand ready in a plate before the fire.

When your snipes are ready, take about half a pint of the liquor they are boiled in, and add to the guts two spoonfuls of red-wine, and a piece of butter as big as a walnut, rolled in a little flour, fet them on the fire, shake your sauce-pan often (but do not stir it with a spoon.) till the butter is melted, then put in the crumbs, give your sauce-pan a shake, take up your birds; lay them in the dish, and pour the sauce over them. Garnish with lemon.

To dress Ortolans.

baste them with butter, and have fried crumbs of bread round the dist. Dress quaits the same way.

To dress Ruffs and Reiffs ...

THESE birds are found in Lincolnshire and theisle of Ely, the sood proper for them is new milk boiled, and put over white bread, with a little fine sugar; and be careful to keep them in separate cages: they seed very fast, and will die of their fat if not killed in time: truss them as you do a woodcock, but. draw.them, and cover them with vine leaves.

To drefs Larks.

PUT them on a bird spit, tie them on another spit, and roast them twenty-sive minutes with a gentle sire, put them in a dish with crumbs of bread fried brown, or you may put a toast under with gravy and butter, or gravy only.

To drefs Plovers ..

TO two plovers take two artichoke-bottoms boiled, fome chefnuts roafted and blanched, fome skirrets boiled, cut all very small, mix withit some marrow or beeffuet, the yolks of two hard eggs, chop all together, seafon with pepper, salt, nutmeg, and a little sweet herbs, fill the bodies of the plovers, lay them in a sauce-pan, put to them a pint of gravy, a glass of white wine, a blade or two of mace, some roasted chesnuts blanched,

and artichoke-bottoms cut into quarters, two or three yolks of eggs, and a little juice of lemon: cover them close, and let them stew very softly an hour. If you find the sauce is not thick enough, take a piece of butter rolled in flour, and put into the sauce, shake it round, and when it is thick take up your plovers, and pour the sauce over them. Garnish with roasted chesnuts.

Ducks are very good done this way.

If they are well fed they need no butter, being fat enough of themselves.

Or boil them in good celery fauce, either white or

brown, just as you like.

The same way you may dress wigeons.

N. B. The best way to dress plovers, is to roast them the same as woodcocks, with a toast under them, and gravy and butter.

To dress Larks Pear Fashion.

YOU must truss the larks close, and cut off the legs, season them with falt, pepper, cloves, and mace; make a force-meat thus: take a veal sweet-bread, as much beef-suet, a few morels and mushrooms, chop all fine together, some crumbs of bread, and a few sweet herbs, a little lemon-peel cut small, mix all together with the yolk of an egg, wrap up the larks in sorce-meat, and shape them like a pear, stick one leg in the top like the stalk of a pear, rub them over with the yolk of an egg, and crumbs of bread, bake them in a gentle oven, serve them without sauce; or they make a good garnish to a very fine dish.

You may use veal, if you have not a sweet-bread.

Jugged Hare.

CUT it into little pieces, lard them here and there with little flips of bacon, feafon them with Cayenne pepper and falt, put them into an earthen jug, with a blade or two of mace, an onion fluck with cloves, and a bundle of fweet herbs; cover the jug or jar you do it in fo close that nothing can get in, then fet it in a pot of boiling water, and three hours will do it: then turn it out into the dish, and take out the onion

and fweet herbs, and fend it to table hot. If you do not like it larded, leave it out.

Florendine Hare.

LET your hare be full grown, and let it liang four or five days before you case it; leave the ears on, andtake out all the bones except the head, which must be left whole, lay the hare on the dreffer, and put inthe following force-meat; take the crumbs of a penny loaf, the liver shred fine, half a pound of fat bacon fcraped, a glass of red wine, some sweet herbs choppedfine, feafon with pepper, falt, and nutmeg, an anchovy chopped fine, the yolks of two eggs, mix alltogether, and put into your hare's belly, roll it up to the head, skewer it with the head and ears leaning back, and tie it with a a packthread as you would a collar of veal, wrap it in a cloth, and boil it one hour and a half in a stew-pan covered close, with two quarts of water; as foon as the liquor is reduced to a quart, add a pint of red wine, a spoonful of lemon pickle, one of catchup, and one of browning, then take out your hare, and stew the gravy till it is reduced to a pint, thicken it with butter rolled in flour, put the hare in the dish, and pour the fauce over it, pull the jawbones out, and put them in the eyes; put some sorcemeat balls and truffles round it, and garnish with water cresses ..

To scare a Hare.

EARD a hare, and put a pudding in the belly; put it into a pot or fish-kettle, then put to it two quarts of strong drawn gravy, one of red wine, a whole lemon cut, a faggot of sweet herbs, nutmeg, pepper, a little falt, and six cloves, cover it close, and stew it over a flow fire till it is three parts done, then take it up, and put it into a dish, and strew it over with crumbs of bread, sweet herbs chopped fine, some lemon peel grated, and half a nutmeg, set it before the fire, and baste it till it is of a fine light brown. In the mean time take the fat off your gravy, and thicken it with the yolk of an egg; take six eggs boiled hard and chopped small, some pickled cucum-

bers cut very thin; mix these with the sauce, and pour it into the dish.

A fillet of mutton or neck of venison may be done

the fame way.

Note, You may do rabbits the same way, but it must be veal gravy, and white-wine, adding mush-rooms for cucumbers.

To Stero a Hare.

CUT it into pieces, and put it into a stew-pan, with a blade or two of mace, some whole pepper, black and white, an onion stuck with cloves, a bundle of fweet herbs, and a nutmeg cut to pieces, and cover it with water; cover the stew-pan close, let it stew till the hare is tender, but not too much done: then take it up, and with a fork take out the hare into a clean pan, strain the sauce through a coarse sieve, empty all out of the pan, put in the hare again with the fance, take a piece of butter as big as a walnut rolled in flour, and put in likewife one spoonful of catchup, and a gill of red wine, stew all together (with a few fresh mushrooms, or pickled ones, if you have any) till it is thick and smooth, then dish it up, and fend it to table. You may cut a hare in two, and stew the fore quarters thus, and roast the hindquarters with a pudding in the belly.

A Hare Civet.

BONE the hare, and take out all the finews; cut one half in thin flices, and the other half in pieces an inch thick, flour them, and fry them in a little fresh butter as collops, quick, and have ready some gravy made good with the bones of the hare and beef, put a pint of it into the pan to the hare, some mustard, and a little elder vinegar; cover it close, and let it do fostly till it is as thick as cream, then dish it up with the head in the middle.

Portuguese Rabbits.

I HAVE, in the beginning of my book, given directions for boiled and roasted. Get some rabbits, truss them, chicken fashion, the head must be cut off,

and the rabbits turned with the backs upwards, and two of the legs stripped to the claw-end, and so trusfed with two skewers. Lard them, and roast them with what sauce you please. If you want chickens and they are to appear as such, they must be dressed in this manner: serve them up hot with gravy in the dish, and garnish with lemon and beet-root.

Rabbits Surprise.

ROAST two half-grown rabbits, cut off the heads close to the shoulders and first joints; then take off all the lean meat from the back-bones, cut it small, and tofs it up with fix or feven spoonfuls of cream and milk, and a piece of butter as big as a walnut rolled in flour, a little nutineg and a little falt, shake all together till it is as thick as good cream, and fet it to cool; then make a force-meat, with a pound of veal, a pound of suet, as much crumbs of bread, two anchovies, a little piece of lemon peel cut fine, a little sprig of thyme, and a little nutmeg grated; let the veal and fuet be chopped very fine and beat in a mortar, then mix it all together with the yolks of two raw eggs, place it all round the rabbits, leaving a long trough in the back-bone open, that you think will hold the meat you cut out with the fauce; pour it in, and cover it with the force-meat, smooth it all over with your hand as well as you can with a raw egg, square at both ends, throw on a little grated bread, and butter a mazarine, or pan, and take them from the dreffer where you formed them, and place them on it very carefully. Bake them three quarters of an hour till they are of a fine brown colour. Let your fauce be gravy thickened with butter and the juice of a lemon: lay them into the dish, and pour in the sauce. Garnish with orange, cut into quarters, and serve it up for a first course.

To dress Rabbits in Casserole.

DIVIDE the rabbits into quarters. You may lard them or let them alone, just as you please, shake some shour over them and fry them with lard or butter, then put them into an earthen pipkin, with a quart of good broth, a glass of white-wine, a little pepper, a little salt, if wanted, a bunch of sweet herbs, and a piece of butter as big as a walnut, rolled in flour; cover them close, and let them stew half an hour, then dish them up, and pour the sauce over them. Garnish with Seville orange, cut into thin slices and notched; the peel that is cut out lay prettily between the slices.

Mutton Kebobbed.

TAKE a loin of mutton, and joint it between every bone; feafon it with pepper and falt moderately, grate a finall nutmeg all over, dip them in the yolks of three eggs, and have ready crumbs of bread and fweet herbs, dip them in, and clap them together in the fame shape again, and put it on a small spit; roast them before a quick fire, set a dish under, and baste it with a little piece of butter, and then keep basting with what comes from it, and throw some crumbs of bread and sweet herbs all over them as it is roasting; when it is enough, take it up, lay it in the dish, and have ready half a pint of good gravy, and what comes from it; take two spoonfuls of catchup, and mix a tea spoonful of flour with it, and put to the gravy, stir it together, and give it a boil, and pour over the mutton.

Note, you must observe to take off all the fat of the inside, and the skin of the top of the meat, and some of the fat if there be too much. When you put in what comes from your meat into the gravy, observe to pour out all the fat.

A Neck of Mutton, called the Hasty Dish.

TAKE a large pewter or filver dish, made like a deep soup-dish, with an edge about an inch deep on the inside, on which the lid fixes (with an handle at top) so fast that you may lift it up full by that handle without falling. This dish is called a necromancer. Take a neck of mutton about fix pounds, take off the skin, cut it into chops, not too thick, slice a French roll thin, peel and slice a very large onion, pare and slice three or four turnips, lay a row of

mutton in the difh, on that a row of roll, then a row of turnips, and then onions, a little falt, then the meat, and fo on; put in a little bundle of sweet herbs. and two or three blades of mace; have a tea-kettle of water boiling, fill the dish, and cover it close, hang the dish on the back of two chairs by the rim, have ready three sheets of brown paper, tear each sheet into five pieces, and draw them through your hand, light one piece and hold it under the bottom of the dist, moving the paper about, as fast as the paper burns; light another till all is burnt, and your meat will be enough. Fifteen minutes just does it. Send it to table hot in the dish.

Note, This dish was first contrived by Mr. Rich,

and is much admired by the nobility.

To make a Currey the Indian Way.

TAKE two small chickens, Ikin them, and cut them as for a fricasey, wash them clean, and slew them in about a quart of water, for about five minutes, then firain off the liquor, and put the chickens in a clean dish; take three large onions, chop them small, and fry them in about two ounces of butter, then put in the chickens, and fry them together till they are brown, take a quarter of an ounce of turnierick, a large spoonful of ginger and beaten pepper together, and a little falt to your palate; strew all these ingredients over the chickens whilst frying, then pour in the liquor, and let it stew about half an hour, then put in a quarter of a pint of cream, and the juice of two lemons, and ferve it up. The ginger, pepper, and turmerick must be beat very fine.

To boil Rice.

PUT two quarts of water to a pint of rice, let it boil till you think it is done enough, then throw in a spoonful of falt, and turn it out into a cullender; then let it stand about five minutes before the fire to dry, and serve it up in a dish by itself. Dish it up and fend it to table, the rice in a dish by itself.

To make a Pellow the Indian Way.

TAKE three pounds of rice, pick and wash it very clean, put it in a cullender, and let it drain very dry; take three quarters of a pound of butter, and put it into a pan over a very flow fire till it melts, then put in the rice and cover it over very close, that it may keep all the steam in; add to it a little salt, some whole pepper, half a dozen blades of mace, and a few cloves. You must put in a little water to keep it from burning, then stir it up very often, and let it stew till the rice is soft. Boil two fowls and a fine piece of bacon, of about two pounds weight, as common, cut the bacon in two pieces, lay it in the dish with the fowls, cover it over with the rice, and garnift it with about half a dozen hard eggs, and a dozen of onions fried whole and very brown.

Note. This is the true Indian way of dreffing .

them.

Another Way to make a Pellow.

TAKE a leg of veal about twelve or fourteen pounds weight, an old cock ikinned, chop both to pieces, put it into a pot with five or fix blades of mace, some whole white-pepper, and three gallons of water, half a pound of bacon, two onions, and fix cloves, cover it close, and when it boils, let it do very foftly till the meat is good for nothing, and above two-thirds wasted, then strain it; the next day put this foup into a fauce-pan, with a pound of rice, fet it over a very flow fire, take great care it do not burn, when the rice is very thick and dry, turn it into a dish. Garnish with hard eggs cut in two, and have roasted fowls in another diffi.

Note, you are to observe, if your rice simmers too fast it will burn when it comes to be thick. It must be very thick and dry, and the rice not boiled to a

To make Essence of Ham.

TAKE a ham, and cut off all the fat, cut the lean in thin pieces, and lay them in the bottom of your

flew-pan; put over them fix onions fliced, two carrots, and one parsnip, two or three leeks, a few fresh mushrooms, a little parfley or fweet herbs, four or five flialots, and some cloves and mace, put a little water at the bottom, fet it on a gentle stove till it begins to Rick; then put in a gallon of veal broth to a ham of fourteen pounds (more or less broth, according to the fize of the ham;) let it stew very genily for one hour; then strain it off, and put it away for use.

RULES to be observed in all MADE-DISHES.

FIRST, that the stew-pans, or sauce-pans, and covers be very clean, free from fand, and well tinned; and that all the white fances have a little tartness, and bevery smooth and of a fine thickness, and all the time any white sauce is over the fire, keep stirring it

one way.

And as to brown fauce, take great care no fat fwims at the top, but that it be all smooth alike, and about as thick as good cream, and not to tafte of one thing more than another. As to pepper and falt, feafonto your palate, but do not put too much of either, for that will take away the fine flavour of every thing. As to most made-dishes, you may put in what you think proper to enlarge it, or make it good ; as mushrooms pickled, dried, fresh, or powdered; truffles, morels, cocks-combs stewed, ox-palates cut in small bits, artichoke-bottoms, either pickled, fresh boiled, or dried ones sostened in warm water, each cut in four pieces, asparagus tops, the yolks of hard eggs, force-meat balls, &c. The best things to give a sauce tartness, are mushroom-pickle, white-walnut pickle, elder vinegar, or lemon-juice.

CHAP. III.

Read this CHAPTER, and you will find how expenfivea French Cook's Sauce is.

The French Way of dressing Partridges.

THEN they are newly picked and drawn, finge them: you must mince their livers with a bit of butter, some scraped bacon, green truffies, if you have any, parsley, chimbol, falt, pepper, sweet herbs, and all-spice. The whole being minced together, put it into the infide of your partridges, then stop both ends of them, after which give them a fry in the stew-pan; that being done, spit them, and wrap them up in slices of bacon and paper; then take a stew-pan, and having put in an onion cut into slices, and a carrot cut into little bits, with a little oil, give them a few tosses over the fire, then moisten them with gravy, cullis, and a little effence of ham. Put therein half a lumon cut in flices, four cloves of garlic, a little sweet basil, thyme, a bay-leaf, a little parsley, chimbol, two glaffes of white-wine, and four of the carcases of the partridges, let them be pounded, and put them in this fauce. When the fat of your cullis is taken away, be careful to make it relishing: and after your pounded livers are put into your cullis, you must strain them through a sieve. Your partridges being done, take them off, as alfotake off the bacon and paper, and lay them in your dish with your fauce over them.

This dish I do not recommend, for I think it an odd jumble of trash, by the time the cullis, the efsence of ham, and all other ingredients are reckoned, the partridges will come to a fine penny. But fuch receipts as this are what you have in most books of

To make Essence of Ham.

TAKE the fat off a Westphalia ham, cut the lean in slices, beat them well, and lay them in the bottom of a stew-pan, with slices of carrots, parsnips, and onions; cover your pan, and set it over a gentle sire. Let them stew till they begin to stick, then sprinkle on a little flour, and turn them; then moisten with broth and veal gravy, season with three or four mushrooms, as many trusses, a whole leek, some basil, parsley, and half a dozen cloves, or instead of the leek, you may put a clove of garlic. Put in some crusts of bread, and let them simmer over the fire for three quarters of an hour. Strain it, and set it by for use.

A Cullis for all Sorts of Ragoo.

HAVING cut three pounds of lean yeal, and half a pound of ham into flices, lay it in the bottom of a itew-pan; put in carrots, and parsnips, and an onion fliced; cover it, and fet it a-stewing over a stove; when it has a good colour, and begins to flick, put to it a little melted butter, and shake in a little slour, keep it moving a little while till the floar is fried, then moisten it with gravy and broth, of each a like quantity, then put in some parsley and basil, a whole leek, a bay-leaf, some mushrooms and truffles minced small, three or four cloves, and the crust of two French rolls, let all these simmer together for three quarters of an hour, then take out the flices of veal, firain it, and keep it for all forts of ragoos. Now compute the expense, and see if this dish cannot be dressed full as well without this expense.

A Cullis for all Sorts of Butcher's Meat.

YOU must take meat according to your company; if ten or twelve, you cannot take less than a leg of veal and a ham, with all the fat, skin, and outside cut off. Cut the leg of veal in pieces, about the bigness of your fist, place them in your stew-pan, and then the slices of ham, two carrots, an onion cut in two, cover it close, let it stew softly at first, and as it begins to be brown, take off the cover and turn it,

to colour it on all fides the same, but take care not to burn the meat. When it has a pretty brown colour, moisten your cullis with broth made of beef, or other meat, feafon your cullis with a little fweet bafil, fome cloves, with some garlic, pare a lemon, cut it in flices, and , ut it into your cullis, with some mushrooms. Put into a stew-pan a good lump of butter. and fet it over a flow fire, put into it two or three handfuls of flour, flir it with a wooden ladle, and let ittake a colour; if your cullis be pretty brown, you must put in some flour. Your flour being brown with your cullis, pour it very foftly into your cullis, keeping it firring with a wooden ladle, then let your cullis stew foitly, and skim off all the fat, put in two glasses of champaign, or other white wine, but take care to keep your cullis very thin, fo that you may take the fat well off, and clarify it. To clarify it, you must put it in a stove that draws well, and cover it close, and let it boil without uncovering, till itboils over, then uncover it, and take off the fat that is round the stew-pan, then wipe it off the cover also, and cover it again. When your cullis is done, take out the meat, and strain your cullis through a filk strainer. This cullis is for all forts of ragoos, fowls,, pies, and terrines.

Cullis the Italian way:

PUT into a stew-pan half a ladleful of cullis, as much effence of ham, half a ladleful of gravy, as much of broth, three or four onions cut into flices, four or five cloves of garlick, a little beaten corianderfeed, with a lemon pared and out into flices, a little sweet basil, mushrooms, and good oil, put all over the fire, let it stew a quarter of an hour, take the fat well off, let it be of a good taste, and you may use it with all forts of meat and fish, particularly with glaized fish. This fauce will do for two chickens, fix pigeons, quails, or ducklings, and all forts of tame and wildfowl. Now this Italian or French fauce is faucy.

Cullis of Craw-Fish.

YOU must get the middling fort of Craw-fish, put them over the fire, feafoned with falt, pepper, and onion cut in flices, being done, take them out, pick them, and keep the tails after they are scalded, pound the rest together in a mortar, the more they are pounded, the finer your cullis will be. Take a bit of yeal, the bigness of your fift, with a finall bit of ham, an onion cut in four, put it in to fweat gently, if it flicks but a very little to the pan, powder it a little. Moisten it with broth, put in some cloves, sweet basil in branches, some mushrooms, with lemon pared and cut in slices, being done, skim the fat well off, let it be of a good taste: then take our your meat with a skimmer, and go on to thicken it a little with effence of ham; then put in your craw-fish, and strain it off. Being strained, keep it for a first course of craw-fift.

A White Cullis.

TAKE a piece of yeal, cut it into finall bits, with fome thin flices of ham, and two onions cut into four pieces; moissen it with broth, seasoned with mushrooms, a bunch of parfley, green onions, three cloves, and fo let it stew. Being stewed, take out all your meat and roots with a fkimmer, put in a few crumbs of bread, and let it flew foftly, take the white of a fowl, or two chickens, and pound it in a mortar; being well pounded, mix it in your cullis, but it must not boil, and your cullis must be very white; but if it is not white enough, you must pound two dozen of fweet almonds blanched, and put into your cullis; then boil a glass of milk, and put it into your cullis; let it be of a good taste, and strain it off; then put it in a fmall kettle, and keep it warm. You may use it for white loaves, white crust of bread, and biscuits. Sauce for a Brace of Partridges, Pheafants, or any thing you please.

ROAST a partridge, pound it well in a mortar, with the pinious of four turkies, with a quart of strong gravy, and the livers of the partridges, and

fome truffles, and let it simmer till it be pretty thick, let it stand in a dish for a while, then put two glasses of Burgundy into a stew-pan; with two or three slices of onions, a clove or two of garlic, and the above sauce. Let it simmer a few minutes, then press it through a hair-bag into a stew-pan, add the essence of ham, let it boil for some time, season it with good spice, and pepper, lay your partridges, &c. in the dish, and pour your sauce in.

They will use as many fine ingredients to stew a pigeon or fowl, as will make a very fine dish, which is equal to boiling a leg of mutton in champaign.

It would be needles to name any nore, though you have much more expensive fauce than this: however, I think there is enough to shew the folly of these fine French cooks. In their own country they will make a grand entertainment with the expense of one of these dishes, but here they want the little petty profit: and by this fort of legerdemain, some fine estates are juggled into France.

CHAP. IV.

To make a Number of pretty little Dishes, fit for a Supper, or Side-dish, and little Corner-dishes, for a great Table; and the rest you have in the CHAPTER for LENT.

Hog's Ears forced.

AKE four hog's ears, and half boil them, or take them foused; make a force-meat thus: take half a pound of beef-fuet, as much crumbs of bread, an anchovy, some sage, boil and chop very sine a little parsley; mix all together with the yolk of an egg, a little pepper, slit your ears very carefully to make a place for your stuffing, sill them, slour them, and fry them in fresh butter till they are of a fine brown, then pour out all the fat clean, and put to them half a pint of gravy, a glass of white wine,

U 4

three tea-spoonfuls of mustard, a piece of butter asbig as a nutmeg rolled in flour, a little pepper, a small onion whole, cover them close, and let them stew softly sor half an hour, shaking your pan now and then. When they are enough, lay them in your dish, and pour your sauce over them, but first take out the onion. This makes a very pretty dish, but if you would make a fine large dish, take the seet, and cut all the meat in small thin pieces, and stew with thecars. Season it with salt to your palate.

To force Cock's-Combs.

PARBOIL your cock's-combs, then open them with a point of a knife at the great end, take the white of a fowl, as much bacon and beef-marrow, cut-these small, and beat them sine in a marble mortar, season them with salt, pepper, and grated nutmeg, and mix it with an egg, sill the cock's-combs, and stew them in a little strong gravy, softly, for half an hour, then slice in some stress mushrooms and a sew pickled ones, then beat up the yolk of an egg in a little gravy, stirring it. Season with salt. When they are enough, dish them up in little dishes or plates.

To preferve Cock's-Combs.

LET them be well cleaned, then put them into a pot, with some melted bacon, and boil them a little; about half an hour after add a little bay salt, some pepper, a little vinegar, a lemon sliced, and an onion stuck with cloves. When the bacon begins to stick to the pot, take them up, put them into the pan you would keep in, lay a clean linen cloth over them, and pour melted butter clarified over them, to keep them close from the air. These make a pretty plate at a supper.

To preserve or pickle Pig's Feet and Ears.

TAKE your feet and ears fingle, and wash them well, split the feet in two, put a bay-leas between every soot, put in almost as much water as will cover them. When they are well steamed, add to them cloves, mace, whole pepper, and ginger, coriander

feed and falt, according to your discretion; put to them a bottle or two of Rhenish wine, according to the quantity you do, half a score bay-leaves, and a bunch of sweet herbs. Let them boil softly till they are very tender, then take them out of the liquor, lay them in an earthen pot, then strain the liquor over them; when they are cold, cover them down close and keep them for use.

You should let them stand to be cold; skim off all

the fat; and then put in the wine and spice.

Pig's Feet and Ears another Way.

TAKE two pig's ears foused, cut them into long slips about three inches, and about as thick as a goose quill; put them in a stew-pan with a pint of good gravy, and half an onion cut very sine, stew them till they are tender: then add a little butter rolled in slour, a spoonful of mustard, some pepper and salt, a little elder vinegar; toss them up and put them in a dish: have the feet cut in two, and put a bay-least between; tie them up, and boil them very tender in water and a little vinegar, with an onion or two, rub them over with the yolk of an egg, and sprinkle bread crumbs on them; broil or fry them, and put them round the ears.

To pickle Ox-Palates.

TAKE your palates, wash them well with salt and water, and put them in a pipkin with water and some salt; and when they are ready to boil, skim them well, and put to them pepper, cloves, and mace, as much as will give them a quick taste. When they are boiled tender (which will require four or sive hours,) peel them and cut them into small pieces, and let them cool: then make the pickle of whitewine and vinegar, an equal quantity; boil the pickle, and put in the spickle and palates are cold, lay your palates in a jar, and put to them a few bay-leaves and a little fresh spice: pour the pickle over them, cover them close, and keep them for use.

G 5

Of these you may at any time make a pretty little dish, either with brown sauce or white; or butter and mustard and a spoonful of white-wine: or they are ready to put in made dishes.

To sterv Cucumbers.

TAKE fix cucumbers, pare them, and cut them in two, length-ways, take out the feeds; take a dozen fmall round-headed onions peeled; put fome butter in a flew-pan, melt it, put in your onions, and fry them brown; then put a fpoonful of flour in, fir it till it is fmooth, put in three quarters of a pint of brown gravy, and stir it all the time; then put in your cucumbers, with a glass of Lisbon, slew them till they are tender; season with pepper and salt, and a little Cayenne pepper to your liking; observe to skim it well, because the butter will rise to the top. Send them to table in a dist, or under your meat.

To ragoo Cucumbers.

TAKE two cucumbers, two onions, flice them, and fry them in a little butter, then drain them in a fieve, put them into a fauce pan, add fix spoonfuls of gravy, two of white-wine, a blade of mace; let them stew five or fix minutes: then take a piece of butter as big as a walnut rolled in flour, a little salt and Cayenne pepper, shake them together, and when it is thick, dish them up.

A Fricascy of Kidney Beans.

TAKE a quart of the feed, when dry, foak them all night in river-water; then boil them on a flow fire till quite tender; take a quarter of a peck of onions, flice them thin, fry them in butter till brown; then take them out of the butter, and put them in a quart of strong-drawn gravy. Boil them till you may mash them fine, then put in your beans, and give them a boil or two. Season with pepper, salt, and nutneg.

To drefs Windfor-Beans.

TAKE the feed, boil them till they are tender; then blanch them and fry them in clarified butter.

Melt butter, with a drop of vinegar, and pour over them. Stew them with falt, pepper, and nutmeg.

Or you may eat them with butter, fack, fugar, and

a little powder of cinnamon.

To make Jumballs.

TAKE a pound of fine flour, and a pound of fine powder-fugar, make them into a light paste, with whites of eggs, beat fine: then add half a pint of cream, half a pound fresh butter melted, and a pound of blanched almonds, well beat, Knead them all together thoroughly with a little rose water, and cut out your jumballs in what sigures you fancy: and either bake them in a gentle oven, or fry them in fresh butter, and they make a pretty side or corner dish. You may melt a little butter with a spoonful of fack, throw fine sugar all over the dish. If you make them in pretty sigures, they make a fine little dish.

To make a Ragoo of Onions.

TAKE a pint of little young onions, peel them, and take four large ones, peel them, and cut them very small; put a quarter of a pound of good butter into a stew-pan, when it is melted and done making a noise, throw in your onions, and sry them till they begin to look a little brown: then shake in a little flour, and shake them round till they are thick; throw in a little salt, a little beaten pepper, a quarter of a pint of good gravy, and a tea spoonful of mustard. Stir all together, and when it is well-tasted and of a good thickness, pour it into your dish, and garnish it with fried crumbs of bread. They make a pretty little dish, and are very good. You may stew raspings in the room of slour, if you please.

A Ragoo of Osplers.

OPEN twenty large oysters, take them out of the liquor, save the liquor, and dip the oysters in a butter made thus: take two eggs, beat them well, a little lemon-peel grated, a little nutmeg grated, a blade of mace pounded fine, a little parsiey chopped sine, beat

all together with a little flour, have ready some butter or dripping in a stew-pan, when it boils, dip in your oysters one by one, into the batter, and fry them of a fine brown, then with an egg-flice take them out, and lay them in a dish before the fire. Pour the fat out of the pan, and shake a little flour over the bottom of the pan, then rub a bit of butter, as big as a walnut, all over with your knife, whilst it is over the fire, then pour in three spoonfuls of the oyster-liquor strained, one spoonful of white-wine. and a quarter of a pint of gravy, grate a little nutmeg, flir all together, throw in the oysters, give the pan a tofs round, and when the fauce is of a good thickness, pour all into the dish, and garnish with raspings.

A Ragoo of Asparagus.

SCRAPE a hundred of grafs very clean, and throw it into cold water. When you have scraped all, cut as far as is good and green, about an inch long, and take two heads of endive clean, washed and picked, cut it very finall, a young lettuce, clean washed andcut fmall, a large onion peeled and cut fmall; put a quarter of a pound of butter into a stew-pan, when it is melted throw in the above things, tofs them about,. and fry them ten minutes, then feafon them with a. little pepper and falt, shake in a little flour, toss them about, then pour in half a pint of gravy. Let them flew till the fauce is very thick and good, then pour all into your dish. Save a few of the little tops of the grass to garnish the dish.

N. B. You must not fry the asparagus, boil it in a little water, and put them in your ragoo, and then.

they will look green.

A Ragoo of Livers.

TAKE as many livers as you would have for your difn. A turkey's liver and fix fowls livers will make a pretty difti, Pick the galis from them, and throw them into cold water, take the fix livers, put them in a fauce-pan, with a quarter of a pint of gravy, a froonful of mullirooms, citler pickled or fresh, a spoonful of catchup, a little piece of butter, as big

as a nutmeg, rolled in flour; feason them with pepper and falt to your palate. Let them stew softly tenminutes; in the mean while butter one side of a piece of writing-paper, and wrap the turkey's liver in it, and broil it nicely, lay in the middle, and the stewed livers round. Pour the sauce all over, and garnish with lemon.

To ragoo Cauliflowers..

TAKE a large cauliflower, wash it very clean and pick it in pieces, as for pickling; make a nice brown cullis, and stew them till tender, season with pepper and salt, put them into your dish with the sauce over; boil a few sprigs of the caulisower in water, to garnish with.

Sterved Peas and Lettuce.

TAKE a quart of green peas, two large cabbage lettuces, cut small across, and washed very clean; put them in a stew-pan with a quart of gravy, and stew them till tender: put in some butter rolled in flour, season with pepper and salt: when of a proper thickness dish them up:

N. B. Some like them thickened with the yolks of four eggs. Others like an onion chopped very fine and stewed with them, with two or three rashers of

lean ham.

Another Way to flew Peas.

TAKE a pint of peas, put them into a stew-pan with a handful of chopped parsley; just cover them with water, stew them till tender; then beat up the yolks of two eggs, put in some double refined sugar to sweeten them, put in the eggs and toss them up; then put them in your dish.

Cods-founds broiled with gravy.

SCALD them in hot water and rub them with falt well; blanch them, that is, take off the black dirty skin, then fet them on in cold water, and let them simmer till they begin to be tender; take them out and flour them, and broil them on the gridiron. In the mean time take a little good gravy, a little must

tard, a little bit of butter rolled in flour, give it a boil, season it with pepper and falt. Lay the sounds in your dish, and pour your sauce over them.

- A forced Cabbage.

TAKE a fine white-heart cabbage, about as big as a quarter of a peck, lay it in water two or three hours, then halfboil it, fetit in a cullender to drain, then very carefully cut out the heart, but take great care not to break off any of the outfide leaves, fill it with force meat made thus: take a pound of yeal, half a pound of bacon, fat and lean together, cut them finall, and beat them fine in a mortar, with four eggs boiled hard. S. ason it with pepper and salt, a little beaten mace, a very little lemon-peel out fine. fome partley chopped fine, a very little thyme, and two anchovies: when they are beat fine, take the crumb of a stale roll, some mushrooms, if you have them, either pickled or fresh, and the heart of the cabbage you cut out chopped fine. Mix all together with the voke of an egg, then fill the hollow part of the cabbage, and tie it with a pack-thread: then lay fome flices of bacon to the bottom of a flew-pan or faucepan, and on that a pound of coarse lean beef, cut thin; put in the cabbage, cover it close and let it stew over a flow fire, till the bacon begins to stick to the pan, shake in a little flour, then pour in a quart of broth, an onion stuck with cloves, two blades of mace, fome whole pepper, a little bundle of sweet herbs; cover it close, and let it stew very foftly an hour and a half, put in a glass of red wine, give it aboil, then take it up, lay it in the dish, and strain the gravy, and pour over: until it fish. This is a fine fide-dish, and the next day makes a fine hash with a yeal-steak nicely broiled and laid on it.

Stewed Red Cabbage.

TAKE a red cabbage, lay it in cold water an hour, then cut it into thin flices across, and cut it into little, pieces. Put it into a stew-pan, with a pound of sausages, a pint of gravy, a little bit of ham, or lean bacon, cover it close, and let it stew half an hour;

then take the pan off the fire, and skim off the sat, shake in a little flour, and set it on again. Let it stew two or three minutes, then lay the sausages in your dish, and pour the rest all over. You may, before you take it up put half a spoonful of vinegar.

Savoys forced and sterved.

TAKE two favoys, fill one with force-meat, and the other without. Stew them with gravy; feafon them with pepper and falt, and when they are near enough, take a piece of butter as big as a large walnut, rolled in flour, and put it in. Let them flew till they are enough, and the fauce thick; then lay them in your dish, and pour the fauce over them. These things are best done on a stove.

To force Cucumbers.

TAKE three large cucumbers, scoop out the pith; fill them with fried oysters, seasoned with pepper and salt; put on the piece again you cut off, sew it with a coarse thread, and fry them in the butter the oysters are fried in: then pour out the butter, and shake in a little flour, put in half a pint of gravy, shake it round and put in the cucumbers. Season with a little pepper and salt; let them stew softly till they are tender, then lay them in a plate, and pour the gravy over them: or you may force them with any fort of force-meat you sancy, and fry them in log's lard, and then stew them in gravy and red wine.

Fried Saufages.

TAKE half a pound of faufages, and fix apples, flice four, about as thick as a crown, cut the other two in quarters, fry them with the faufages of a fine light brown, lay the faufages in the middle of the difli, and the apples round. Garnish with the quartered apples.

Stewed cabbage and faufages fried is a good dish.

Collops and Eggs.

CUT either bacon, hung-beef or hung mutton into thin flices; broil them nicely, lay them in a dish before the fire, have ready a slew-pan of water

136

boiling, break as many eggs as you have collops; break them one by one in a cup, and pour them into the stew-pan. When the whites of the eggs begin to harden, and all look of a clear white, take them up one by one in an egg-slice, and lay them on the collops.

To dress cold Fowl or Pigeon.

CUT them in four quarters, beat up an egg or two, according to what you dress, grate a little nutmeg in a little falt, some parsley chopped, a few crumbs of bread, beat them well together; dip them in this batter and have ready some dripping hot in a stewpan, in which fry them of a fine light brown: have ready a little good gravy, thickened with a little flour, mixed with a spoonful of catchup; lay the fry in the dish, and pour the sauce over. Garnish with lemon, and a few mushrooms, if you have any. A cold rabbit eats very well done thus.

To mince Veal.

CUT your veal as fine as possible, but do not chop it: grate a little nutmeg over it, shred a little lemonpeel very fine, throw a very little salt on it, drudge a little flour over it. To a large plate of veal, take four or five spoonfuls of water, let it boil, then put in the veal, with a piece of butter as big as as an egg, stir it well together: when it is all through hot, it is enough. Have ready a very thin piece of bread toasted brown, cut it into three corner sippets, lay it round the plate, and pour in the veal. Just before you pour it in, squeeze in half a lemon, or half a spoonful of vinegar. Garnish with lemon. You may put gravy in the room of water, if you love it strong; but it is better without.

To fry cold Feal.

CUT it in pieces about as thick as a half-crown, and as long as you pleafe, dip them in the yolk of an egg, and then in crumbs of bread, with a few sweet herbs and shred lemon-peel in it; grate a little nutmeg over them, and fry them in fresh butter. The butter must be hot, just enough to fry them in: in the mean time, make a little gravy of the bone of the yeal;

when the meat is fried, take it out with a fork, and lay it in a dish before the fire, then shake a little flour into the pan, and stir it round, then put in a little gravy, squeeze in a little lemon, and pour it over the veal. Garnish with lemon.

To tofs up cold Veal white.

CUT the veal into little thin bits, put milk enough to it for fauce, grate in a little nutmeg, a very little falt, a little piece of butter rolled in flour, to half a pint of milk, the yolks of two eggs well beat, a fpoonful of musiroom pickle, stir all together till it is thick, then pour it into your dish, and garnish with lemon.

Cold fowl skinned, and done this way, eats well; or the best end of a cold breast of veal; first fry it, drain it from the fat, then pour this sauce to it.

To hash cold Matton.

CUT your mutton with a very fliarp knife in very little bits, as thin as possible, then boil the bones: with an onion, a little fweet herbs, a blade of mace, a very little whole pepper, a little falt, a piece of crust toasted very crifp, let it boil till there is just enough for fauce, strain it, and pour it into a faucepan, with a piece of butter rolled in flour, put in the meat; when it is very hot, it is enough. Season with pepper and falt. Have ready some thin bread toasted brown, cut three corner ways, lay them round the dish, and pour in the hash. As to walnut pickle and all forts of pickles you must put in according to your fancy. Garnish with pickles. Some love a fmall onion peeled, and cut very fmall, and done in the hash. Or you may use made gravy if you have not time to boil the bones.

To hash Mutton like Venison.

CUT it very thin as above, boil the bones as above, strain the liquor, where there is just enough for the hash, to a quarter of a pint of gravy put a large spoodful of red wine, an onion peeled and chopped fine, a very little lemon-peel shred fine, a piece of butter as big as a small walnut rolled in flour;

1-28

put it into a fauce-pan with the meat, shake it all to gether, and when it is thoroughly hot, pour it into your dish. Hash beef the same way.

To make Collops of cold Beef.

If you have any cold infide of a firloin of beef take off all the fat, cut it very thin in little bits; cut an onion very finall, boil as much water or gravy as you think will do for fauce, feafon it with pepper and falt, and a bundle of fweet herbs. Let the water boil, then put in the meat, with a good piece of butter rolled in flour, shake it round and stir it. When the fauce is thick, and the meat done, take out the sweet herbs, and pour it into your dish. They do better than fresh meat.

To make a Florentine of Veal,

TAKE two kidneys of veal, fat and all, and mines them very fine, then chop a few herbs and put to it, and add a few currants, feafon it with cloves, mace, nutmeg, and a little falt, four or five yolks of eggs chopped fine, and fome crumbs of bread, a pippin or two chopped, fome candied lemon-peel cut fmall, a little fack, and orange flower water. Lay a fluet of puff-pafte at the bottom of your diffe, and put in the ingredients, and cover it with another fluet of puff-pafte. Bake it in a flack oven, fcrape fugar on the top, and ferve it up hot.

A Salmagundy.

TAKE two pickled herrings and bone them, a handful of parfley, four eggs boiled hard, the white of one roafted chicken or fowl; chop all very fine feparately, that is, the yolks of eggs by themfelves, and the whites the fame, fcrape fome lean boiled ham very fine, hung-beef, or Dutch-beef fcraped. Turn a fmall China bafon, or deep faucer, into your dish: make fome butter into the shape of a pineapple, or any other shape you please, and fet on the top of the bason, or saucer; lay round your bason a ring of shred parsley, then whites of eggs, then ham, then chicken, then beef, then yolks of eggs, then

herrings, till you have covered the bason, and used all your ingredients. Garnish the dish with whole capers, and pickles of any fort you chuse, chopt fine, or you may leave out the butter, and put the ingredients on, and put a flower of any fort at the top, or a spring of myrtle.

Another way.

MINCE veal or fowl very small, a pickled herring boned and picked small, cocumber minced small, apples minced fmall, an onion peeled and minced fmall, fome pickled red-cabbage chopped fmall, cold pork mineed small, or cold duck or pigeons mineed fmall, boiled parfley chopped fine, celery cut fmall, the yolks of hard eggs chopped fmall, and the whites chopped small, and either lay all the ingredients by themselves separate on saucers, or in heaps in a dish. Dish them out with what pickles you have, and fliced lemon nicely cut; and if you can get nafturtium-flowers, lay them round it. This is a fine middle-dish for supper; but you may always make falmagundy of fuch things as you have, according to your fancy. The other forts you have in another Chapter.

To make little Pastics.

TAKE the kidney of a loin of veal cut very fine, with as much of the fat, the yolks of two hard eggs, feafoned with a little falt, and half a small nutmeg. Mix them well together, then roll it well in a puffpasse crust, make three of it, and fry them nicely in hog's lard or butter.

They make a pretty little dish for a change. You may put in some currots, and a little sugar and spice with the juice of an orange, and sometimes apples, first boiled and sweetened, with a little juice of le-

mon, or any fruit you pleafe.

Petit Pasties for garnishing Dishes.

MAKE a short crust, roll it thick, make them about as big as the bowl of a spoon, and about an inch deep; take a piece of veal, enough to sill she

patty, as much bacon and beef-fuet, flired them all very fine, feafon them with pepper and falt, and a little sweet-herbs; put them inta a stew-pan, keep turning them about, with a few mushrooms chopped fmall, for eight or ten minutes, then fill your pettypatties, and cover them with fome crust. Colour them with the volk of an egg, and bake them. Sometimes fill them with ovsters for fish, or the melts of the fish pounded, and seasoned with pepper and falt; fill them with lobsters, or what you fancy. They make a fine garnishing, and give a dish a fine look : if for a calf's head, the brains feafoned are most proper, and some with oysters.

CHAP. V

To DRESS FISH.

A S to boiled fish of all forts, you have full directions in the lent chapter. But here we can fry fish much better, because we have beef-dripping, or

hog's lard.

Observe always in the frying of any fort of fish; first, that you dry your fish very well in a clean cloth, then do your fiish in this manner, beat up the volks of two or three eggs, according to your quantity of fill, take a small pattry brush, and put the egg on, shake some crumbs of bread and flour mixed over the fish, and then fry it. Let your stew-pan you fry them in be very nice and clean, and put in as much beef-dripping, or hog's-lard, as will almost cover your fifth, and be fure it boils before you put in your fish. Let it fry quick, and let it be of a fine light brown, but not too dark a colour. Have your fishflice ready, and if there is occasion turn it; when it is enough, take it up, and lay a coarfe cloth on a dish, on which lay your fish to drain all the greafe from it; if you fry partley, do it quick, and take great care to whip it out of the pan as foon as it is

crisp, or it will lose its fine colonr. Take great care that your dripping be very nice and clean. You have directions in the eleventh chapter how to make it fit

for use, and have it always in readiness.

Some love fish in batter; then you must beat an egg fine, and dip your fish in just as you are going to put it in the pan; or as good a batter as any, is a little ale and flour beat up, just as you are ready for it, and dip the fish, to fry it.

Lobster-Sauce.

TAKE a fine hen lobster, take out all the spawn, and bruife it in a mortar very fine, with a little butter; take all the meat out of the claws and tail, and cut it in small square pieces; put the spawn and meat in a stew-pan with a spoonful of anchovy-liquor, and one spoonful of catchup, a blade of mace, a piece of a flick of horse radish, half a lemon, a gill of gravy, a little butter rolled in flour, just enough to thicken it; put in half a pound of butter nicely melted, boil it gently up for fix or feven minutes; take out the horle-radiffi, mace, and lemon, and squeeze the juice of the temon into the fance; just simmer it up, and then put it into your boats.

Shrimp Sauce.

TAKE half a pint of shrimps, wash them very clean, put them into a stew pan with a spoonful of fish lear, or anchovy-liquor, a pound of butter melted thick, boil it up for five minutes, and squeeze in half a lemon; tofs it up, and then put it in your cups or boats.

To make Oyster-Sauce for Fish.

TAKE a pint of large oysters, scald them, and then strain them through a sieve, wash the oysters very clean in cold water, and take the beards off; put them in a stew-pan, pour the liquor over them, but be careful to pour the liquor gently out of the vessel you have strained it into, and you will leave all the fediment at the bottom, which you must be careful not to put into your stew-pan; then add a large spoonful of anchovy-liquor, two blades of mace, half a lemon, some butter rolled in flour, enough to thicken it, then put in half a pound of butter, boil it up till the butter is melted; then take out the mace and lemon, squeeze the lemon-juice into the sauce, give it a boil up, stirit all the time, and then put it into your boats or basons.

N. B. You may put in a spoonful of catchup, or

a spoonful of mountain wine.

To make Anchovy-Sauce.

TAKE apint of gravy, put in an anchovy, take a quarter of a pound of butter rolled in a little flour, and flir all together till it boils. You may add a little juice of a lemon, catchup, red-wine, and walnut liquor, just as you please.

Plain butter melted thick, with a spoonful of walnut pickle, or catchup, is good sauce, or anchovy: in short you put as many things as you sancy into sauce. All other sauce for fish you have in the Lent chapter.

To drefs a Brace of Carp.

TAKE a piece of butter and put it into a stew-pan, melt it and put in a large spoonful of flour, keep it flirring till it is smooth; then put in a pint of gravy, and a pint of red-port or claret, a little horse-radish, feraped, eight cloves, four blades of mace, and a dozen corns of all-spice, tie them in a little linen-rag, a bundle of sweet herbs, half a lemon, three anchovies, a little onion chopped very fine; feafon with pepper, falt, and Cayenne pepper, to your liking; flew it for half an hour, then strain it through a sieve into the pan you intend to put your fish in: let your carp be well cleaned and feal-led, then put the fith in with the fauce, and stew them very gently for half an hour; then turn them, and flew them fifteen minutes longer, put in along with your fifth fome truffles and morels fealded, some pickled mustirooms, an artichoke bottom, and about a dozen large oyster, squeeze the juice of half a lemon in, stew it five minutes; then put your carp in your dish, and pour all the fauce over. Garnish with fried sippets, and the roe of the fifti, done thus: beat the roe up well with

the yolks of two eggs, a little flour, a little lemonpeel chopped fine, some pepper, salt, and a little anchovy-liquor; have ready a pan of beef-dripping. boiling, drop the roe in, to be about as big as a crown-piece, fry it of a light brown, and put it round the dist, with some oysters fried in batter, and fome scraped horse-raddish.

N. B. Stick your fried fippets in the fish.

You may fry the carp first, if you please, but the

above is the most modern way.

Or, if you are in a great hurry, while the fauce is making, you may boil the fish in spring water, half a pint of vinegar, a little horse-raddish, and bay-leaf; put your fish in the dish, and pour the sauce over.

To dress Carps au Blue.

TAKE a brace of carp alive, and gut them, but not wash nor scale them; tie thenr to a fish drainer, and put them into a fish kettle, and pour boiling vinegar over till they are blue, or you may hold them down in a fill kettle with two forks, and another person pour the vinegar over them : put in a quart of boiling water, a handful of falt, some horse-raddish cut in flices; boil them gently twenty minutes: put a fish-plate in the dish, a napkin over that, and send them up hot. Garnish with horse-raddish. Boil half a pint of cream, and sweeten it with fine sngar for fauce in a boat or bason.

C-H A P. IV.

Of Sours and BROTHS.

To make strong Broth for Soup and Gravy.

AKE a strip of beef, a knuckle of veal, and a fcrag of mutton, put them in five gallons or water; then let it boil up, skim it clean, and season it with fix large onions, four good leeks, four heads of celery, two carrots, two turnips, a bundle of fweet herbs, fix cloves, a dozen corns of all-spice, and fome falt, fkim it very clean, and let it flew gently

for fix hours; then strain it off, and put it by for

When you want very strong gravy, take a slice of bacon, lay it in a stew-pan; take a pound of beef, cut it thin, lay it on the bacon, slice a good piece of carrot in, an onion sliced, a good crust of bread, a few sweet herbs, a little mace, cloves, nutmeg, and whole perper, an anchovy; cover it, and set it on a slow fire sive or six minutes, and pour in a quart of the above gravy; cover it close, and let it boil softly till half is wasted. This will be rich, high-brown sauce for sish, sowl, or ragoo.

Gravy for White Sauce.

TAKE a pound of any part of veal, cut it into small pieces, boil it in a quart of water with an onion, a blade of mace, two cloves, and a few whole pepper-corns. Boil it till it is as rich as you would have it.

Gravy for Turkey, Fowl, or Ragoc.

TAKE a pound of lean beef, cut and hack it well, then flour it well, put a piece of butter as big as an hen's egg into a stew-pan; when it is melted, put in your beef, fry it on all sides a little brown, then pour in three pints of boiling water, and a bundle of sweet herbs, two or three blades of mace, three or four cloves, twelve whole pepper-corns, a little bit of carrot, a little piece of crust of bread toasted brown; cover it close, and let it boil till there is about a pint or less; then season it with salt, and strain it off.

Gravy for a Fowl, when you have no Meat nor Gravy ready.

TAKE the neck, liver, and gizzard, boil them in half a pint of water, with a little piece of bread toasted brown, a little pepper and salt, and a little bit of thyme. Let them boil till there is about a quarter of a pint; then pour in half a glass of redwine, boil it and strain it, then bruise the liver well in and strain it again; thicken it with a little piece of butter rolled in stour, and it will be very good.

An ox's kidney makes good gravy, cut all to pieces, and boiled with spice, &c. as in the foregoing receipts.

You have a receipt in the beginning of the book,

in the preface, for gravies.

Vermicelli Soup.

TAKE three quarts of the broth, and one of the gravy mixed together, a quarter of a pound of vermicelli blanched in two quarts of water; put it into the foup, boil it up for ten minutes, and feafon with falt, if it wants any; put it into your tureen, with the crust of a French roll baked,

Macaroni Soup.

TAKE three quarts of the strong broth, and one of the gravy mixed together; take half a pound of small pipe-macaroni, and boil it in three quarts of water with a little butter in it, till it is tender; then strain it through a sieve, cut it in pieces of about two inches long, put it in your soup, and boil it up for ten minutes, and then send it to table in a tureen, with the crust of a French roll toassed.

Soup Cressu.

TAKE a pound of lean ham, and cut it into small bits, and put at the bottom of a stew-pan, then cut a French roll and put over the ham; take two dozen heads of celery cut small, sixonions, two turnips, one carrot, cut and washed very clean, six cloves, sour blades of mace, two handfuls of water cresses; put them all into the stew-pan, with a pint of good broth; cover them close, and sweat it gently for twenty minutes, then sill it up with veal broth, and stew it sour hours; rub it through a sine sieve, or cloth, put it in your pan again; season it with salt and a little Cayenne pepper; give it a simmer up, and send it to table hot with some French roll soaster hard in it. Boil a handful of cresses till tender in water, and put it over the bread.

To make Multion or Veal Gravy.

CUT and hack your veal well, fet it on the fire with water, sweet herbs, mace, and pepper. Let it boil till it is as good as you would have it, then strain it off. Your fine cooks always, if they can, chop a partridge or two, and put them in ogravics.

To make a strong Fish Gravy.

TAKE two or three eels, or any fish you have, skin or scale them, gut them and wash them from grit, cut them into little pieces, put them into a sauce pan, cover them with water, a little crust of bread toasted brown, a blade or two of mace, and some whole pepper, a few sweet herbs, and a very little bit of lemon peel. Let it boil till it is rich and good, then have ready a piece of butter, according so your gravy; if a pint, as big as a walnut. Melt it in the sauce-pan, then shake in a little slour, and toss it about till it is brown, and then strain in the gravy to it. Let it boil a few minutes, and it will be good.

To make Plumb-Porridge for Christmas.

TAKE a leg and shin of beef, put them into eight gallons of water, and boil them till they are very tender, and when the broth is strong strain it out: wipe the pot and put in the broth again; then flice fix penny-loaves thin, cut off the top and bottom, put some of the liquor to it, cover it up and let it stand a quarter of an hour, boil it and strain it, and then put it into your pot. Let it boil a quarter of an hour, then put in five pounds of currants, clean washed and picked; let them boil a little, and put in five pounds of raifins of the fun, stoned, and two pounds of prunes, and let them boil till they swell; then put in three quarters of an ounce of mace, half an ounce of cloves, two nutnegs, all of them beat fine, and mix it with a little liquor cold, and put them in a very little while, and take off the pot, then put in three pounds of sugar, a little falt, a quart of fack, a quart of claret, and the juice of two or three lemons. You may thicken with fago instead of bread

if you please; pour them into earthen pans, and keep them for use.

· To make firong Broth to keep for Ufe.

TAKE part of a leg of beef, and the forag end of a neck of mutton, break the bones in pieces, and put to it as much water as will cover it, and a little falt; and when it boils, ikim it clean, and put into a whole onion stuck with cloves, a bunch of sweet herlis, some pepper, and a nutmeg quartered. Let these boil till the meat is boiled in pieces, and the strength boiled out of it; strain it out, and keep it for ufe.

A Craw-fift Soup.

TAKE a gallon of water, and fet it boiling; put into it a bunch of fweet herbs, three or four blades of mace, an onion stuck with cloves, pepper and falt; then have about two hundred craw fish, fave about twenty, then pick the rest from the shells, save the tails whole; beat the body and thells in a mortar, with a pint of peas, green or dry, first boiled tender in fair water; put your boiling water to it, and strain it boiling hot through a cloth till you have all the goodness out of it : set it over a flow fire or stew-hole, have ready a French roll cut very thin, and let it be very dry, put it into your foup, let it stew till half is walted, then put in a piece of butter as big as an egg into a fauce-pan, let it simmer till it has done making a noife, shake in two tea-spoonfuls of flour, stirring it about, and an onion; put in the tails of the fish, give them a shake round, put to them a pint of good gravy, let it boil four or five minutes foftly, take out the onion, and put to it a pint of the soup, stir it well together, bruise the live spawn of a hen lobster, and put it all together, and let it simmer very fostly a quarter of an hour; fry a French, roll very nice and brown, and thetwenty craw-fith; pour your foup into the dish, and lay your roll in the middle, and the craw-fish round the dish.

Fine cooks boil a brace of carp and teach, and may be alobster or two, and many more rich things, to make a craw-fish soup; but the above is full as good, and wants no addition.

To make Soup-Santen, or Gravy Soup.

TAKE fix good rashers of lean ham, put it in the hottom of a stew-pan; then put over it three pounds of lean beef, and over the beef three pounds of lean veal, fix onions cut in flices, two carrots, and two turnips fliced, two heads of celery, and a bundle of fweet herbs, fix cloves, and two blades of mace; put a little water at the bottom, draw it very gently till it tlicks, then put in a gallon of boiling water; let it flew for two hours, feafon with falt, and strain it off; then have ready a carrot cut in small slices of two inches long, and about as thick as a goofe-quill, a turnip, two heads of leeks, two heads of celery, two heads of endive cut across, two cabbage-lettuces cut across, a very little forrel and chervill; put them in a stew-pan, and sweat them for sisteen minutes gently; then put them in your foup, boil it up gently for ten minutes; put it into your tureen with a crust of French roll.

N. B. You may boil the herbs in two quarts of water for ten minutes, if you like them best so; your soup will be the clearer, or you may take one quart of the broth, page 144, and one of the following gravy, and boil the herbs that are cut fine in it for a

quarter of an hour.

A Green Peas Soup.

TAKE a knuckle of veal, and one pound of lean ham, cut them in thin flices, lay the ham at the bottom of a foup-pot, the veal upon the ham: then cut fix onions in flices and put on, two or three turnips, two carrots, three heads of celery cut fmall, a little thyme, four cloves, and four blades of mace; put a little water at the bottom, cover the pot close, and draw it gently, but do not let it flick; then put in fix quarts of boiling water, let it flew gently for four hours, and skim it well; take two quarts of green peas, and them them in some of the broth till tender; then strain them off, and put them in a marble

mortar, and beat them fine, put the liquor in, and mix them up, (if you have no mortar you must bruife them in the best manner you can): take a tammy, or a fine cloth, and rub them through till you have rubbed all the pulp out, and then put your soup in a clean pot, with half a pint of spinachjuice, and boil it up for fifteen minutes; season with falt and a little pepper: if your soup is not thick enough, take the crumb of a French roll, and boil it in a little of the soup, beat it in the mortar, and rub it through your tammy or cloth; then put it in your soup and boil it up; then put it in your foup and boil it up; then put it in your tureen; with dice of bread toasted very hard."

Another Way to make Green Peas-Soup.

TAKE a gallon of water, make it boil; then put in fix onions, four turnips, two carrots, and two heads of celery cut in flices, four cloves, four blades of mace, four cabbage lettuces cut small, stew them for an hour; then strain it off, and put in two quarts of old green peas, and boil them in the liquor till tender; then beat or bruise them, and mix them up with the broth, and rub them through a tammy or cloth, and put it in a clean pot, with half a pint of spinach juice, and boil it up sisteen minutes, season with pepper and salt to your liking: then put your soup in your tureen, with small dices of bread toassed very hard.

A Peas-Soup for Winter:

TAKE about four pounds of lean beef, cut it in small pieces, about a pound of lean bacon, or pickled pork, fet it on the fire with two gallons of water, let it boil, and skim it well; then put in fix onions, two turnips, one carrot, and four heads of celery cut small, and put in a quart of split peas; boil it gently for three hours; then strain them through a tieve, and rub the peas well through; then put your soup in a clean pot, and put in some dried mint rubbed very sine to powder, cut the white of sour heads of celery, and two turnips in dices, and boil them in a quart of water for sisteen minutes; then strain them

off, and put them in your foup, take a dozen of finall rashers of bacon fried, and put them into your foup, season with pepper and salt to your liking, boil it up for sisteen minutes; then put it in your tureen, with dices of bread fried very crisp.

Another Way to make it.

WHEN you boil a leg of pork, or a good piece of beef, fave the liquor. When it is cold, take off the fat; the next day, boil a leg of mutton, fave the liquor, and when it is cold take off the fat, fet it on the tite, with two quarts of peas. Let them boil till they are tender, then put in the pork or beef liquor, with the ingredients as above, and let it boil till it is as thick as you would have it, allowing for the boiling again; then strain it off, and add the ingredients as above. You may make your foup of vealor mutton gravy if you please, that is according to your fancy.

A Chesnut Soup.

TAKE halfa hundred of chefnuts, pick them, put then in an earthen pan, and fet them in the oven half an hour, or roaft them gently over a flow fire, but take care they do not burn; then peel them, and fet them to stew in a quart of good beef, veal, or mutton broth, till they are quite tender. In the mean time, take a piece or flice of ham, or bacon, a pound of veal, a pigeon beat to pieces, a bundle of fweet herbs, an onion, a little pepper and mace, and a piece of carrot; lay the bacon at the bottom of a flew-pan, and lay the meat and ingredients at top. Set it over a flow fire till it begins to stick to the pan, then put in a crust of bread, and pour intwo quarts of broth. Let it boil foftly till one third is wafted; then strain it off, and add to it the chesnuts. Season it with falt, and let it boil till it is well tasted, stew two pigeons in it, and fry a French roll crifp; lay the roll in the middle of the dish, and the pigeons on each fide; pour in the foup, and fend it away hot.

Hare Soup.

TAKE and cut a large hare into pieces, and put it into an earthen mug, with three blades of mace,

two large onions, a little falt, a red herring, half a dozen large morels, a pint of red wine, and three quarts of water; bake it three hours in a quick oven, and then strain it into a stew pan; have ready boiled four onnces of French barley, and put in; just scald the liver, and rub it through a sieve with a wooden spoon; put it into the soup, set it over the sire, and keep it stirring, but it must not boil. Send it up with crisp bread in it.

Soup à la Reine.

TAKE a pound of lean ham and cut it finall, and put it at the bottom of a foup-pot; cut a knuckle of real into pieces, and put in, and an old fowl cut in pieces; put three blades of mace, four onions, fix heads of celery, two turnips, one carrot, a bundle of fweet herbs washed clean; put in half a pint of water, and cover it close, and sweat it gently for half an hour, but be careful it don't burn, for that will spoil it; then pour in boiling water enough to cover it, and let it stew till all the goodness is out, then strain it into a clean pan, and let it fland half an hour tofettle, then (kim it well, and pour it off the fettlings' into a clean pan, boil half a pint of cream, and pour upon the crumb of a halfpenny roll, and let it foak well. Take half a pound of almonds; blanch them, and beat them in a marble mortar as fine as you can, putting now and then a little cream to keep them from boiling: take the yolks of fix hard eggs, and the roll and cream; and put to the almonds, and beat them up together in your broth; rub it through a fine hair sieve or cloth, till all the goodness is rubbed through, and put it into a flew pan; keep stirring it till it boils, and skim off the froth as it rifes. Sealon with falt, and then pour it into your tureen, with three flices of French roll-crifpt before the fire.

To make Mutton Broth.

TAKE a neck of mutton about fix pounds, cut it in two, boil the ferag in a gallon of water, skim it well, then put in a little bundle of sweet herbs, an onion, and a good crust of bread. Let it boil an

hour, then put in the other part of the mutton, a turnip or two, some dried marigolds, a few cives chopped fine, a little parsley chopped small, then put in these, about a quarter of an hour after your broth is enough. Season it with falt; or you may put in a quarter of a pound of barley or rice at first. Some love it thickened with oatmeal, and some with bread; and some love it seasoned with mace, instead of sweet herbs and onion. All this is fancy, and different palates. If you boil turnips for sauce, do not boil all in the pot, it makes the broth too strong of them, but boil them in a sauce-pan.

Beef Broth.

TAKE a leg of beef, crack the bone in two or three parts, wash it clean, put it into a pot with a gallon of water, skim it well, then put in two or three blades of mace, a little bundle of parsley, and a good crust of bread. Let it boil till the beef is quite tender, and the sinews. Toast some bread and cut it in dice, and put in your tureen; lay in the meat, and pour the soup in.

To make Scotch Barley-Broth.

TAKE a leg of beef, chop it all to pieces, boil it in three gallons of water, with a piece of carrot and crust of bread, till it is half boiled away; then strain it off, and put it into the pot again with half a pound of barley, four or sive heads of celery washed clean and cut small, a large onion, a bundle of sweet herbs, a little parsley chopped small, and a few marigolds. Let this boil an honr. Take a cock, or a large fowl, clean picked and washed, and put into the pot; boil it till the broth is quite good, then season with falt, and fend to table, with the fowl in the middle. This broth is very good without the fowl. Take out the onion and sweet herbs before you fend it to table.

Some make this broth with a slieep's head instead of a leg of beef, and it is very good; but you must chop the head all to pieces. The thick flank (about fix pounds to fix quarts of water) makes good broth; then put the barley in with the meat, first skim it well, boil it an hour very foftly, then put in the above ingredients, with turnips and carrots clean feraped and pared, and cut in little pieces. Boil all together foftly till the broth is very good; then feafon it with falt, and fend to table, with the beef in the middle, turnips and carrots round, and pour the broth over all.

To make Hodge-Pedye.

TAKE a piece of beef, fat and lean together, about a pound of veal, a pound of forag of mutton, cut all into little pieces, fet it on the fire, with two quarts of water, an ounce of barley, an onion, a little bundle of fweet herbs, three or four heads of celery washed clean and cut small, a little mace, two or three cloves, some whole pepper, tied all in a muslin rag, and put to the meat three turnips pared and cut in two, a large carrot feraped clean and cut in fix pieces, a little lettuce cut small, put all in the pot and cover it close. Let it stew very fostly over a flow fire five or fix hours; take out the spice, sweet herbs and onion, and pour all into a foup dish, and send it to table; first season it with falt. Half a pint of green peas, when it is the feafon for them, is very good. If you let this boil fast, it will waste too much; therefore you cannot do it too flow, if it doesbut simmer. All other stews you have in the foregoing chapter; and foups in the chapter of Lent.

Hodge-Podge of Mutton.

TAKE a neck of mutton of about fix pounds, cut about fix pounds of the best end whole, cut the rest into chops, and put them into a stew-pan or little pot; put in two large onions whole, two heads of celery, sour turnips whole, a carrot cut in pieces, a small stay or cabbage, all washed clean; stew it gently till you have drawn all the gravy out, but be sure it don't burn; put in about three quarts of beiling water, and let it stew gently for shree hours: put in a spoonful of browning, and season it with salt; skim off all the sat clean. Pour your meat in a roup-dish, and pour the herbs over, and pour the

H 5

foup over all. Garniss with toasted sippets. You put only the best end, and leave out the chops.

Partridge Soup.

TAKE two large old partridges, skin them and cut them into pieces, with three or four slices of ham, a little celery, and three large onions cut in slices; fry them in butter till they are brown; be sure not to burn them; then put to them three quarts of boiling water, with a sew pepper-corns and a little salt; stew it very gently for two hours, then strain it and put some stewed celery and white bread. Serve it up-hot in a tureen.

To make Portable Soup.

TAKE two-legs of beef, of about fifty pounds. weight, take off all the skin and fat as well as you can, then take all the meat and finews clear from thebones, which meat put into a large pot, and put to it eight or nine gallons of foft water; first make it boil, then put in twelve anchovies, an ounce of mace, a quarter of an ounce of cloves, an ounce of wholepepper black and white together, fix large onions peeled and cut in two, a little bundle of thyme, fweet marjoram, and winter-favory, the dry hard crust of a. two-penny loaf, stir it all together, and cover it close, lay a weight on the cover to keep it close down, and let it boil foftly for eight or nine hours, then uncover. it, and stir it together; cover it close again, and let it boil till it is rich good jelly, which you will know by taking a little out now and then, and letting it cool. When you think it is a rich jelly, take it off, strain it through a coarse hair bag, and press it hard; then strain it through a hair sieve into a large earthen pan: when it is quite cold, take off the four and far, and take the fine jelly clear from the fettlings at bottom, and then put the jelly into a large deep welltinned stew-pan. Set it over a stove with a slow fire, keep stirring it often, and take great care it neither flicks to the pan or burns. When you find the jelly very stiff and thick, as it will be in lumps about the pan take it out, and put it into a large deep chinacups, or well-glazed earthen ware. Fill the pan twothirds full of water, and when the water boils, fet it in your cups. Be fure and water gets into the cups, and keep the water boiling foftly all the time till you find the jelly is like a stiff glue; take out the cups, and when they are cool, turn out the glue into a coarse new flannel. Let it lay eight or nine hours; and then put it into the fun till it is quite hard and dry. Put it intotin boxes, with a piece of writingpaper between each piece, and keep them in a dry

place.

When you use it, pour boiling water on it, and ftir it all the time till it is melted. Season with salt to your palate. A piece as big as a large walnut will make a pint of water very rich; but as to that you are to make it as good as you please; if for soup, fry a French roll and lay it in the middle of the dish, and when the glue is dissolved in the water, give it a boil and pour it into a dish. If you chuse it for change, you may boil either rice or barley, vermicelli, celery cut small, or truffles or morels; but let them be very tenderly boiled in the water before you stir in the glue, and then give it a boil all together. You may when you would have it very fine, add force-meat balls, cock's-combs, or a palate boiled very tender, and cut into little bits; but it will be very rich and good without any of these ingredients.

If for gravy, pour the boiling water on to what, quantity you think proper; and when it is diffolved, add what ingredients you pleafe, as in other fauces. This is only in the room of a rich good gravy. You may make your fauce either weak or ffrong, by adding more or less; or you may make it of veal, or of

mutton the same way.

Rules to be observed in making Sours or BROTHS.

FIRST take great care the pots or fauce-pans and covers be very clean and free from all greafe and fand, and that they be well tinned, for fear of giving the broths and foups any braffy tafte. If you have time to flew as foftly as you can, it will both have a finer flavour, and the meat will be tenderer. But

then observe, when you make foups or broths for present use, if it is to be done fostly, do not put much more water than you intend to have foup or broth; and if you have the convenience of an earthen pan or pipkin, fet it on wood embers till it boils, then skim it, and put in your feafoning; cover it close, and fet it on embers, fo that it may do very foftly for some time, and both the meatand broth will be delicious. You must observe in all broths and soups, that one thing does not taste more than another; but that the taste be equal, and that it has a fine agreeable relish, according to what you defign it for; and you must be fure, that all the greens and herbs you put in be cleaned, washed, and picked.

CHAP. VII.

OF PUDDINGS.

An Oat Pudding to Bake.

F oats decorticated take two pounds, and new milk enough to drown it sich milk enough to drown it, eight ounces of raifins of the fun stoned, an equal quantity of currants neatly picked, a pound of fweet fuet finely fired, fix new-laid eggs well beat : feason with nutmeg, beaten ginger, and falt; mix it all well together; it will make a better pudding than rice.

To make a Calf's-Foot Pudding.

TAKE of calves feet one pound minced very fine, the fat and the brown to be taken out, a pound and an half of fuet, pick off all the ikin and fhred it fmall, fix eggs, but half the whites, beat them well, the crumb of a halfpenny roll grated, a pound of currants, clean picked and washed, and rubbed in a cloth; milk as much as will moisten it with the eggs, a handful of flour, a little falt, nutmeg, and fugar, to season it to your taste. Boil it nine hours with your meat; when it is done, lay it in your diffi, and pour melted butter over it. It is very good with white-wine and fugar in the butter.

To make a Path-Pudding.

TAKE a quantity of the pith of an ox, and let it lie all night in water to foak out the blood; the next morning strip it out of the skin, and beat it with the back of a spoon in orange water till it is as fine as pap, then take three pints of thick cream, and boil in it two or three blades of mace, a nutmeg quartered, a stick of cinnamon; then take half a pound of the best Jordan almonds, blanched in cold water. then beat them with a little of the cream, and as it dries put in more cream, and when they are all beaten ftrain the cream from them to the pith, then take the yolks of ten eggs, the whites of but two, beat them very well, and put them to the ingredients, take a spoonful of grated bread, or Naples biscuit, mingles all these together, with half a pound of fine sugar, and the marrow of four large bones, and a little falt; fill them in a small ox or hog's guts, or bake in a disha, with a puff paste under it, and round the edges.

To make a Marrow-Pudding.

TAKE a quart of cream or milk, and a quarter of a pound of Naples biscuit, put them on the fire in a stew-pan, and boil them up, then take the yolks of eight eggs, the whites of four beat up very fine, a little moist sugar, some marrow chopped ; mix all well together, and put them on the fire, keep it stirring till it is thick, then take it off the fire, and keep it stirring till it is cold; when it is almost cold, put in a small glass of brandy, one of fack, and a spoonful of orange flower water; then have ready your diffa rimmed with puff-paste, put your stuff in, sprinkle some currants that have been well washed in cold water, and rubbed clean in a cloth, fome marrow cut in flices, and some candied lemon, orange, and citron, cut in shreds, and send it to the oven, three quarters of an hour will bake it, fend it up hot.

A boiled Suet-Pudding:

TAKE a quart of milk, four spoonfuls of flour, a pound of suet shred small, four eggs, one spoonful of beaten ginger, a tea-spoonful of salt; mix the eggs and flour with a pint of the milk very thick, and with the seasoning mix in the rest of the milk and suet. Let your batter be pretty thick, and boil it two hours.

A boiled Plumb Pudding.

TAKE a pound of fuet cut in little pieces, not too fine, a pound of currants, and a pound of raifins stoned, eight eggs, half the whites, half a nutmeg grated, and a tea-spoonful of beaten ginger, a pound of flour, a pint of milk; beat the eggs first, then half the milk, beat them together, and by degrees stir in the flour, then the fuet, spice, and fruit, and as much milk as will mix it well together very thick. Boil it five hours.

A Hunting - Pudding:

TAKE ten eggs, the whites of fix, and all the yolks, beat them up well with half a pint of cream, fix spoonfuls of flour, one pound of beet-succhopped small, a pound of currants well washed and picked, a pound of jar raisins stoned and chopped small, two ounces of caudied citron, orange, and lemon shred sine, put two ounces of fine sugar, a spoonful of rosewater, and a glass of brandy, half a numeg grated: mix all well together, tie it up in a cloth, and boil it four hours, be sure to put it in when the water boils, and keep it boiling all the time, turn it out into a dish, and garnish with powder sugar.

A Yorkshire Pudding.

TAKE a quart of milk, and five eggs, beat them up well together, and mix them with flour, till it is of a good pancake batter, and very smooth; put in a little salt, some grated nutmeg and ginger, butter a dripping or stying pan, and put it under a piece of beef, mutton, or a loin of veal, that is roasting, and then put in your batter, and when the top-side is

brown cut it in fquare pieces, and turn it, and then let the under fide be brown; then put it in a hot dish as clear of fat as you can, and fend it to table hot.

Vermicelli Pudding.

TAKE a quarter of a pound of vermicelli, and boil it in a pint of milk till it is tender, with a flick of cinnamon, then take out the cinnamon, and put in half a pint of cream, a quarter of a pound of butter melted, a quarter of a pound of fugar, with the yolks of four eggs well beat, put it in a diffi with or without paste round the rim, and bake it three quarters of an hour, or if you like it for variety, you may add half a pound of currants clean washed and picked, or a handful of marrow chopped fine, or both.

A Steak-Pudding.

MAKE a good crust, with suet spread sine with shour, and mix it up with cold water. Season it with a little salt, and make a pretty stiff crust, about two pounds of suet to a quarter of a peck of slour. Letyour steaks be either beef or mutton, well seasoned with pepper and salt, make it up as you do an apple-pudding, tie it in a cloth, and put it into the water boiling. If it be a large pudding, it will take five hours; if a small one, three hours. This is the best crust for an apple-pudding. Pigeons eat well this way.

Suet Dumplings.

TAKE a pint of milk, four eggs, a pound of fuet, and a pound of currants, two tea-spoonfuls of salt, three of ginger, first take half the milk, and mix it like a thick batter, then put the eggs, and the salt and ginger, then the rest of the milk by degrees, with the suct and currants, and slour, to make it like a light paste. When the water boils, make them inrolls as big as a large turkey's egg, with a little flour, then slat them, and throw them into boiling water. Move them softly, that they do not slick together, keep the water boiling all the time, and half an hour will boil them.

An Oxford Pudding.

A-quarter of a pound of biscuit grated, a quarter of a pound of currants clean washed and picked, a quarter of a pound of suet shred small, half a large spoonful of powder sugar, a very little salt, and some grated nutmeg, mix all well together, then take two yolks of eggs, and make it up in balls as bigs as a turkey's egg. Fry them in fresh butter of a fine light brown; for sauce have melted butter and sugar, with a little sack or white-wine. You must mind to keep the pan shaking about, that they may be all of a fine light brown.

All other puddings you have in the Lent chapter:

Rules to be observed in making Puddings, &c.

IN boiled puddings, take great care the bag or cloth be very clean; not foapy, but dipped in hot water, and well floured. If a bread pudding lie it very loofe, if a batter pudding, tie it close, and be: fure the water boils when you put the pudding in, and you should move the puddings in the pot now and then, for fear they stick. When you make a batterpudding, first mix the flour well with a little milk, then put in the ingredients by degrees, and it will be. fmooth and not have lumps, but for a plain batterpudding, the best way is to strain it through a coarse. hair fieve, that it may neither have lumps, nor the. treadles of the eggs: and for all other puddings, strain. the eggs when they are beat. If you boil them in wooden bowls, or china diffies, butter the infide before you put in your batter, and for all baked puddings, butter the pan or diffi before the pudding is. put in.

CHAP. VIII.

OF PIES.

To make a very fine sweet Lamb or Veal Pie.

CEASON your lamb with falt, pepper, cloves, mace, and nutmeg, all beat fine, to your palate. Cut your lamb or veal into little pieces; make a good puff-paste crust, lay it into your dish, then lay in your meat, strew on it some stoned raisins and currants clean washed, and some sugar; then lay on it some force-meat balls made sweet, and in the summer fome artichoke-bottoms boiled, and scalded grapes in the winter. Boil Spanish potatoes cut in pieces, candied citron, candied orange, and lemon peel, and three or four blades of mace, put butter on the top, close up your pie, and bake it. Have ready against It comes out of the oven a caudle made thus: 'take a pint of white-wine, and mix in the yolks of three egg, ftir it well together over the fire, stir in sugar enough to fweeten it, and squeeze in the juice of a lemon, pour it hot into your pie, and close it up again. Send it hot to table.

A Savoury Veal Pie.

TAKE a breast of veal, cut it into pieces, season it with pepper and salt, lay it all into your crust, boil fix or eight eggs hard, take only the yolks, put them into the pie here and there, fill your dish almost sull, of water, put on the lid, and bake it well, or your may put some force-meat balls in.

To make a Savoury Lamb or Veal Pie.

MAKE a good puff-paste crust, cut your meat into pieces, season it to your palate with pepper, salt, mace, cloves, and nutmeg finely beat, lay it into your crust with a few lamb-stones and sweetbreads seasoned as your meat, also some oysters and forcemeat balls, hard yolks of eggs, and the tops of aspa-

ragus two inches long, first boiled green; put butter all over the pie, put on the lid, and set it in a quick oven an hour and a half, and then have ready the liquor, made thus, take a pint of gravy, the oviter liquor, a gill of red-wine, a little grated num g; mix all together, with the yolks of two or three eggs bear, and keep it stirring one way all the time. When it boils, pour it into your pie, put on the lid again. Send it hot to table. You must make liquor according to your pie.

To make a Calf's Foot Pie.

FIRST fet your calf's feet on in a fauce-pan, in three quarts of water, with three or four blades of mace, let them boil foftly till there is about a pint and half, then take out your feet, strain the liquor, and make a good crust, cover your dish, then pick off the stelling the bones, lay half in the dish, strew half a pound of currants clean washed and picked over, and half apound of raisins stoned, lay on the rest of the meat, then skim the liquor, sweeten it to the palate, and put in half a pint of white-wine, pour it into the dish, put on your lid, and bake it an hour and a half.

To make an Olive-Pier

MAKE your crust ready, then take thin collops of the best end of a leg of veal, as many as you think will fill your pie, hack them with the back of a knife, and season them with salt, pepper, cloves, and mace, wash over your collops with a bunch of seathers dipped in eggs, and have in readiness a good handful of sweet herbs shred small. The herbs must be thyme, parsley, and spinach, the yolks of eight hard eggs minced, and a few oysters parboiled and chopped, some beef suet shred very sine, mix these together, and strew them over your collops, then sprinkle a little orange slower water over them, roll the collops up very close, and lay them in your pie, strewing the seasoning over what is lest, put the butter on the top, and close your pie. When it comes out of the oven, have ready some gravy hot, with one anchovy dis-

folved in gravy, pour it in boiling hot. You may put in artichoke-bottoms and chefnuts, if you pleafe. You may leave out the orange-flower water, if you do not like it.

To season an Egg-Pie.

BOIL twelve eggs hard, and shred them with one pound of beef-suet, or marrow shred sine. Season them with a little cinnamon and nutmeg beat sine, one pound of currants clean washed and picked, two or three spoonfuls of cream, and a little sack and rosewater mixed all together, and fill the pie. When it is baked, stir in half a pound fresh butter, and the juice of a lemon.

To make a Mutton-Pie.

TAKE a loin of mutton, take off the skin and fate of the infide, cut it into steaks, season it well with pepper and salt to your palate. Lay it into your crust, fill it, pour in as much water as will almost fill the dish; then put on the crust, and bake it well:

A Beef-Steak Pie.

TAKE fine rump steaks, beat them with a rollingpin, then season them with pepper and salt, according to your palate. Make a good crust, lay in your steaks, fill your dish, then pour in as much water as will half fill the dish. Put on the crust, and bake it well.

A Ham-Pie.

TAKE fome cold boiled ham, and slice it about an half inch thick, make a good crust, and thick, over the dish, and lay a layer of ham, shake a little pepper over it, then take a large young sowl clean picked, gutted, washed, and singed; put a little pepper and falt in the belly, and rub a little falt on the outside; lay the sowl on the ham, boil some eggs hard, put in the yolks, and cover all with ham, then shake some pepper on the ham, and put on the top crust. Bake it well, have ready when it comes out of the oven some very rich beef gravy, enough to fill the pie, lay on the crust again, and send it to table hot. If you put two large sowls

in, they will make a fine pie, but that is according to your company, more or less. The larger the pie, the finer the meat eats. The crust must be the same you make for a venison-pasty. You should pour a little strong gravy into the pie when you make it, just to bake the meat, and then fill it up when it comes out of the oven. Boil some truffles and morels, and put into the pie, which is a great addition, and some fresh mushrooms, or dried ones.

To make a Pigeon-Pie.

MAKE a puff-paste crust, cover your dish, let your pigeons be very nicely picked and cleaned, feafon them with pepper and falt, and put a good piece of fine fresh butter, with pepper and falt in their bellies: lay them in your pan, the necks. gizzards, livers, pinions, and hearts, lay between, with the yolk of a hard egg and beef-steak in the middle; put as much water as will almost fill the dist, lay on the top crust, and bake it well. This is the best way to make a pigeon-pie, but the French fill the pigeons with a very high force-meat, and lay force meat balls round the infide; with asparagus-tops, artichoke-bottoms, mushrooms, trusses and morels, and season high, but that is according to different palates.

To make a Giblet-Pie.

TAKE two pair of giblets nicely cleaned, put all but the livers into a fauce-pan; with two quarts of water, twenty corns of whole pepper, three blades of mace, a bundles of fweet herbs, and a large onion; cover them close; and let them stew very fostly till they are quite tender, then have a good crust ready, cover your dish, lay a fine rump steak at the bottomy feafoned with pepper and falt; then lay in your giblets with the livers, and strain the liquor they were stewed in. Season it with falt, and pour into your pie; put on the lid, and bake it an hour and a half

To make a Duck-Pic.

MAKE a pust-paste crust, take two ducks, scale them and make them very clean, cut off the feet, the pinions, the neck, and head, all clean picked and fealded, with the gizzards, livers and hearts; pick out all the fat of the infide, lay a crust all over the dish, season the ducks with pepper and salt, infide and out, lay them in your dish, and the giblets at each end seasoned; put in as much water as will almost fill the pie, lay on the crust, and bake it, but not too much.

To make a Chicken-Pie.

MAKE a puff-paste crust, take two chickens, cut them to pieces, feafon them with pepper and falt, a little beaten mace, lay a force-meat made thus round the fide of the dish: take half a pound of veal, half a pound of fuet, beat them quite fine in a marble mortar, with as much crumbs of bread; feafon it with a little pepper and falt, an anchovy with the liquor, cut the anchovy to pieces, a little lemon-peel cut very fine and shred small, a very little thyme, mix all together with the yolk of an egg, make some into round balls, about twelve, the rest lay round the dish. Lay in one chicken over the bottom of the dish, take two fweet-breads, cut them into five or fix pieces, lay them all over, feason them with pepper and salt, strew over them half an ounce of truffles and morels, two or three artichoke bottoms cut to pieces, a few cock's combs, if you have them, a palate boiled tenderand cut to pieces; then lay on the other part of the chicken, put halfa pint of water in, and cover the pie; bake it well, and when it comes out of the oven, fill it with good gravy, lay it on the crust, and send it to table.

To make a Cheshire Pork-Pie.

TAKE a loin of pork, skin it, cut it into steaks, season it with falt, nutmeg, and pepper; make a good crust, lay a layer of pork, then a large layer of pippins pared and cored, a little sugar, enough to sweeten the pie, then another layer of pork; put in half a pint of white-wine, lay some butter on the top, and close your pie. If your pie be large, it will take a pint of white-wine.

To make a Devonshire Squab-Pic.

MAKE a good crust, cover the distribution a layer of sliced pippins, then a layer

of mutton steaks cut from the loin, well seasoned with pepper and salt, then another layer of pippins: peel some ontons and slice them thin, lay a layer all over the apples; then a layer of mutton, then pippins and onions, pour in a pint of water; so close your pie and bake it.

To make an Ox-Cheek-pie.

FIRST bake your ox-check as at other times, but not too much, put it in the oven over night, and then it will be ready the next day; make a fine puffpaste crust, and let your side and top crust be thick; let your dish be deep to hold a good deal of gravy, cover your d'sh with crust, then cut off all the flesh, kernels, and fat of the head, with the palate cut in pieces, cut the meat into. little pieces as vou do for a hash, lay in the meat, take an ounce of truffles and morels and throw them over the meat, the volks of fix eggs boiled hard, a gill of pickled mushrooms, or fresh ones are better, if you have them; put in a good many force-meat balls, a few artichoke bottoms and asparagus tops, if you have any. Season your ; ie with pepper and falt to your palate, and fill the pie with the gravy it was baked in. If the headberightly feafoned when it comes out of the oven, it will want very little more; put on the lid, and bake it. When the crust is done, your pie will be enough.

To make a Shropshire Pic.

FIRST make a good puff-paste crust, then cut two rabbits to pieces, with two pounds of sat pork out into little pieces; season both with pepper and salt to your liking, then cover your dish with crust, and lay in your rabbits. Mix the park with them, take the livers of the rabbits, parboil them, and beat them in a mortar, with as much sat bacon, a little sweet herbs, and some oysters, if you have them. Season with pepper, and salt, and nutmeg; mix it up with the yolk of an egg and make it into balls. Lay them here and there in your pic, some artichoke bottoms, cut in dice, and cock's-combs, if you have them, grate a small nutmeg over the meat, then pour in half a pint of red wine, and half a pint of

water. Close your pie, and bake it an hour and a . half in a quick but not too fierce an oven.

To make a Yorkshire Christmas Pie.

FIRST make a good flanding crust, let the wall and bottom be very thick; bone a turkey, a goofe, a fowl, a partridge, and a pigeon. Seafon them all very well, take half an ounce of mace, halt an ounce of nutmegs, a quarter of an ounce of cloves, and half an ounce of black pepper, all beat fine together, two large spoonfuls of salt, and then mix them together. Open the fowls all down the back, and bone them; first the pigeon, then the partridge; cover them; then the fowl, then the goofe, and then the turkey, which must be large; season them all well first, and lay them in the cruft, fo as it will look only like a whole turkey; then have a hare ready cased, and wiped with a clean cloth. Cut it to pieces, that is joint it; feafon it, and lay it as close as you can on one fide; on the other fide woodcock, moor game, and what fort of wild fowl you can get. Season them well, and lay them close; put at least four pounds of butter into the pie, then lay on your lid, which must be a very thick one, and let it be well baked. It must have a very hot oven, and will take at least four hours.

This crust will take a bushel of flour. In this chapter you will fee how to make it. These pies are 🤲 often fent to London in a box, as prefents; therefore

the walls must be well built.

To make a Goofe-Pie.

HALF a peck of flour will make the walls of a goose-pie, made as in the receipts for crust. Raise your crust just big enough to hold a large goose; first have a pickled dried tongue boiled tender enough to peel, cut off the root, bone a goofe and a large fowl; take half a quarter of an ounce of mace beat fine, a large tea-spoonful of beaten pepper, three tea-spoonfuls of falt; mix all together, scason your fowl and goofe with it, then lay the fowl in the goofe, and tongue in the fowl, and the goose in the same form as if whole, Put half a pound of butter on the tor, and lay on the lid. This pie is delicious, either hot

or cold, and will keep a great while. A flice of this pie cut down across makes a pretty little side-dish for supper.

To make a Venison Pasty.

TAKE a neck and breast of venison, bone it, feafon it with pepper and falt according to your palate. Cut the breast in two or three pieces; but do not cut the fat off the neck if you can help it. Lay in the breast and neck-end first, and the best end of the neck on the top, that the fat may be whole; make a goodrich puff-paste crust, and rim your dish, then lay in your venison, put in half a pound of butter, about a quarter of a pint of water, then put a very thick paste over, and ornament it in any form you please with leaves, &c. cut in paste, and let it be baked three hours in a very quick oven. Put a slieet of buttered paper over it to keep it from fcorching. In the mean time fet on the bones of the venifon in two quarts of water, with two or three blades of mace, an onion, a little piece of crust baked crisp and brown, a little whole pepper, covered close, and let it hoil foftly over a flow fire, till above half is walted, then strain it off. When the pasty comes out of the oven lift up the lid, and pour in the gravy.

When your venison is not fat enough, take the fat of a loin of mutton, steeped in a little rape vinegar and red wine twenty-four hours, then lay it on the top of the venison, and close your pasty. It is a wrong notion of some people to think that venison cannot be baked enough, and will first bake it in a falfe crust; and then bake it in the pasty, by this time the ane flavour of the venison is gone. Now if you want it to be very tender, wash it in warm milk and water, dry it in clean cloths till it is very dry, then rub it all over with vinegar, and hang it in the air. Keep it as long as you think proper; it will keep thus a fortnight good; but be fure there is no moifinefs about it; if there is, you must dry it well, and throw ginger over it, and it will keep a long time. When vou use it, just dip it in lukewarm water, and dry it. Bake it in a quick oven; if it is a large pasty it will

take three hours; then your venifon will be tender, and have all the fine flavour. The floulder makes a pretty pasty, boned and made as above with the mutton fat

A loin of mutton makes a fine pasty; take a large fat loin of mutton, let it hang four or five days, then bone it, leaving the meat as whole as you can; lay the meat twenty-four hours in half a pint of redwine and half a pint of rape-vinegar; then take it out of the pickle, and order it as you do a pasty, and boil the bones in the fame manner, to fill the pasty, when it comes out of the oven.

Tomake a Calf's-head Fie.

CLEANSE your head very well, and boil it till it is very tender; then take off the fleth as whole as you can, take out the eyes, and flice the tongue; make a good puff-paste crust, cover the dish, lay on your meat, throw over it the tongue, lay the eyes cut in two at each corner. Season it with a little pepper and falt, pour in half a pint of the liquor it was boiled in, lay a thin top-crust on, and bake it an hour in a quick oven. In the mean time boil the bones of the head in two quarts of liquor, with two or three blades of mace, half a quarter of an ounce of whole pepper, a large onion, and a bundle of fweet herbs. Let it boil till there is about a pint, then strain it off, and add two spoonfuls of catchup, three of red wine, a piece of butter as big as a walnut rolled in flour, half an ounce of truffles and morels. Seafon with falt to your palate. Boil it, and have half the brains boiled with fonce fage; beat them, and twelve leaves of fage chopped fine, stir all together and give it a boil; take the other part of the brains, and beat them with some of the fage chopped fine, a little lemon-peel minced fine, and half a fmall nutmeg grated. Beat it up with an egg, and fig it in little cakes of a fine light brown; boil fix eggs hard, take only the yolks; when your pie comes out of the oven take off the lid, lay the eggs and cakes over it, and pour the fauce all over. Send it to table hot without the lid. This is a fine dish. You may put

in it as many fine things as you please, but it wants no more addition.

To make a Tart.

FIRST make a fine puff-paste, cover your dist with the crust, make a good force-meat thus: take a pound of veal and a pound of beef fuet, cut them small, and beat then fine in a mortar. Season it with a small nutmeg grated, a little lemon peel shred fine, a few sweet herbs, not too much, a little pepper and falt just enough to season it, the crumb of a pennyloaf rubbed fine; mix it up with the yolk of an egg, make one-third into balls, and the rest lay round the fides of the dish. Get two large veal sweetbreads, cut each into four pieces; two pair of lamb-stones, each cut in two; twelve cock's-combs, half an ounce of truffles and morels, four artichoke bottoms, cut each into four pieces, a few asparagus tops, some fresh mushrooms, and some pickled; put all together in your dish.

Lay first your sweetbreads, then your artichoke bottoms, then the cook's-combs, then the truffles and morels, then the asparagus, then the mushrooms, and then the force-meat balls. Season the sweetbreads with pepper and falt; fill your pie with water, and put on the crust. Bake it two hours.

As to the fruit and fish pies, you have them in the

chapter for Lent.

To make Mince-Pies the best IV ay.

TAKE three pounds of fuet shred fine, and chopped as small as possible; two pounds of raisins stoned, and chopped as sine as possible; two pounds of currants nicely picked, washed, rubbed, and dried at the fire; half a hundred of fine pippins, pared, cored, and chopped small; half a pound of fine sugar pounded sine; a quarter of an ounce of mace, a quarter of an ounce of cloves, two large nutmegs, all beat fine; put all together into a great pan, and mix it well together with half a pint of brandy, and half a pint of sack; put it down close in a stone pot, and it will keep good sour months.

When you make your pies, take a little dish, something bigger than a foup plate, lay a very thin crust all over it, lay a thin layer of meat, and then a thin layer of citron cut very thin, then a layer of mince meat, and a layer of orange peel cut thin, over that a little meat, squeeze half the juice of a fine Seville orange or lemon, lay on your crust and bake it nicely. These pies eat finely cold. If you make them in little patties, mix your meat and fweet-incats accordingly. If you chuse meat in your pies, parboil a neat's tongue, peel it, and chop the meat as fine as. possible, and mix with the rest; or two pounds of the infide of a firloin of beef boiled. But von must double the quantity of fruit when you use meat.

Tort de May.

MAKE puff-paste, and lay round your dish, then a layer of biscuit, and a layer of butter and marrow, then a layer of all forts of sweetmeats, or as many as you have, and so do till your dish is full; then boil a quart of cream, and thicken it with four eggs, and a spoonful of orange flower water. Sweeten it with sugar to your palate, and pour over the rest. Half an hour will bake it.

To make Orange or Lemon Tarts.

TAKE fix large lemons, and rub them very well with falt, and put them in water for two days, with a handful of falt in it; then change them into frefla water every day (without falt), for a fortnight, then boil them for two or three hours till they are tender, then cut them into half-quarters, and then cut them three corners-ways, as thin as you can: take fix pippins pared, cored, and quartered, and a pint of fair water. Let them boil till the pippins break; put the liquor to your orange or lemon, and half the pulp of the pippins well broken and a pound of fugar. Boil these together a quarter of an hour, then put it in a gallipot, and squeeze an orange in it; if it be a lemon tart, squeeze a lemon; two spoonfuls are enough for a tart. Your patty pans must be small and shallow. Put fine puff-paste, and very thin; a little while will

bake it. Just as your tarts are going into the oven, with a feather or brush do them over with melted butter, and then fift double-refined fugar over them, and this is a pretty iceing on them.

To make different Sorts of Tarts.

IF you bake in tin patties, butter them, and you must put a little crust all over, because of the taking them out; if in china, or glass, no crust but the top one. Lay fine sugar at the bottom, then your plums, cherries, or any other fort of fruit, and fugar at top; then put on your lid, and bake them in a flack oven. Mince-pies must be baked in tin patties, because taking them out, and puff paste is best for them. For fweet tarts the beaten crust is best; but as you fancy. You have the receipt for the crust in this chapter. Apple, pear, apricot, &c. make thus: apples and pears, pare them, cut them into quarters, and core them; cut the quarters acrofs again, fet them on in a fauce-pan, with just as much water as will barely cover them, let them fimmer on a flow fire just till the fruit is tender: put a good piece of lemon peel in the water with the fruit, then have your patties ready. Lay fine fugar at bottom, then your fruit, and a little sugar at top; that you must put in at your discretion. Pour over each tart a tea-spoonful of lemon-juice, and three tea-spoonfuls of the liquor they were boiled in; put on your lid, and bake them in a flack oven. Apricots do the fame way, only do not use lemon.

As to preferved tarts, only lay in your preferved fruit, and put on a very thin crust at top, and let them be baked as little as possible; but if you would make them very nice, have a large patty, the fize you would have your tart. Make your fugar crust, roll it as thick as a halfpenny; then butter your patties, and cover it. Shape your upper crust on a hollow thing on purpose, the fize of your patty, and mark it with a marking-iron for that purpof, in what thape you pleafe, to be hollow and open to fee the fruit through; then bake your crust in a very flack oven, not to discolour it, but to have it crisp. When the crust is cold, very carefully take it out, and fill it with what fruit you please, lay on the lid, and it is done; therefore if the tart is not eat, your sweetmeat is not the worfe, and it looks genteel.

Paste for Tarts.

ONE pound of flour, three quarters of a pound of butter; mix up together, and beat well with a rolling-pin.

Another Page for Tarts.

HALF a pound of butter, half a pound of flour, and half a pound of fugar; mix it well together, and beat it with a rolling-pin well, then roll it out thin.

Puff-Pafte.

TAKE a quarter of a peck of flour, rub in a pound of butter very fine, make it up in a light paste with cold water, just stiff enough to work it up; then roll it out about as thick as a crown piece, put a layer of butter all over; sprinkle on a little flour, double it up, and roll it out again; double it, and roll it three times; then it is fit for all forts of pies and tarts that require a puff-paste. .

A good Cruft for great Pics.

TO a peck of flour add the yolks of three eggs, then boil some water, and put in half a pound of fried fuet, and a pound and a half of butter. Skim off the butter and fuet, and as much of the liquor as will make a good light crust: work it up well, and roll it out.

A standing Crust for great Pies.

TAKE a peck of flour, and fix pounds of butter boiled in a gallon of water; faim it off into the flour, and as little of the liquor as you can; work it up well in a paste, then pull it into pieces till it is cold; then make it up into what form you will have it. This is fit for the walls of a goose pie.

A cold Crust.

TO three pounds of flour, rub in a pound and a half of butter, break in two eggs, and make it up with cold water.

A dripping Crust.

TAKE a pound and a half of beef-dripping, boil it in water, strain it, then let it stand to be cold, and take off the hard sat: scrape it, boil it sour or sive times; then work it well up into three pounds of flour, as sine as you can, and make it up into paste with cold water. It makes a very sine crust.

A Crust for Custards.

TAKE half a pound of flour, fix ounces of butter, the yolks of two eggs, three spoonfuls of cream: mix them together, and let them stand a quarter of an hour, then work it up and down, and roll it very thin.

Paste for crackling Crust.

BLANCH four handfuls of almonds, and throw them into water, then dry them in a cloth, and pound them in a mortar very fine, with a little orange-flower-water, and the white of an egg. When they are well pounded, pass them through a coarse hair-sieve, to clear them from all the lumps or clods; then spread it on a dish till it is very pliable; let it stand for a while, then roll out a piece for the undercrust, and dry it in the oven on the pie-pan, while other pastry works are making: as knots, cyphers, &c. for garnishing pies.

CHAP. IX.

FOR LENT, or a Fast-Dinner: a Number of good dishes, which you may make use of for a Table at any other Time.

A Peas-Sourp.

OIL a quart of split-peas in a gallon of water; when they are quite soft put in half a red herring, or two anchovies, a good deal of whole pepper, black and white, two or three blades of mace, four or five cloves, a bundle of fweet herbs, a large onion, and the green tops of a bunch of celery, a good bundle of dried mint; cover them close, and let them boil foftly till there are about two quarts, then ftrain it off, and have ready the white part of the celery washed clean, and cut small, and stewed tender in a quart of water, fome spinach picked and washed clean, put to the celery; let them flew till the water

is quite wasted, and put it to your soup.

Take a French roll, take out the crumb, fry the crust brown in a little fresh butter; take some spinach, stew it in a little butter, after it is boiled, and fill the roll; take the crumb, cut it in pieces, beat it in a mortar with a raw egg, a little spinach, and a little forrel, a little beaten mace, a little nutmeg, and an anchovy; then mix it up with your hand, and roll them into balls with a little flour, and cut fomebread into dice, and fry them crifp; pour your foup into your dish, put in the ball and bread, and the roll in the middle. Garnish your dish with spinach. It it wants falt, you must season it to your own palate; rub in some dried mint.

A Green Peas-Soup.

TAKE a quart of old green peas, and boil them till they are quite tender as pap, in a quart of water; then strain them through a fieve, and boil a quart of young peas in that water. In the mean time put the

old peas into a fieve, pour half a pound of melted butter over them, and strain them through the fieve with the back of a spoon, till you have got all the pulp. When the young peas are boiled enough, add the pulp and butter to the young peas and liquor; stir them together till they are smooth, and season with pepper and salt. You may fry a French roll, and let it swim in the dish. If you like it, boil a bundle of mint in the peas.

Another Green Peas-Soup.

TAKE a quart of green peas, boil them in a gallon of water, with a bundle of mint, and a few fweet herbs, mace, cloves, and whole pepper, till they are tender; then strain them, liquor and all, through a coarse sieve, till the pulp is strained. Put this liquor into a sauce-pan; put to it sour heads of celery clean washed and cut small, a handful of spinach clean washed and cut small, a lettuce cut small, a sine leek cut small, a quart of green peas, a little salt; cover them, and let them boil very softly till there are about two quarts, and that the celery is tender. Then send it to table.

Just before you send up your soup, put half a pint of spinach juice in it; but don't let it boil after.

Soup Meagre.

TAKE half a pound of butter, put it into a deep flew-pan, shake it about, and let it stand till it has done making a noise; then have ready fix middling onions peeled and cut small, throw them in, and shake them about. Take a bunch of celery clean washed and picked, cut it in pieces half as long as your singer, a large handful of spinach clean washed and picked, a good lettuce clean washed, if you have it, and cut small, a little bundle of parsley chopped sine; shake all this well together in the pan for a quarter of an hour, then shake in a little flour, stir all together, and pour into the stew-pan two quarts of boiling water. Take a handful of dry hard crust, throw in a tea-spoonful of beaten pepper, three blades of mace beat sine, stir all together, and let it boil softly for

half an hour; then take it off the fire, and beat up the yolks of two eggs, and stir in, and one spoonful of vinegar; pour it into the soup-dish, and fend it to table. If you have any green peas, boil half a pint in the soup for change.

To make an Onion Soup.

TAKE half a pound of butter, put it into a stewpan on the fire, let it all melt, and boil it till it has done making any noifé; then have ready ten or a dozen middling onions peeled and cut small, throw them into the butter, and let them fry a quarter of an hour; then shake in a little flour, stir them round; shake your pan, and let them do a few minutes longer; then pour in a quart or three pints of boiling water, flir them round; take a piece of upper crust, the stalest bread you have, about as big as the top of a penny loaf cut small, and throw it in. Season with falt to your palate. Let it boil ten minutes, stirring it often; then take it off the fire, and have ready the volks of two eggs beat fine, with half a spoonful of vinegar; mix fome of the foup with them, then flir it into your foup, and mix it well, and pour in into your dish. This is a delicious dish.

To make an Eel Soup.

TAKE eels according to the quantity of soup you would make. A pound of eels will make a pint of good soup: so to every pound of eels put a quart of water, a crust of bread, two or three blades of mace, a little whole pepper, an onion, and a bundle of sweet herbs; cover them close, and let them boil till half the liquor is wasted; then strain it, and toast some bread, cut it small, lay the bread into the dish, and pour in your soup. If you have a stew hole, see the dish over it for a minute, and send it to table. If you find your soup not rich enough, you must let it boil till it is as strong as you would have it. You may make this soup as rich and as good as if it was meat. You may add a piece of carrot to brown it.

To make a Craw-Fish Soup.

TAKE a carp, a large eel, half a thornback, cleanse and wash them clean, put them into a sauce-pan, or little pot, put to them a gallon of water, the crust of a penny loaf; skim them well, season it with mace, cloves, whole-pepper, black and white, an onion, a bundle of sweet herbs, some parsley, a piece of ginger, let them boil by themselves close covered; then take the tails of half a hundred craw-fish, pick out the bag and all the woolly parts that are about them, put them into a fauce-pan, with two quarts of water, a little falt, a bundle of sweet herbs; let them stew foftly, and when they are ready to boil, take out the tails, and beat all the other part of the craw-fish with the shells, and boil in the liquor the tails you took out, with a blade of mace, till it comes to about a pint, frain it through a clean fieve, and add to it the fish, a-boiling. Let all boil foftly, till there are about three quarts; then strain it off through a coarse sieve, put it into your pot again, and if it wants falt you must put some in, and the tails of the craw-fish; beat the live spawn of a hen lobster very fine, and put in to give it a colour; take a French roll, and fry it crifp. and add to it. Let them stew all together for a quarter of an hour. You may stew a carp with them; pour your foup into your dish, the roll fwimming in the middle.

When you have a carp, there should be a roll on each side. Garnish the dish with craw-fish. If your craw-fish will not lie on the sides of your dish, make a little passe, and lay round the rim, and lay the fish

on that all round the dish.

Take care that your foup be well feafoned, but not too high.

To make a Mussel Soup.

GET a hundred of mussels, wash them very clean, put them into a stew-pan, cover them close. Let them stew till they open, then pick them out of the shells, strain the liquor through a fine lawn sieve to your mussels, and pick the beard or crab out, if any.

Take a dozen of craw-fish, beat them to mash, with a dozen of almonds blanched, and beat fine; then take a fmall parfnip and a carrot foraped, and cut in thin flices, fry them brown with a little butter; then take two pounds of any fresh fish, and boil it in a gallon of water, with a bundle of sweet herbs, a large onion fluck with cloves, whole pepper, black and white, a little parsley, a little piece of horse-radish and salt, the mussel-liquor, the craw-fish, and almonds. Let them boil till half is wasted, then strain them through a fieve, put the foup into a fauce-pan; put in twenty of the mussels, a few mushrooms, and truffles cut fmall, and a leek cut and washed very small: take two French rolls, take out the crumb, fry it brown, cut it into little pieces, put into the foup; let it boil all together for a quarter of an hour, with the fried carrot and parsnip. In the mean time take the crust of the rolls fried crisp; take half a hundred of the mussels, a quarter of a pound of butter; a spoonful of water, shake in a little flour, set them on the fire, keeping the fauce-pan shaking all the time till the butter melted. Season it with pepper and falt, beat the yolks of three eggs, put them in, ftir them all the time for fear of curdling, grate a little nutneg; when it is thick and fine, fill the rolls, pour. your foup into the dish, put in the rolls, and lay the rest of the mussels round the rim of the dish.

To make Scate or Thornback Soup.

TAKE two pounds of scate or thornback, skin it and boil it in fix quarts of water. When it is enough, take it up: pick off the flesh and lay it by, put in the bones again, and about two pounds of any fresh fish, a very little piece of lemon-peel, a bundle of sweet herbs, whole-pepper, two or three blades of mace, a little piece of horse radish, the crust of a penny loaf, a little parsley, cover it close, and let it boil till there are about two quarts, then strain it off, and add an ounce of vernicelli, set it on the fire, and let it boil softly. In the mean time take a French roll, cut a little whole in the top, take out the crumb, fry the crust brown in butter, take the slesh of the fish

you laid by, cut into little pieces, put it into a fauce-pan, with two or three spoonfuls of the soup; shake in a little flour, put in a piece of butter, a little pepper and salt; shake them together in the sauce pan over the fire till it is quite thick, then sill the roll with it; pour your soup into your dish, let the roll swim in the middle, and send it to table.

To make an Oyster Soup.

YOUR stock must be made of any fort of fish the place affords; let there be about two quarts, take a pint of oysters, beard them, put them into a sauce-pan, strain the liquor, let them stew two or three minutes in their own liquor; then take the hard parts of the oysters, and beat them in a mortar, with the yolks of four hard cggs; mix them with some of the soup, put them with the other part of the oysters and liquor into a sauce-pan, a little nutmeg, pepper, and salt; stir them well together, and let it boil a quarter of an hour. Dish it up and send it to table.

To make an Almond Soup.

TAKE a quart of almonds, blanch them, and beat them in a marble mortar, with the yolks of twelve eggs, till they are fine passe; mix them by degrees with two quarts of new milk, a quart of cream, a quarter of a pound of double-refined sugar, beat fine, stir all well together. When it is well mixed, set it over a slow sire, and keep it stirring quick all the while, till you find it is thick enough; then pour it into your dish, and send it to table. If you do not be very careful, it will cardle.

To make a Rice-Soup.

TAKE two quarts of water, a pound of rice, a little cinnamon; cover it close, and let it simmer very softly till the rice is quite tender: take out the cinnamon, then sweeten it to your palate, grate half a nutmeg, and let it stand till it is cold; then beat up the yolks of three eggs, with half a pint of white wine, mix them very well, then stir them into the rice, set them on a flow fire, and keep stirring all the

time for fear of curdling. When it is of a good thickness, and boils, take it up. Keep stirring it till you put it into your dish.

To make Barley-Soup.

TAKE a gallon of water, half a pound of barley, a blade or two of mace, a large crust of bread, a little lemon-peel. Let it boil till it comes to two quarts, then add half a pint of white-wine, and sweeten to your palate.

To make a Turnip Soip.

TAKE a gallon of water, and a bunch of turnips, pare them, fave three or four out, put the rest into the water, with half an ounce of whole pepper, an onion stuck with cloves, a blade of mace, halfa nutmeg bruifed, a little bundle of fweet herbs, and a large crust of bread. Let these boil an hour pretty fast, then strain it through a fieve, squeezing the turnips through, wash and cut a bunch of celery very fmall, fet it on in the liquor on the fire, cover it close, and let it stew. In the mean time cut the turnips you faved into dice, and two or three finall carrots clean scraped, and cut into little pieces; put half these turnips and carrots into the pot with the celery, and the other half fry brown in fresh butter. You must flour the first, and two or three onions peeled, cut in thin flices, and fried brown, then put them all into the foup, with an ounce of vermicelli. Let your foup boil foftly till the celery is quite tender, and your foup good. Seafon it with falt to your palate.

To make an Egg-Soup.

BEAT the yolks of two eggs in your dish, with a piece of butter as big as a hen's egg; take a teakettle of boiling water in one hand, and a spoon in the other, pour in about a quart by degrees, then keep it stirring all the time well till the eggs are well mixed, and the butter melted, then pour it into a sauce-pan, and keep stirring it all the time till it begins to simmer. Take it off the fire, and pour it between two vessels, out of one into another, till it is

quite smooth, and has a great froth. Set it on the fire again, keep stirring it till it is quite hot; then put it into the foup difli, and fend it to table hot.

To make a Peas Porridge.

TAKE a quart of green peas, put them into a quart of water, a bundle of dried mint, and a little falt. Let them boil till they are quite tender, then put in some beaten pepper, a piece of butter as big as a walnut rolled in flour, ffir it all together, and let it boil a few minutes, then add two quarts of milk, let it boil a quarter of an hour, take out the mint, and ferve it up.

To make a White Pot.

TAKE two quarts of new milk, eight eggs, and half the whites, beat up with a little rose water, a nutmeg, a quarter of a pound of fugar; cut a penny, . loaf in very thin flices, and pour milk and eggs over. Put a little bit of fweet butter at the top. Bake it in a flow oven half an hour.

To make a Rice White Pot.

BOIL a pound of rice in two quarts of new milk, till it is tender and thick, beat it in a mortar with a quarter of a pound of sweet almonds blanched, then boil two quarts of cream, with a few crumbs of white bread, and two or three blades of mace. Mix it all with eight eggs, a little rose water, and sweeten to your taste. Cut some candied orange and citron peels thin, and lay it in. It must be put into a slow oven.

To make Rice Milk.

TAKE half a pound of rice, boil it in a quart of water, with a little cinnamon. Let it boil till the water is all wasted; take great care it does not burn; then add three pints of milk, and the yolk of an egg beat up. Keep it flirring, and when it boils take it up. Sweeten to your palate.

To make an Orange-Fool.

TAKE the juice of fix oranges, and fix eggs well beaten, a pint of cream, a quarter of a pound of fagar, a little cinnamon and nutmeg. Mix all together, and keep stirring over a flow fire till it is thick, then put in a little piece of butter, and keep stirring till cold, and serve it up.

To make a Westminster-Fool.

TAKE a penny loaf, cut into thin flices, wet them with fack, lay them in the bottom of a dish, take a quart of cream, beat up fix eggs, two spoonfuls of rose-water, a blade of mace, and some grated nutmeg. Sweeten to your taste. Put all this into a saucepan, and keep stirring all the time over a flow sire, for fear of curdling. When it begins to be thick pour it into the dish over the bread. Let it stand till it is cold, and serve it up.

To make a Gosseberry Fosl.

TAKE two quarts of goofeberries, fet them on the fire in about a quart of water. When they begin to fimmer, turn yellow, and begin to plump, throw them into a cullender to drain the water out, then with the back of a spoon carefully squeeze the pulp through the fieve into a dith, make them pretty fweet, and let them fland till they are cold. In the mean time take two quarts of new milk, and the yolks of four eggs beat up with a little grated nutmeg, stir it foftly over a flow fire, when it begins to simmer take it off, and by degrees stlr it into the gooseberries. Let it stand till it is cold, and serve it up. If you make it with cream, you need not put any eggs in; and if it is not thick enough, it is only boiling more goofeberries. But that you may do as you think proper.

To make Furmity.

TAKE a quart of ready-boiled wheat, two quarts of milk, a quarter of a pound of currants clean picked and washed, shir these together and boil them, beat up the yolks of three or four eggs, a little nut-

meg, with two or three spoonfuls of milk, and add to the wheat, stir them together for a few minutes. Then sweeten to your palate, and send it to table.

To make a Plum-Porridge or Barley-Gruel.

TAKE a gallon of water, half a pound of barley, a quarter of a pound of raisins clean washed, a quarter of a pound of currants clean washed and picked. Boil these till above half the water is wasted, with two or three blades of mace. Then sweeten it to your palate; and add half a pint of white-wine.

To make Buttered Wheat.

PUT your wheat into a fauce-pan, when it is hotflir in a good piece of butter, a little grated nutmeg, and fweeten it to your palate.

To make Plum-Gruel.

TAKE two quarts of water, two large spoonfuls of oatmeal, stir it together, a blade or two of mace, a little piece of lemon-peel, boil it for five or fix minutes (take care it does not boil over,) then strain it off, and put it into the sauce-pan again, with half a pound of currants clean washed and picked. Let them boil about ten minutes, add a glass of whitewine, a little grated nutmeg, and sweeten to your palate.

To make a Flour Hasty-Pudding.

TAKE a quart of milk, and four bay-leaves; fet it on the fire to boil, beat up the yolks of two eggs, and fir in a little falt. Take two or three fpoonfuls of milk; and beat up with your eggs, and fir in your milk, then, with a wooden fpoon in one hand, and the flour in the other, flir it till it is of a good thickness, but not too thick. Let it boil, and keep it flirring, then pour it into your dish, and stick pieces of butter here and there. You may omit the egg it you do not like it, but it is a great addition to the pudding, and a little piece of butter stirred in the milk makes it eat short and fine. Take out the bay-leaves before you put in the flour.

To make an oatmeal Hasty-pudding.

TAKE a quart of water, fet it on to boil, put in a piece of butter and fome falt, when it boils, stir in the oatmeal as you do the flour, till it is of a good thickness. Let it boil a few minutes, pour it into your dish, and stick pieces of butter in it, or eat with wine and sugar, or ale and sugar, or cream, or new-milk. This is best made with Scotch oatmeal.

To make an excellent Sack-Posset.

BEAT fifteen eggs, whites and yolks very well, and firain them, then put three quarters of a pound of white fugar into a pint of canary, and mix it with your eggs in a bason, set it over a chassing-dish of coals, and keep continually stirring it till it is scalding hot. In the mean time grate some nutmeg in a quart of milk and boil it, then your it into your eggs and wine, they being scalding hot. Hold your hand; very high as you pour it, and somebody stirring it all the time you are pouring in the milk, then take it off, the chassing-dish, set it before the sire half an hour, and serve it up.

To make another Sack-Possit.

TAKE a quart of new-milk, four Naples biscuits, crumble them, and when the milk boils throw them in. Just give it one boil, take it off, grate in some nutmeg, and sweeten to your palate; then pour in half a pint of sack, stirring it all the time and serve it up. You may crumble white bread instead of biscuit.

Or make it thus:

BOIL a quart of cream, or new-milk, with the yolks of two eggs, first take a French roll, and cut it as thin as possibly you can in little pieces, lay it in the dish you intend for the posset. When the milk boils (which you must keep stirring all the time,) pour it over the bread, and stir it together; cover it close, then take a pint of canary, a quarter of a pound of sugar, and grate in some nutmeg. When

it boils, pour it into the milk, stirring it all the time, and ferve it up.

To make a fine Hasty-Pudding.

BREAK an egg into fine flour, and with your hand work up as much as you can into as stiff passe as is possible, then mince it as small as herbs to the pot, as small as if it were to be sisted, then set a quart of milk a boiling, and put it in the passe so cut, put in a little falt, a little besten cinnamon and sugar, a piece of butter as big as a walnut, and stirring one way. When it is as thick as you would have it, stir in such another piece of butter, then pour it into your dish, and slick pieces of butter here and there. Send it to table hot.

To make Hasty Fritters.

TAKE a stew-pan, put in some butter, and let it be hot. In the mean time take half a pint of all-ale, not bitter, and stir in some flour by degrees in a little of the ale, put in a sew currants, or chopped apples, beat them up quick, and drop a large spoonful at a time all over the pan. Take care they do not stick together. Turn them with an egg-slice, and when they are of a sine brown, lay them in a dish, and throw some sugar over them. Garnish with orange cut into quarters.

To make fine Fritters.

DRY some of the finest flour well before the fire, mix it with a quart of new milk, not too thick, fix or eight eggs, a little nutmeg, a little mace, a little falt, and a quarter of a pint of fack or ale, or a glass of brandy. Beat them well-together, then make them pretty thick with pippins, and fry them dry.

To make Apple Fritters.

BEAT the yolks of eight eggs, the whites of four, well together, and strain them into a pan, then take a quart of cream, make it as hot as you can bear your singer in it, then put to it a quarter of a pint of sack, three quarters of a pint of sack, three quarters of a pint of sack, and make a posset of it. When it is cool, put it to your eggs,

beating it well together, then put in nutmeg, ginger, falt, and flour to your liking. Your batter should be pretty thick, then put in pippins sliced or scraped, and fry them in a good deal of butter, quick.

To make Curd Fritters.

HAVING a handful of curds and a handful of flour, and ten eggs well beaten and strained, some sugar, eloves, mace, and nutmey beat, a little saffron; stir all well together, and fry them quick, and of a fine light brown.

To make Fritters-Royal.

TAKE a quart of new milk, put it into a skillet or fauce-pan, and as the milk boils up, pour in a pint of fack. Let it boil up, then take it off, and let it stand five or fix minutes, then skim off all the curd, and put it into a bason, beat it up well with fix eggs, feason it with nutmeg, then beat it with a whilk, add flour to make it as thick as batter usually is, put in some fine sugar, and fry them quick.

To make Skirret-Fritters.

TAKE a pint of pulp of skirrets, and a spoonful of flour, the yolks of sour eggs, sugar and spice, make into a thick batter, and fry them quick.

To make White-Fritters.

HAVING fome rice, wash it in five or fix feveral waters and dry it very well before the fire, then beat it in a mortar very fine, and fift it through a lawn fieve, that it may be very fine. You must have at least an ounce of it, then put it into a fauce-pan, just wet it with milk, and when it is well incorporated with it. add to it another pint of milk, set the whole over a stove, or a very flow fice, and take care to keep it always moving, put in a little sugar, and some candied lemon-peel grated, keep it over the fire till it is almost come to the thickness of a sine paste, flour a peal, pour it on it, and spread it broad with a rolling pin. When it is quite cold cut it into little morsels, taking care they stick not one to another, slour your hands, and roll up your fritters handsomely, and sry them.

When you serve them up, pour a little orange-flower water over them, and sugar. These make a pretty side-dish, or are very pretty to garnish a fine dish with.

To make Syringed-Fritters.

TAKE about a pint of water, and a bit of butter the bigness of an egg, with some lemon peel, green if you can get it, rasped preserved lemon-peel, and crisped orange-flowers, put all together in a stew-pan over the fire, and when boiling throw in some fine flour; keep it stirring, put in by degrees more flour till your butter be thick enough, take it off the fire, take an ounce of sweet almonds, sour bitter ones, pound them in a mortar, stir in two Naples biscuits crumbled, two eggs beat, stir all together, and more eggs till your batter be thin enough to be syringed. Fill your syringe, the batter being hot, syringe your fritters in it, to make it of a true lover's knot, and being well coloured, serve them up for a stide-dish.

At another time, you may rub a sheet of paper with butter, over which you may syringe your fritters, and make them in what shape you please. Your butter being hot, turn the paper upside down over it, and your fritters will easily drop off. When fried, strew them with sugar, and glaze them.

To make Vine-leaf Fritters.

TAKE some of the smallest vine leaves you can get, and having cut off the great stalks, put them in a dish with some French brandy, green lemon rasped, and some sugar, take a good handful of fine flour, mixed with white wine or ale. Let your butter be hot, and with a spoon drop in your batter, take great care they do not stick one to the other; on each stritter lay a leaf, fry them quick, and strew sugar over them, and glaze them with a red-hot shovel.

Withall fritters made with milk and eggs, you should have beaten cinnamon and sugar in a saucer, and either squeeze an orange over it, or pour a glass of

white wine, and fo throw fugar all over the dish, and they should be fried in a good deal of fat, therefore they are best fried in beef-dripping, or hog's lard, when it can be done.

To make Clary Fritters.

TAKE your clary leaves, cut off the stalks, dip them one by one in a batter made with milk and flour, your butter being hot, fry them quick. This is a pretty heartening dish for a sick or weak person, and comfrey-leaves do the same way.

To make Apple Frazes.

CUT your apples in thick flices, and fry them of a fine light brown, take them up, and lay them to drain, keep them as whole as you can, and either pare them or let it alone, then make a batter as follows: take five eggs, leaving out two whites, beat them up with cream and flour, and a little fack, make it the thickness of a pancake batter, pour in a little melted butter, nutmeg, and a little fugar. Let your batter be hot, and drop in your fritters, and on every one lay a flice of apple, and then more batter on them. Fry them of a fine light brown, take them up, and strew some double refined sugar all over them.

To make an Almond Fraze.

GET a pound of jordan almonds, blanched, steep them in a pint of sweet cream, ten yolks of eggs, and four whites, take out the almonds, and pound them in a mortar fine, then mix them again in the cream, and eggs, put in sugar, and grated white bread, stir them all together, put some fresh butter into the pan, let it be hot, and pour it in, stirring it in the pan till they are of a good thickness, and when it is enough, turn it into a dish, throw sugar over it, and serve it up.

To make Pancakes.

TAKE a quart of milk, beat in fix or eight eggs, leaving half the whites out, mix it well till your batter is of a fine thickness. You must observe to

mix your flour first with a little milk, then add the rest by degrees, put in two spoonfuls of beaten ginger, a glass of brandy, a little salt, stir all together, make your stew-pan very clean, put in a piece of butter as big as a walnut, then pour in a ladleful of batter, which will make a pancake, moving the pan round, that the batter be all over the pan, snake the pan, and when you think that side is enough, toss it; if you cannot, turn it cleverly, and when both sides are done, lay it in a dish before the fire, and so do the rest. You must take care they are dry, when you send them to table strew a little sugar over them.

To make fine Pancakes.

TAKE half a pint of cream, half a pint of fack, the yolks of eighteen eggs beat fine, a little falt, half a pound of fine fugar, a little beaten cinnamon, mace, and nutmeg; then put in as much flour as will run thin over the pan, and fry them in fresh butter. This fort of pancake will not be crifp, but very good.

A second sort of fine Pancakes.

TAKE a pint of cream, and eight eggs well beat, a nutmeg grated, a little falt, half a pound of good dish-butter melted, mix all together, with as much flour as will make them into a thin batter, fry them nice, and turn them on the back of a plate.

A third Sort.

TAKE fix new-laid eggs, well beat, mix them with a pint of cream, a quarter of a pound of sugar, some grated nutmeg, and as much flour as will make the batter of a proper thickness. Fry these fine pancakes in small pans, and let your pans be hot. You must not put above the bigness of a nutmeg of batter at a time into the pan.

A fourth Sort, called a Quire of Paper.

TAKE a pint of cream, fix eggs, three spoonfuls of fine flour, three of fack, one of orange-flower water, a little sugar, and half a number grated, half a pound of melted butter almost cold, mingle all well together, and butter the pan for the first pancake;

let them run as thin as possible; when they are just coloured they are enough; and so do with all the fine pancakes.

To make Rice-Pancakes.

TAKE a quart of cream, and three spoonfuls of flour of rice; set it on a flow fire, and keep it stirring till it is as thick as pap. Stir in half a pound of butter, a nutmeg grated; then pour it out into an earthen pan, and when it is cold, stir in three or four spoonfuls of flour, a little salt, some sugar, nine eggs well beaten; mix all well together, and sry them nicely. When you have no cream, use new-milk, and one spoonful or more of the flour of rice.

To make a Pupton of Apples.

PARE fome apples, take out the cores, and put them into a skillet: to a quart mugful heaped, put in a quarter of a pound of sugar, and two spoonfuls of water. Do them over a flow fire, keep them stirring; and a little cinnamon. When it is quite thick, and like a marmalade, let it stand till cool; beat up the yolks of four or five eggs, and stir a handful of grated bread, and a quarter of a pound of fresh butter; then form it into what shape you please, and bake it in a slow oven, and then turn it upside down on a plate, for a second course.

To make Elack-Caps.

CUT twelve large apples in halves, and take out the cores, place them on a thin patty-pan, or mazarine, as close together as they can lie, with the flat side downwards; squeeze a lemon in two spoonfuls of orange-flower water, and pour over them; shred some lemon-peel sine, and throw over them, and grate sine sugar all over. Set them in a quick oven, and half an hour will do them. When you fend them to table throw some sine sugar all over the dish.

To bake Apples whole.

PUT your apples into an earthen pan, with a few cloves, a little lemon-peel, fome coarfe fugar, a glass of red wine; put them in a quick oven, and they will take an hour baking.

To few Pears.

TARE fix pears, and either quarter them or do them whole; they make a pretty dish with one whole, the rest cut in quarters, and the cores taken out. Lay them in a deep earthen-pot, with a few cloves, a piece of lemon-peel, a gill of red-wine, and a quarter of a pound of fine sugar. If the pears be very large, they will take half a pound of sugar, and half a pint of red wine; cover them close with brown paper, and bake them till they are enough.

Serve them hot or cold, just as you like them, and they will be very good with water in the place of wine.

To stew Pears in a Sauce-pan.

PUT them into a fauce-pan, with the ingredients ras before; cover them, and do them over a flow fire. When they are enough take them off: add a pennyworth of cochineal, bruifed very fine.

To ftero Pears purple.

PARE four pears, cut them into quarters, core them, put them into a stew-pan, with a quarter of a pint of water, a quarter of a pound of sugar; cover them with a pewter-plate, then cover the pan with the lid, and do them over a flow fire. Look at them often, for fear of melting the plate; when they are enough, and the liquor looks of a fine purple, take them off, and lay them in your dish with the liquor; when cold, ferve them up for a side-dish at a second-course, or just as you please.

To flew Pippins robole.

TAKE twelve golden-pippins, pare them, put the parings into a fauce-pan with water enough to cover them, a blade of mace, two or three cloves, a piece of lemon-peel. Let them fimmer till they are just enough to do the pippins in, then drain it, and put it into the fauce-pan again, with fugar enough to make it like fyrup; then put them into a preferving-pan, or clean stew-pan, or large fauce pan, and pour the fyrup over them. Let there be enough to stew them in; when they are enough, which you will know by the pippins being fost, take them up, lay them in a

hot dish with the fyrup; when cold, serve them up; or hot, if you chase it.

A pretty Made-Dift.

TAKE half a pound of almonds blanched and beast fine, with a little rofe or orange-flower water, then take a quart of fweet thick cream, and boil it with a piece of cinnamon and mace, fweeten it with fugar to your palate, and mix it with your almonds, flir it well together, and strain it through a sieve. Let your cream cool, and thicken it with the yolks of six eggs, then garnish a deep dish, and lay paste at the bottom, then put in shred artichoke bottoms, being first boiled, upon that a little melted butter, shred citron, and candied orange, so do till your dish is near full, then pour in your cream, and bake it without a lid. When it is baked, scrape sugar over it, and serve it up hot. Half an hour will bake it.

To make Kickshaws.

MAKE puff-paste, roll it thin, and if you have any moulds, work it upon them, make them up with preferred pippins. You may fill fome with goofeberries, fome with raspberries, or what you please; then close them up, and either bake or fry them; throw grated sugar over them, and serve them up.

Pain Perdu, or Cream Toasts.

HAVING two French rolls, cut them into flices as thick as your finger, crumb and crust together. Lave them on a dish, put to them a pint of cream and half a pint of milk, strew them over with beaten cinnamon and sugar, turn them frequently till they are tender, but take care not to break them, then take them from the cream with the slice, break four or sive eggs, turn your slices of bread in the eggs, and sry them in clarified butter. Make them of a good brown colour, but not black, scrape a little sugar over them. They may be served for a second course dish, but are sittle for supper.

K

Salamagundy for a Widdle Dift at Supper.

IN the top plate in the middle, which should stand higher than the reft, take a fine pickled herring, bone it, take off the head, and mince the rest fine. In the other plates round, put the following things, in one pare a cucumber, and cut it very thin, in another, apples pared and cut finall, in another, an onion, peeled and cut small, in another, two hard eggs chopped small, the whites in one, and the yolks in another, celery cut small, in another pickled red cabbage chopped fine, take some water cresses clean washed and picked, flick them all about and between every plate or faucer, and throw nasturtium flowers about the cresses. You must have oil and vinegar, and lemon, to eat with it. If it is prettily fet out, it will make a pretty figure in the middle of the table, or you may lay them in heaps in a dish. If you have not all these ingredients, set your plates or saucers with just what you fancy, and in the room of a pickled herring you may mince anchovies.

To make a Tanfey.

TAKE ten eggs, break them into a pan, put to them a little falt, beat them very well, then put to them eight ounces of loaf-fugar beat fine, and a pint of the juice of spinach, and a little juice of tansev. Mix them well together, and strain it into a quart of cream, then grate in eight ounces of Naples biscuit or white bread, a nutmeg grated, a quarter of a pound of Jordan almonds, beat in a mortar, with a little juice of tansey to your taste: mix these all together, put it into a stew-pan, with a piece of butter as large as a pippin. Set it over a flow charcoal fire, keep it illirring till it is hardened very well, then butter a dish very well, put in your tansey, bake it, and when it is enough turn it out on a pie plate, squeeze the juice of an orange over it, and throw fugar all over. Garnish with orange cut into quarters, and fweet meats cut into long bits, and lay all over its fide.

Another Way.

TAKE a pint of cream, and half a pint of blanched almonds beat fine, with rofe and orange-flower water, stir them together over a flow fire, when it boils take it off, and let it stand till cold, then beat in ten eggs, grate in a small nutmeg, four Naples biscuit, a little grated bread, sweeten to your taste, and if you think it is too thick, put in some more cream, the juice of fpinach to make it green, stir it well together, and either fry it or bake it. If you fry it do one side first, and then with a dish turn the other.

To make a Hedge-Hog.

TAKE two pounds of sweet almonds blanched, beat them well in a mortar, with a little canary and orange flower water, to keep them from oiling. Make them into a stiff paste, then beat in the yolks of twelve eggs, leave out five of the whites, put to it a pint of cream, sweeten it with sugar, put in half a pound of sweet butter melted, set it on a furnace or flow fire, and keep continually stirring it till it is stiff enough to be made into the form of a hedge-hog, then Rick it full of blanched almonds flit, and fluck up like the briftles of a hedge-hog, then put it into a dish. Take a pint of cream, and the yolks of four eggs beat up, and mix with the cream: fweeten to your palate, and keep them stirring over a slow fire till it is hot, then pour into your dish round the hedge-hog, let it stand till it is cold, and serve it up.

Or you may make a fine hartfhorn-jelly, and pour into the dish, which will look very pretty. You may

take wine and fugar with it or eat it without.

Or cold cream sweetened, with a glass of white wine in it, and the juice of a Seville orange, and pour it into the dish. It will be pretty for change.

This is a pretty fide dish at a second course or in the middle for supper, or in a grand desfert. Plump two currants for the eyes.

To make it thus for change.

TAKE two pounds of fweet almonds blanched, twelve bitter ones, beat them in a marble mortar well

K 2

together, with canary and orange-flower water, two · spoonfuls of the tincture of faffron, two spoonfuls of the juice of forrel, beat them into a fine paste, put in half a pound of melted butter, mix it up well, a little nutmeg and beaten mace, an ounce of citron, an ounce of orange-peel, both cut fine, mix them in the yolks of twelve eggs, and half the whites beat up and mixed in half a pint of cream, half a pint of double refined fugar, and work it up all together. If it is not stiff enough to make up into the form you would have it, you must have a mould for it, butter it well, then put in your ingredients, and bake it. The mould must be made in such a manner, as to have the head peeping out; when it comes out of the oven have ready some almonds blanched and slit, and boiled up in fugar till brown. Stick it all over with the almonds, and for fauce, have red wine and fugar made hot, and the juice of an orange. Send it hot to table for a first course.

You may leave out the faffron and forrel, and make it up like chickens, or any other shape you please, or alter the sauce to your fancy. Butter, sugar, and white wine is a pretty sauce for either baked or hoiled, and you may make the sauce of what colour you please: or put it into a mould, with half a pound of currants added to it, and boil it for a pudding. You may use

cochineal in the room of faffron.

The following liquor you may make to mix with your fauces, beat an ounce of cochineal very fine, put in a pint of water in a-skillet, and a quarter of an onnce of roach-allum, boil it till the goodness is out, strain it into a phial, with an ounce of fine sugar, and it will keep fix months.

To make pretty Almond Puthlings.

TAKEa pound and a half of blanched almonds, beat them fine with a little rose-water, a pound of grated bread, a pound and a quarter of fine sugar, a quarter of an ounce of cianamon, and a large nutmeg beat fine, half a pound of melted butter, mixed with the volks of eggs, and sour yolks beat fine, a pint of sack, a pint and half of cream, some rose or orangeflower water: boil the cream; and tie a little bag of faffron, and dip in the cream to colourit. First beat your eggs very well, and mix with your batter; beat it up, then the spice, then the almonds, then the rose water and wine by degrees, heating it all the time, then the sugar, and then the cream by degrees, keeping it stirring, and a quarter of a pound of vermicelli. Stirall together, have some hog's guts nice and clean, fill them only half sull, and as you put in the ingredients, here and there put in a bit of citron: tie both ends of the gut tight, and boil them about a quarter of an hour. You may add currants for change.

To make fried Toasts.

TAKE a penny loaf, cut it into flices a quarter of an inch thick, round ways, toast them, and then take a pint of cream and three eggs, half a pint of sack, some nutmeg, and sweeten it to your taste; steep the toasts in it for three or four hours, then have ready some butter hot in a pan, put in the toasts and fry them brown, lay them in a dish, melt a little butter, and then mix what is left; if none, put in some wine and sugar, and pour over them. They make a pretty plate or side-dish for supper.

To flew a Brace of Carp."

SCRAPE them very clean, then gut them, washithem and the roes in a pint of good stale beer, to preferve the blood, and boil the carp, with a little falt in the water.

In the mean time strain the beer, and put it into a sauce-pan, with a pint of red wine, two or three blades of mace, some whole pepper black and white, an onion stuck with cloves, half a nutmeg bruised, at bundle of sweet herbs, a piece of lemon peel as big as a sixpence, an anchovy, a little piece of horse-raddish. Let these boil together softly for a quarter of an hour, covered close; then strain it, and add to it half the hard roe beat to pieces, two or three spoonfuls of catchup, a quarter of a pound of fresh butter, and a spoonful of mushroom pickle, let it boil, and keep stirring it till the sauce is thick and enough. If

it wants any falt, you must put some in; then take the rest of the roe, and beat it up with the yolk of an egg, some nutmeg, and a little lemon peel cut small; fry them in fresh butter in little cakes, and some pieces of bread cut three-corner ways and fried brown. When the carp are enough take them up, pour your sauce over them, lay the cakes round the dish, with horse-raddish scraped sine, and fried parsley. The rest lay on the carp, and stick the bread about them, and lay round them, then sliced lemon notched, and lay round the dish, and two or three pieces on the carp. Send them to table hot.

If you would have your fauce white, put in good fish broth instead of beer, and white wine in the room of red wine. Make your broth with any fort of fresh

fish you have, and season it as you do gravy.

To fry Carp.

FIRST scale and gut them, wash them clean, lay them in a cloth to dry, then flour them, and fry them of a fine light brown. Fry some toast cut three corner ways, and the roes; when your fish is done, lay them on a coarse cloth to drain. Let your sauce be butter and anchovy, with the juice of lemon. Lay your carp in the dish, the roes on each side, and garnish with the fried toast and lemon.

To bake a Carp.

SCALE, wash, and clean a brace of carp very well; take an earthen pan deep enough to lie closely in, butter the pan a little; lay in your carp; season with mace, clove, nutmeg, and black and white pepper, a bundle of sweet herbs, an onion and anchovy; pour in a bottle of white wine, cover it close, and let them bake an hour in a hot oven, if large; if small, a less time will do them. When they are enough, carefully take them up and lay them in a dish; set it over hot water to keep it hot, and cover it close, then pour all the liquor they were baked in into a sauce-pan; let it boil a minute or two, then strain it, and add a half pound of butter solled in thour. Let it boil, keep stirring it, squeeze in the

juice of haif a lemon, and put in what I dt you want; pour the fauce over the fifth, lay the roes round, and garnish with lemon. Observe to skim all the fat off the liquor.

To fry Tench.

SLIME vourtenches, flit the skin across the backs; and with the point of your knife raile it up from the bone, then cut the Ikin across at the head and tail, then ftrip it off, and take out the bone; then take anothertench, or a curp, and mince the flesh finall, with muffirooms, cives, and parfley. Seafon them with falt, pepper, beaten mace, nutmeg, and a few favoury herbs minced finall. Mingle all thefe well . together; then pound them in a mortar, with crumbs of bread, as much as two eggs, foaked in cream, the yolks of three or four eggs, and a piece of butter. When these have been well pounded, stuff the tenches, with this fauce; take clarified butter, put into a pan fet over the fire, and when it is hot, flour your tenches and put them into the pan one by one, and fry them brown; then take them up, lay them in a coarfe cloth before the fire to keep hot. In the mean time pour all the greafe and fat out of the pan, put in a quarter of a pound of butter, shake some flour all over the pan, keep stirring with a spoon till the butter is a little brown; then pour in half a pint of white wine, flir it together, pour in half a pint of boiling water, an onion fluck with cloves, a bundle of fweet herbs, and two blades of mace. Cover them close, and let them stew as fostly as you can for a quarter of an hour; then strain off the liquor, put it into the pan again, add two spoonfuls of catchup, have ready? an ounce of truffles or morels boiled in half a pint of water tender, pour in truffles, water and ale, into the pan, a few mushrooms, and either half a pint of oysters clean washad in their own liquor, and the liquor and all put into the pan, or fome craw-fish; but then you must put in the tails, and, after clean picking them, boil them in half a piut of water, then strain the liquor, and put into the sauce; or take

K 4

fome fish-melts, and toss up in your sauce. All this

is as you fancy.

When you find your fauce is very good, put your tench into the pan, make them quite hot, then lay them in your dish and pour the sauce over them. Garnish with lemon.

Or you may, for change, put in half a pint of stale beer instead of water. You may dress tench just as you do carp.

To roaft a Cod's Head.

WASH it very clean, and score it with a knife, strew a little salt on it, and lay it in a stew-pan before the fire, with fomething behind it, that the fire may roast it. All the water that comes from it the first half hour throw away, then throw on it a little nutnieg, cloves, mace beat fine, and falt: flour it, and baste it with butter. When this has lain some time, turn and feason it, and baste the other side the same; turn it often, then bafte it with butter and crumbs of bread. If it is a large head, it will take four or five hours doing. Have ready fome melted butter with an anchovy, some of the liver of the fish boiled and bruifed fine; mix it well with the butter, and two yolks of eggs beat fine and mixed with the butter, then strain them through a sieve, and put them into the fauce-pan again with a few thrings, or pickled cockles, two ipoonfuls of red wine and the juice of a lemon. Pour it into the pan the head was roafted in, and ftir it all together, pour it into the fauce-pan, keep it ftirring, and let it boil; pour it into a bason. Garnish the head with fried fish, lemon, and feraped horse-raddish. If you have a large tin oven, it will do better.

To boil a Cod's Head.

SET a fish-kettle on the fire, with water enough to boil it, a good handful of falt, a pint of vinegar, a bundle of sweet herbs, and a piece of horse raddish; let it boil a quarter of an hour, then put in the head, and when you are fure it is enough, lift up the fish-plate, with the fish on it, set it across the kettle to

drain, then lay it in your dish, and lay the liver on one side. Garnish with lemon and horse raddish scraped; melt some butter, with a little of the sish-liquor, an anchovy, oysters, or shrimps, or just what you fancy.

To Stew Cod.

CUT your cod into flices an inch thick, lay them in the bottom of a large flew-pan; feafon them with nutmeg, beaten pepper and falt, a bundle of fweet herbs, and an onion, half a pint of white wine, and a quarter of a pint of water, cover it close, and let it fimmer fostly for five or fix minutes, then squeeze in the juice of a lemon, put in a few oysters and the liquor strained, a piece of butter as big as an egg rolled in flour, and a blade or two of mace: cover it close, and let it stew softly, shaking the pan often. When it is enough, take out the sweet herbs and onion, and dish it up; pour the sauce over it, and garnish with lemon.

To fricasey Cod:

GET the founds, blanch them, then make them very clean, and cut them into little pieces. If they be dry founds, you must first boil them tender. Get fome of the roes, blanch them and wash them clean, cut them into round pieces about an inch thick, with some of the livers, an equal quantity of each to make a handsome dish, and a piece of cod about one pound in the middle. Put them into a stew-pan, season them with a little beaten mace, grated nutmeg and falt, a little bundle of sweet herbs, an onion and a quarter of a pint of fish-broth or boiling water; cover them close, and let them stew a few minutes; then put in half a pint of red wine, a few oysters with the liquor strained, a piece of butter rolled in flour; shake the pan round, and let them slew softly till they are enough, take out the fweet herbs and onion, and dish it up. Garnish with lemon. Or you may do them white thus; instead of red wine add white, and a quarter of a pint of cream.

To bake a Cod's Head.

BUTTER the pan you intend to bake it in, make your head very clean, lay it in the pan, put in a bundle of sweet herbs, an onion fluck with cloves, three or four blades of mace, balf a large spoonful of black and white pepper, a nutmeg bruifed, a quart of water, a little piece of lemon-peel, and a little piece of horse-raddish. Flour your head, grate a little nutmeg over it, slick pieces of butter all over it, and throw raspings all over that. Send it to the oven to bake; when it is enough, take it out of that diffi, and lay it carefully into the dish you intend to serve it up to keep it hot. In the mean time be quick, pour all the liquor out of the dish it was baked in into a faucepan; fet it on the fire to boil three or four minutes, then strain it, and put to it a gill of red wine, two spoonfuls of catchup, a pint of shrimps, half a pint of oysters or mussels, liquor and all, but first strain it; a spoonful of mushroom pickle, a quarter of a pound of butter rolled in flour, fliv it altogether till it is thick and boils; then pour it into the dish, have ready fome toalts cut three-corner ways, and fried crifp. Stick pieces about the head and mouth, and lay the rest round the head. Garnish with lemon notched, scraped horse-raddish, and parsley crisped in a plate before the fire. Lay one flice of lemon on the head, and ferve it up hot.

To broil Shrimp, Cod, Salmon, Whiting, or Haddock.

FLOUR it, and have a quick clear fire, fet your gridiron high, broil it of a fine brown, lay it in your dish, and for sauce have good melted butter. Take a lobster, bruife the spawn in the butter, cut the meat small, put all together into the melted butter, make it hot and pour it into your dish, or into basons. Garnish with horse-raddish and lemon.

Or Oyster Sauce made thus :

TAKE half a pint of oysters, and simmer them fill they are plump, strain the liquor from them through a sieve, wash the oysters very clean, and MAT

bes:



To fry Herrings.

CLEAN them as above, fry them in butter; have ready a good many onions peeled and cut thin; fry them of a light brown with the herrings: lay the herrings in your dish, and the onions round, butter and mustard in a cup. You must do them with a quick fire.

To make Water-Sokey.

TAKE fome of the smallest plaice or founders you can get, wash them clean, cut the fins close, put them into a stew-pan, with just water enough to boil them, a little falt, and a bunch of parsley; when they enough, fend them to table in a foun-diff, with the liquor to keep them hot. Have parfley and butter in a cup.

To Reav Eels.

SKIN, gut, and wash them very clean in fix or eight waters, to wash away all the fand; then cut them in pieces, about as long as your finger, put just water enough for fauce, put in a fmall onion fluck with cloves, a little bundle of fweet herbs, a blade or two of mace, and fome whole pepper, in a thin muflin rag. Cover it close, and let them stew very foftly.

Look at them now and then, put in a little piece of butter rolled in flour, and a little chopped parfley. When you find they are quite tender and well done. take out the onion, spice, and sweet herbs. Put in falt enough to feafon it. Then dish them up with the fance.

To flew Eels with broth.

CLEANSE your eels as above, put them into a fauce-pan with a blade or two of mace and a cruft of bread. Put just water enough to cover them close, and let them flew very foftly; when they are enough dish them up with the broth, and have a little plain melted butter and parfley in a cup to eat the cels with. The broth will be very good, and it is fit for weakly and confumptive constitutions.

To drefs a Pike.

SCALE and gut your pike, and wash it very clean, then make a stuffing in the following manner: take the crumb of a penny loaf foaked in cream, a quarter of a pound of butter, an anchovy chopped fine, a handful of parfley, and a little fweet herbs chopped fine; the liver or roe of the fish bruised, a little lemon-peel chopped fine, a little grated nutmeg, fome pepper and falt, the yolks of two eggs, mix all together; and put it in the belly of your fish; sew it up, and then make it in the form of an S. Rub the yolk of an egg over; grate fome nutmeg on it, and strew some crumbs of bread on it; put some butter here and there on it. Put it on an iron plate, and bake it, or roaff it before the fire in a tin oven; for fauce, good anchovies and butter, and plain melted butter. Garnish with horse-raddish and barberries, or you may boil it without the fluffing.

To broil Haddocks, when they are in high Scason.

SCALE them, gut and wash them clean; do not rip open their bellies, but take the guts out with the gills; dry them in a clean cloth very well: if there be any roe or liver, take it out but put it in again; shour them well, and have a clear good fire. Let your gridiron be hot and clean, lay them on, turn them quick two or three times for sear of slicking; then let one side be enough, and turn the other side. When that is done, lay them in a dish, and have plain butter in a cup, or anchovy and butter.

They eat finely falted a day or two before you dress them, and hung up to dry, or boiled with egg fauce. Newcastle is a samous place for salted haddocks. They come in barrels, and keep a great while. Or you may make a stuffing the same as for

the pike, and broil them.

To broil Cods - Sounds.

YOU must first lay them in hot water a sew minutes; take them out and rub them well with falt, to take off the skin and black dirt, then they will look white, then put them in water, and give them a boil.

Take them out and flour them well, pepper and falt them, and broil them. When they are enough, lay them in your dish, and pour melted butter and mustard into the dish. Broil them whole.

To Fricasey Cods-Sounds.

CLEAN them very well, as above, then cut them into little pretty pieces, boil them tender in milk and water, then throw them into a cullender to drain, pour them into a clean fauce pan, feafon them with a little beaten mace and grated nutmeg, and a very little falt; pour to them just cream enough for fauce, and a good piece of butter rolled in flour, keep shaking your fauce-pan round all the time, till it is thick enough; then dish it up, and garnish with lemon.

To dress Salmon au Court-Bouillon.

AFTER having washed and made your salmon very clean, score the side pretty deep, that it may take the seasoning; take a quarter of an ounce of mace, a quarter of an ounce of cloves, a nutmeg, dry them, and beat them sine, a quarter of an ounce of black pepper beat sine, and an ounce of salt. Lay the salmon in a napkin, season it well with this spice, cut some lemon-pecl sine, and parsley, throw all over, and in the notches put about a pound of fresh butter rolled in slour, roll it up tight in the napkin, and bind it about with packthread. Put it in a fish kettle, just big enough to hold it, pour in a quart of white-wine, a quart of vinegar, and as much water as will just boil it.

Set it over a quick fire, cover it close; when it is enough, which you must judge by the bigness of your salmon, set it over a stove to stew till you are ready. Then have a clean napkin solded in the dish it is to lie in, turn it out of the napkin it was boiled in, on the other napkin. Garnish the dish with a good

deal of parfley crifped before the fire.

For fauce have nothing but plain butter in a cup, or horfe-raddish and vinegar. Serve it up for a sirst course.

To drefs Salmon à la Braife.

TAKE a fine large piece of falmon, or a large falmon trout; make a pudding thus; take a large cel, make it clean, flit it open, take out the bone, and take all the meat clean from the bone, chop it fine, with two anchovies, a little lemon peel cut fine, a little pepper, and a grated nutmeg with partley chopped, and a very little bit of thyme, a few crumbs of bread, the yolk of an hard egg chopped fine: roll it up in a piece of butter, and put into the belly of the fish, few it up, lay it in an oval stew-pan, or little kettle that will just hold it, take half a pound of fresh butter, put it into a fauce-par, when it is melted ilrake in a handful of flour, stir it till it is a little brown, then pour to it a pint of fish broth, stir it together, pour it to the fish, with a bottle of white-wine. Season it with falt to your palate; put some mace, cloves, and whole pepper into a coarfe muslin rag, tie it, put to the fish an onion, and a little bundle of sweet herbs. Cover it close, and let it stew very foftly over a slow fire, put in some fresh mushrooms, or pickled ones cut small, an ounce of truffles and morels cut small; let them all flew together; when it is enough, take up your salmon carefully, lay it in your dish, and " pour the fauce all over. Garnish with scraped horseraddish and lemon notched; serve it up hot. This is a fine dish for a first course.

Salmon in Cafes.

CUT your falmon into little pieces, such as will lie rolled in half-sheets of paper. Season it with pepper, salt, and nutmeg; butter the inside of the paper well, sold the paper so as nothing can come out, then lay them in a tin plate to be baked, pour a little melted butter over the papers, and then crumbs of bread all over them. Do not let your oven be too hot, for fear of burning the paper. A tin oven before the fire does best. When you think they are enough, serve them up just as they are There will be sauce enough in the papers; or put the salmon in buttered papers only, and broil them.

To drefs Flat Fish.

IN dressing all forts of flat-sish, take great care in the boiling of them; be sure to have them enough, do not let them be broke; mind to put a good deal of salt in, and horse-raddish in the water, let your fish be well drained, and mind to cut the fins off. When you fry them, let them be well drained in a cloth, and floured, and fry them of a fine light brown, either in oil or butter. If there be any water in your dish with the boiled fish, take it out with a spunge. As to your fried fish, a coarse cloth is the best thing to drain it.

To dress Salt Fish.

OLD ling, which is the best fort of falt-fish, lay in water twelve hours, then lay it twelve hours on a board, and then twelve more in water. When you boil it, put it into the water cold; if it is good, it will take about fifteen minutes boiling softly. Boil parsnips very tender, scrape them, and put them into a sauce-pan, put to them some milk, stir them till thick, then stir in a good piece of butter, and a little salt; when they are enough lay them in a plate, the sish by itself dry, and butter and hard eggs chopped in a bason.

As to water-cod, that need only be beiled and well fiximmed.

Scotch haddocks you must lay in water all night. You may boil or broil them. If you broil, you must split them in two.

You may garnish your dishes with hard eggs and parsnips and potatoes.

To drefs Lampreys.

THE best of this fort of fish are taken in the river Severn; and when they are in season, the fishmongers and others in London have them from Gloucester. But if you are where they are to be had fresh, you may dress them as you please.

To fry Lampreys.

BLEED them, and fave the blood, then wash them in hot water to take off the slime, and cut them to

pieces. Fry them in a little fresh butter not quite enough, pour out the sat, put in a little white-wire, give the pan a shake round, season it with whole pepper, nutmeg, salt, sweet herbs and a bay leaf, put in a sew capers, a good piece of butter rolled up in stour, and the blood, give the pan a shake round often, and cover them close. When you think they are enough, take them out, strain the sauce, then give them a boil quick, squeeze in a little lemon and pour over the sish. Garnish with lemon, and dress them just what way you fancy.

To pitchcock Eels.

TAKE a large cel, and scour it well with falt to clean off all the slime; then slit it down the back, take out the bone, and cut it in three or four pieces; take the yolk of an egg, and put over the inside, sprinkle crumbs of bread with some sweet herbs and parsley chopped very sine, a little nutmeg grated, and some pepper and salt, mix all together; then put it on a griding over a clear site, broil it of a sine light brown, dish it up, and garnish with raw parsley and horse-raddish; or put a boiled-eel in the middle, and the pitchcocked round. Garnish as above with anchovy-sauce, and parsley and butter in a boat.

To fry Eels.

MAKE them very clean, cut them into pieces, feafon them with pepper and falt, flour them and try' them in butter. Let your fauce be plain butter melted, with the juice of lemon. Be fure they be well drained from the fat before you lay them in the dish.

To broil Ecls.

TAKE a large eel, skin it and make it clean. Open the belly, cut n into four pieces; take the tail end, strip off the stesh, beat it in a mortar, season it with a little beaten mace, a little grated nutmeg, pepper and salt, a little parsley and thome, a little lemonpeel, an equal quantity of crumbs of bread, roll it in a little piece of butter; then mix it again with the

yolk of an egg, roll it up again, and fill the three pieces of belly with it. Cut the skin of the eel, wrap the pieces in, and sew up the skin. Broil them well, have butter and an anchovy for sauce, with the juice of lemon. Or you may turn them round, and run a skewer through them, and broil them whole.

To farce Eels with White Sauce.

SKIN and clear your eels well, pick off all the flesh clean from the bone, which you must leave whole to the head. Take the flesh, cut it small and beat it in a mortar; then take half the quantity of crumbs of bread, beat it with the fift, feafon it with nutmeg and beaten pepper, an anchovy, a good deal of parfley chopped fine, a few truffles boiled tender in a very little water, chop them fine, put them into the mortar with the liquor and a few mushrooms: beat it well together, mix in a little cream, then take it out and mix it well together in your hand, lay it round the bone in the shape of the eel, lay it on a buttered pan, drudge it well with fine crumbs of bread, and bake it. When it is done, lay it carefully in your dish, have ready half a pint of cream, a quarter of a pound of fresh butter, stir it one way till it is thick pour it over your eels, and garnish with lemon.

To drefs Eels with Brown Sauce.

SKIN and clean a large eel very well, cut it in pieces, put it into a fauce-pan or ftew-pin, put to it a quarter of a pint of water, a bundle of (weet herbs, an onion, fome whole pepper, a blade of mace, and a little falt. Cover it close, and when it begins to simmer, put in a gill of red wine, a spoonful of mush-room-pickle, a piece of butter as big as a walnut, roll in flour: cover it close, and let it stew till it is enough, which you will know by the cel being very tender. Take up your eel, lay it in a dish, strain your fauce, give it a boil quick, and pour it over your fish. You must make sauce according to the largeness of your eel, more or less. Garnish with lemon.

To roast a piece of fresh Sturgeon.

GET a piece of fresh sturgeon, of about eight or ten pounds, let it lie in water and falt fix or eight hours, with its scales on; then fasten it on the spit, and bafte it well with butter for a quarter of an hour, then with a little flour, grate a nutning all over it, a little mace and pepper beaten fine, and falt thrown over it, and a few fweet herbs dried and powdered fine, and then crumbs of bread; then keep basting a little, and drudging with crumbs of bread, and with what. falls from it till it is enough. In the mean time prepare this sauce: take a pint of water, an anchovy, a little piece of lemon-peel, an onion, a bundle of sweet herbs, mace, cloves, whole pepper black and white, a little piece of horse-raddish; cover it close, let it boil a quarter of an hour, then strain it, put it into the fauce pan again, pour in a pint of white wine, about a dozen oysters and the liquor, two spoonfuls o catchup, two of walnut-pickle, the infide of a crab bruifed fine, a lobster, shrimps, or prawns, a good piece of butter rolled in flour, a spoonful of mushroom-pickle, or juice of lemon. Boil it all together; when your fish is enough, lay it in your dish, and pour the fauce over it. Garnish with fried toasts and lemon.

To roast a Fillet or Collar of Sturgeon.

TAKE a piece of fresh sturgeon, scale it, gut it, take out the bones, and cut it in lengths about seven or eight inches; then provide some shrimps and oysters chopped small, an equal quantity of crumbs of bread, and a little lemon-peel grated, some nutneg, a little beaten mace, a little pepper and chopped parssley, a few sweet herbs, and anchovy, mix it together; when it is done, butter one side of your sish, and strew some of your mixture upon it; then begin to roll it up as close as possible, and when the first piece is rolled up, roll upon that another, prepared in the same manner, and bind it round with a narrow sillet, leaving as much of the sish apparent as may be; but you must mind that the roll is not above some inches and a half thick, or else one part will be done before the inside is

warm, therefore we often parboil the infide roll before we roll it. When it is enough, lay it in your diffe, and prepare fauce as above. Garnish with lemon.

To boil Sturgeon.

CLEAN your sturgeon, and prepare as much liquor as will just boil it. To two quarts of water, a pint of vinegar, a flick of horse raddish, two or three bits of lemon-peel, some whole pepper, a bay leaf, add a finall handful of falt. Boil your fish in this, and ferve it with the following fauce: melt a pound of butter, dissolve an anchovy in it, put in a blade or two of mace, bruise the body of a crab in the butter, a few shrimps or craw-fish, a little catchup, a little lemon juice; give it a boil, drain your fish well, and lay it in your dish. Garnish with fried oysters, sliced lemon, and foraped horfe-raddish; pour your sauce into boat or basons. So you may fry it, ragoo it, or bake it.

To Crimp Cod the Dutch Way.

TAKE a gallon of pump water and a pound of falt, mix them well together: take your cod whilst alive, and cut it in flices of one inch and a half thick, throw it into the falt and water for half an hour; then take it out and dry it well with a clean cloth, flour it and broil it: or have a stew-pan with some pump water and falt boiling, put in your fish, and boil it quick for five minutes; fend oyster sauce, anchovy-sauce, shrimp-sauce or what sauce you please. Garnish with horse raddish and green parsley.

To crimp Scate.

CUT it into long flips crofs ways, about an inch broad, and put into spring water and falt, as above, then have spring water and falt boiling, put it in, and boil it fifteen minutes. Shrimp-sauce, or what sauce you like.

To fricasey Scate or Thornback white.

CUT the meat clean from the bone, fins, &c. and make it very clean. Cut it into little pieces, about an inch broad, and two inches long, lay it in your stew-

pan. To a pound of the flesh, put a quarter of a pint of water, a little beaten mace and grated nutmeg, a little bundle of sweet herbs, a little falt; cover it, and let it boil fifteen minutes. Take out the sweet herbs, put in a quarter of a pint of good cream, a piece of butter as big as a walnut rolled in flour, a glass of white wine, keep shaking the pan all the while one way, till it is thick and smooth; then dish it up and garnish with lemon.

To fricasey it brown.

TAKE your fish as above, slour it, and fry it of a sine brown, in fresh butter: then take it up, lay it before the fire to keep warm, pour the fat out of the pan, shake in a little flour, and with a spoon stir in a piece of butter as big as an egg; stir it round till it is well mixed in a pau, then pour in a quarter of a pint of water, shir it round, shake in a very little beaten pepper, a little beaten mace; put in an onion, and a little bundle of sweet herbs, an anchovy, shake it round and let it bon; then pour in a quarter of a pint of red wine, a spoonful of catchup, a little juice of lemon, stir all together and let it boil. When it is enough take out the sweet herbs and onion, and put in the fish to heat, then dish it up, and garnish with lemon.

To fricasey Soals white-

SKIN, wash, and cut your soals very clean, cut off their heads, dry them in a cloth, then with your knife very carefully cut the flesh from the boues and fins on both sides. Cut the flesh long ways, and then cross, so that each soal will be in eight pieces: take the heads and bones, then put them into a souce-pan with a pint of water, a bundle of sweet herbs, an onion, a little whole pepper, two or three blades of mace, a little falt, a very little piece of lemon-peel, and a little crust of bread. Cover it close, let it boil till half is wasted, then strain it through a fine sieve, put it into a stew-pan, put in the soals and half a pint of white wine, a little parsley chopped fine, a sew mushrooms

cut small, a piece of butter as big as a hen's egg rolled in flour, grate in a little nutmeg, set all together on the fire, but keep sliaking the pan all the while till the fish is enough. Then dish it up, and garnish with lemon.

To fricasey Soals brown.

CLEANSE and cut your foals, boil the water as in theforegoing receipt, flour your fish, and fry them in fresh butter of a fine light brown. Take the flesh of a small soal, beat it in a mortar, with a piece of bread as big as a hen's egg, foaked in cream, the yolks of two hard eggs, and a little melted butter, a little bit of thyme, a little parfley, an anchovy, feafon it with nutmeg, mix all together with the yolk of a raw. egg, and with a little flour, roll it up into little balls and fry them, but not too much. Then lay your fifte and balls before the fire, pour out all the fat of the pan, pour in the liquor which is boiled with the spice and herbs, stir it round in the pan, then put in half a pint of red wine, a few truffles and morels, a few mushroons, a spoonful of catchup, and the juice of half a small lemon. Stir in all together and let it boil, then stir in a piece of butter rolled in slour; stir it round, when your fauce is of a fine thickness put in your fish and balls, and when it is hot dish it up, put in the balls, and pour your fauce over. Garnish with lenion. In the same manner dress a small turbot, or any flat fish.

To boil Soals.

TAKE a pair of foals, make them clean, lay them in vinegar, falt and water two hours; then dry them in a cloth, put them into a flew-pan, put to them a pint of white wine, a bundle of fweet herbs, an onion fluck with fix cloves, fome whole pepper, and a little falt; cover them, and let them boil. When they are enough take them up, lay them in your diffi, flrain the liquor, and thicken it up with butter and flour. Pour the fauce over, and garnish with scraped horse-raddish and lemon. In this manner dress a little turbot. It is a genteel dish for supper. You may add prawns, or shrimps, or muscles to the sauce.

L

Another way to boil Soals.

TAKE three quarts of spring-water, and a handful of salt, let it boil; then put in your soals, boil them gently for ten minutes; then dish them up in a clean napkin, with anchovy sauce, or shrimp-sauce in boats.

To make a Collar of Fish in Ragoo, to look like a Breast of Veal collared.

TAKE a large eel, skin it, wash it clean, and parboil it, pick off the flesh, and beat it in a mortar; feason it with beaten mace, nutmeg, pepper, salt, a few sweet herbs, parsley and a little lemon peel chopped fmall; beat all well together with an equal quantity of crumbs of bread; mix it well together, then take a turbot, foals, scate, or thornback, or any flat fish that will roll cleverly. Lay the flat fish on the dresser, take away all the bones and fins, and cover your fish with the farce; then roll it up as tight as you can, and open the skin of your eel, and bind the collar with it nicely, so that it may be flat top and bottom, to stand well in the dish: then butter an earthen dish, and set it in upright; flour it all over, and flick a piece of butter on the top and round the edges, so that it may run down on the fish; and let it be well baked, but take great care it be not broke. Let there be a quarter of a pint of water in the dish.

In the mean time take the water the eel was boiled in, and all the bones of the fish. Set them on to boil, season them with mace, cloves, black and white pepper, sweet herbs, an onion. Cover it close, and let it boil till there is about a quarter of a pint; then strain it, add to it a few trusses and morels, a few mushrooms; two spoonfuls of catchup, a gill of red wine, a piece of butter as big as a large walnut rolled in flour. Stir all together, season with falt to your palate: save some of the farce you make of the cel, and mix with the yolk of an egg, and roll them up in little balls with flour, and fry them of a light brown. When your fish is enough, lay it in your

diffi, skim all the fat off the pan, and pour the gravy to your fauce. Let it all boil together till it is thick; then pour it over the roll, and put in your balls. Garnish with lemona.

This does best in a tin oven before the fire, because then you baste it as you please. This is a fine botton

difh.

To butter Crabs or Lobsters. -

TAKE two crabs or lobsters, being boiled, and cold, take all the meat out of the shells and bodies, mince it finall, and put it all together into a faucepan; add to it a glass of white wine, two spoonfuls of vinegar, a nutmeg grated, then let it boil up till it is thorough hot. Then have ready half a pound of fresh butter, melted with an anchovy, and the yolks of two eggs beat up and mixed with the butter; then mix crabs and butter all together, fliaking the fancepan constantly round till it is quite hot. Then have ready the great shell, either of a crab or lobster; lay it in the middle of your dish, pour some into the shell, and the rest in little faucers round the shell, sticking three-corner toasts between the saucers, and round the shell. This is a fine side-dish at a second courfe

To butter Lobsters another way.

PARBOIL your lobsters, then break the shells, pick out all the meat, cut it fmall, take the meat out of the body, mix it fine with a spoon in a little white wine; for example, a small lobster, one spoonful of wine; put it into a fance-pan with the meat of the lobster, four spoonfuls of white wine, a blade of mace, a little beaten pepper and falt. Let it stew all together a few minutes, then stir in a piece of butter, shake your sauce-pan round till your butter is melted, put in a spoonful of vinegar, and strew in as many crumbs of bread as will make it thick enough. When it is hot, pour it into your plate, and garnish with the chine of a lobster cut in four, peppered, salted, and broiled. This makes a pretty plate, or a fine diffi, with two or three lobsters. You may add one teaspoonful of time sugar to your fauce.

L 2

To roast Lobsters.

BOIL your lobsters, then lay them before the fire, and baste them with butter, till they have a fine froth. Dish them up with plain melted butter in a cup. This is as good a way to the full as roasting them, and not half the trouble.

To make a fine Difh of Lobsters.

TAKE three lobsters, boil the largest as above, and froth it before the fire. Take the other two boiled, and butter them as in the foregoing receipt. Take the two body shells, heat them hot, and fill them with the buttered meat. Lay the large lobster in the middle, and the two shells on each side; and two great claws of the middle lobster at each end; and the four pieces of chines or the two lobsters boiled, and laid on each end. This, if nicely done, makes a pretty dish.

To drefs a Crab.

from the skin, put it into a stew-pan, with half a pint of white wine, a little nutmeg, pepper and salt, over a slow fire. Throw in a few crumbs of bread, beat up one yolk of an egg with one spoonful of vinegar, throw it in, then shake the sauce-pan round a minute, and serve it up on a plate.

To flew Prawns, Shrimps, or Craw fish.

PICK out the tails, lay them by, about two quarts; take the bodies, give them a bruife, and put them into a pint of white-wine, with a blade of mace, let them flew a quarter of an hour, fiir them together, and ftrain, them; then wash out the sauce-pan, put to it the strained liquor and tails: grate a small nutmeg in, add a little salt, and a quarter of a pound of butter rolled in flour: shake it all together, cut a pretty thin toast round a quartern loas, toast it brown on both sides, cut it into fix pieces, lay it close together in the bottom of your dish, and pour your sish and sauce over it. Send it to table hot. If it be craw-sish or prawns, garnish your dish with some

of the biggest claws laid thick round. Water will do in the room of wine, only add a spoonful of vinegar.

To make Scollops of Ovflers. .

PUT your oysters into scollop-shells for that purpose. Set them on your gridiron over a good clear fire, let them flew till you think your ovsters are enough, then have ready fome crumbs of bread rubbed in a clean napkin, fill your shells and set them before a good fire, and baste them well with butter. Let them be of a fine brown, keeping them turning, to be brown all over alike; but a tin oven does them best before the fire. They eat much the best done this way; though most people stew the oysters first in a fauce pan, with a blade of mace, thickened with a piece of butter, and fill the shells, and then cover them with crumbs, and brown them with a hot iron: but the bread has not the fine taffe of the former.

To stew Muscles.

WASH them very clean from the fand in two or three waters, put them into a stew-pan, cover them close, and let them stew till all the shells are opened: then take them out one by one, pick them out of the shells, and look under the tongue to fee if there be a crab; if there is, you must throw away the muscle; fome will only pick out the crab, and eat the muscle. When you have picked them all clean, put them in to a fauce-pan: to a quart of muscles put half a pint of the liquor strained through a fieve, put in a blade or two of mace, a piece of butter as big as a large walnut rolled in flour; let them stew: toast some bread brown, and lay them round the dish, cut threecorner-ways; pour in the mufcles, and fend them to table hot.

Another Way to Reav Muscles.

CLEAN and flew your muscles as in the foregoing receipt, only to a quart of muscles put in a pint of liquor, and a quarter of a pound of butter rolled in a very little flour. When they are enough, have fome

crumbs of bread ready, and cover the bottom of your distribution, grate half a nutmeg over them, and pour the muscles and sauce all over the crumbs, and fend them to table.

A third Way to dress Muscles.

STEW them as above, and lay them in your dift, frew your crumbs of bread thick all over them, then fet them before a good fire, turning the dift round and round, that they may be brown all alike. Keep bafting them with butter, that the crumbs may be crifp, and it will make a pretty fide dift. You may to cockles the fame way.

To Stew Scollops.

BOIL them very well in falt and water, take them cut and frew them in a little of the liquor, a little white wine, a little vinegar, two or three blades of mace, two or three cloves, a piece of butter rolled in flour, and the juice of a Seville orange. Stew them well, and dish them up.

To ragoo Oyfiers.

TAKE a quart of the largest oysters you can get, open them, fave the liquor, and ftrain it through a fine fieve; wash your oysters in warm water. Make a batter thus: take two yolks of eggs, beat them well, grate in half a nutmeg, cut a little lenion-peel small, a good deal of parsley, a spoonful of the juice of fuinach, two spoonfuls of cream or milk, beat it up with flour to a thick batter; have ready fome butter in a stew-pan, dip your oysters one by one into the batter, and have ready fome crumbs of bread, then roll them in it, and fry them quick and brown; some with the crumbs of bread, and some without. Take them out of the pan, and fet them before the fire; then have ready a quart of chefnuts shelled and tkinned, fry them in the butter; when they are enough take them up, pour the fat out of the pan, shake a little flour all over the pan, and rub a piece of butter as big as a hen's egg all over the pan with your spoon, till it is melted and thick; taen put in the oyster-liquor, three or four blades of mace, stir it round, put in a few pistachio nuts shelled, let them boil, then put in the chesnuts, and half a pint of white wine, have ready the yolks of two eggs beat up with four spoonfuls of cream; stir all well together. When it is thick and fine, lay the oysters in the dish; and pour the ragoo over them. Garnish with chesnuts and lemon.

You may ragoo muscles the same way. You may leave out the pistachio-nuts, if you do not like them; but they give the sauce a fine flavour.

To ragoo Endive.

TAKE some fine white endive, three heads, lavthem in falt and water two or three hours; take a hundred of asparagus, cut off the green heads, chop the rest small, as far as is tender; lavit in salt and, water: take a bunch of celery, wash it and scrape it clean, cut it in pieces about three inches long, put it into a sauce-pan, with a pint of water, three or four blades of mace, some whole pepper tied in a rag, let it stew till it is quite tender; then put in the asparagus, shake the sauce-pan, let it simmer till the grass is enough. Take the endive out of the water, drain it, leave one large head whole, the other leaf by leaf. put it into a stew-pan, put to it a pint of white-wine; cover the pan close, let it boil till the endive is just enough, then put in a quarter of a pound of butter rolled in flour, cover it close, shaking the pan. When the endive is enough, take it up, lay the whole head in the middle, and with a spoon take out the celery and grass and lay round, the other part of the endive over that; then pour the liquor out of the fauce-pair into the flew pan, fir it together, feafon it with falt, and have ready the yolks of two eggs, beat up with a quarter of a pint of cream, and half a nutineg grated in. Mix this with the fance, keep it flirring all one way till it is thick; then pour it over your ragoo, and fend it to table hot.

To rayou French Beans.

TAKE a few beans, boil them tender; then take your stew-pan, put in a piece of butter, when it is melted, shake in some flour, and peel a large onion, slice it, and fry it brown in that butter; then put in the beans, shake in a little pepper and a little salt, grate a little nutmeg in, have ready the yolk of an egg and some cream; stir them all together for a minute or two, and dish them up.

To make a good Brown Gravy.

TAKE half a pint of small beer, or alethat is not bitter, and half a pint of water, an onion cut small, a little bit of lemon-peel cut small, three cloves, a blade of mace, some whole pepper, a spoonful of mushroom-pickle, a spoonful of walnut pickle, a spoonful of catchup, and an anchovy; first put a piece of butter into a sauce-pan, as big as a hen's egg, when it is melted, shake in a little flour, and let it be a little brown; then by degrees stir in the above ingredients, and let it boil a quarter of an hour, then strain it, and it is sit for fish or roots.

To fricasey Skirrets.

WASH the roots very well, and hoil them till they are tender; then the skin of the roots must be taken off, cut in slices, and have ready a little cream, a piece of butter rolled in flour, the yolk of an egg beat, a little nutmeg grated, two or three spoonsuls of white wine, a very little salt, and stir all together. Your roots being in the dish, pour the sauce over them. It is a pretty side dish. So likewise you may dress root of salsify and scorzonera.

Chardoons fried and buttered.

YOU must cut them about six inches long, and string them; then boil them till tender; take them out, have some butter melted in your stew-pan, steur them, and fry them brown; send them in a dish with melted butter in a cup. Or you may tie them up in bundles, and boil them like asparagus; put a toast under them, and pour a little melted butter over

them; or cut them into dice, and boil them like peas: tofs them up in butter, and fend them up hot.

Chardoons à la Fromage.

AFTER they are stringed, cut them an inch long, stew them in a little red wine till they are tender; season with pepper and salt, and thicken it with a piece of butter rolled in flour; then pour them into your dish, squeeze the juice of orange over it, then scrape Parmesan or Cheshire cheese all over them; then brown it with a cheese-iron, and serve it up quick and hot.

To make a Scotch Rabbit.

TOASTa piece of bread very nicely on both fides, butter it, cut a flice of cheefe about as big as the bread, toast it on both fides, and lay it on the bread.

To make a Welch Rabbit.

TOAST the bread on both fides, then toast the cheese on one fide, lay it on the toast, and with a hot iron brown the other fide. You may rub it over with mustard.

To make an English Rabbit.

TOAST a flice of bread brown on both fides, then lay it in a plate before the fire, pour a glass of red wine over it, and let it foak the wine up; then cut fome cheese very thin, and lay it very thick over the bread, and put it in a tin oven before the fire, and it will be toasted and browned presently. Serve it away hot.

Or do it, thus :

TOAST the bread, and foak it in the wine; fet it before the fire, cut your cheefe in very thin flices, rub butter over the bottom of a plate, lay the cheefe on, pour in two or three spoonfuls of white wine, cover it with another plate, set it over a chasing-dish of hot coals for two or three minutes; then stir it till it is done and well mixed. You may stir in a little mustard; when it is enough, lay it on the bread, just brown it with a hot shovel. Serve it away hot.

1 3

Sorrel with Eggs.

FIRST your forrel must be quite boiled and well. straiped, then poach three eggs fost, and three hard, butter your forrel well; fry some three-cornered toasts brown, lay the forrel in the dish, lay the fost eggs on it, and the hard between; stick the toast in and about it. Garnish with quartered orange.

A Fricasee of Artichoke-Bottoms.

TAKE them either dried or pickled; if dried, you must lay them in warm water for three or four hours, shifting the water two or three times; then have ready a little cream, and a piece of fresh butter stirred together one way over the fire till it is melted; then put in the artichokes, and when they are hot dish them up.

To fry Artichokes.

FIRST blanch them in water, then flour them, fry them in fresh butter, lay them in your dish, and pour melted butter over them. Or you may put a little red wine into the butter, and season with nutmeg, pepper, and salt.

A White Fricafey of Mushrooms.

TAKE a quart of fresh mushrooms, make them very clean, cut the largest-ones in two; put them in a stew-pan with sour spoonfuls of water, a blade of mace, a piece of lemon-peel; cover your pan close, and stew them gently for half an hour; beat up the volks of two eggs, with half a pint of cream, and a little nutineg grated in it, take out the mace and lemon-peel; put in the eggs and cream, keep it stirring one way all the time till it is thick, scason with solt to your palate; squeeze a little lemon-juice in, butter the crust of a French roll, and tooss it brown; put it in your dish, and the mushrooms over.

N. B. Be careful not to squeeze the lemon-juice in till they are finished, and ready to put in your dish; then squeeze it in, and stir them about for a minute,

then put them in your diffi.

To make buttered Loaves.

BEAT up the yolks of twelve eggs, with half the whites, and a quarter of a pint of yeast, strain them into a dish; season with salt and beaten ginger, then make it into a high passe with flour, lay it in a warm cloth for a quarter of an hour; then make it up into little loaves, and bake them or boil them with butter, and put in a glass of white wine. Sweeten well with sugar, lay the loaves in the dish, pour the sauce over them, and throw sugar over the dish.

Broccoli and Eggs.

BOIL your broccoli tender, faving a large bunch for the middle, and fix or eight little thick fprigs to flick round. Take a toast half an inch thick, toast it brown, as big as you would have it for your dish or butter-plate; butter some eggs thus: take six eggs, more or less as you have occasion, beat them well, put them into a fauce-pan, with a good piece of butter, a little salt, keep beating them with a spoon till they are thick enough, then pour them on the toast: set the biggest bunch of broccoli in the middle, and the other little pieces round and about, and garnish the dish with little sprigs of broccoli. This is a pretty side-dish, or a corner plate.

Afparagus and Eggs.

FOAST a bit of bread as big as you have occasion for, butter it, and lay it in your dish: butter some eggs as above, and lay it over it. In the mean time boil some grass tender, cut it small, and lay it over the eggs. This makes a pretty-side dish for a second course, or a corner-plate.

Broccoli and Sallad.

BROCCOLI is a pretty dish by way of sallad in the middle of a table. Boil it like asparagus, (in the beginning of the book you have an account how to clean it) lay it in your dish, beat up with oil and vinegar, and a little salt. Garnish with nasturtiumbuds.

Or boil it, and have plain butter in a cup. Or farce French rolls with it, and buttered eggs together, for change. Or farce your rolls with muscles done the same way as oysters, only no wine.

To make Potatoe Cakes.

TAKE potatoes, boil them, peel them, beat them in a mortar, mix them with the yolks of eggs, a little fack, fugar, a little beaten mace, a little nutmeg, a little cream, or melted butter, work it up into a pafte; then make it into cakes, or just what shapes you please, with moulds, fry them brown in fresh butter, lay them in plates or dishes, melt butter with sack and sugar, and pour over them.

A Pudding made thus:

MIX it as before, make it up in the shape of a pudding, and bake it; pour butter, sack, and sugar over it.

To make Potatoes like a Collar of Veal or Mutton.

MAKE the ingredients as before; make it up in the shape of a collar of veal, and with some of it make round balls. Bake it with the balls, set the collar in the middle, lay the balls round. Let your sauce be half a pint of red wine, sugar enough to sweeten it, the yolks of two eggs, beat up a little nutmeg, stir all these together for fear of curdling; when it is thick enough, pour it over the collar. This is a pretty: dish for a first or second course.

To broil Potatoes.

FIRST boil them, peel them, cut them in two, broil them till they are brown on both sides; then lay them in the plate or dish; and pour melted butter over them.

To fry Potatoes.

CUT them into thin flices, as big as a crown piece, fry them brown, lay them in the plate or dish, pour melted butter, and fack, and sugar over them. These are a pretty corner-plate.

Mashed Potatoes.

BOIL your potatoes, peel them and put them into a fauce-pau, mash them well; to two pounds of potatoes put a pint of milk, a little salt; stir them well together, take care they do not slick to the bottom; then take a quarter of a pound of butter, stir, it in, and serve it up.

To grill Shrimps.

SEASON them with falt and pepper, shred parsley, butter, in scollop shells, well; add some grated bread, and let them stew for half an hour. Brown them with a hot iron, and serve them up.

Buttered Shrimps. .

STEW two quarts of shrimps in a pint of whitewine with nutmeg; beat up eight eggs, with a little white wine and half a pound of butter, shaking the sauce-pan one way all the time over the fire till they are thick enough. Lay toasted sippets round a dish, and pour them over it; then serve them up.

To dress Spinach.

PICK and wash your spinach well, put it into a sauce-pan, with a little salt. Cover it close, and let it shew till it is just tender; and throw it into a sieve, drain all the liquor out, and chop it small, as much as the quantity of a French roll, add half a pint of cream to it, season with salt, pepper, and grated nutmeg, put in a quarter of a pound of butter, and set it a stewing over the fire a quarter of an hour, stirring it often. Cut a French roll into long pieces, about asthick as your singer, fry them, poach six eggs, lay them round on the spinach, stick the pieces of roll in and about the eggs. Serve it up either for a supper, or a side-dish at a second course.

Stewed Spinach and Eggs.

PICK and wash your spinach very clean, put it into a sauce-pan, with a little salt; cover it close, shake the pan often. When it is just tender, and whilst it is green, throw it into a sieve to drain, lay it into your dish. In the mean time have a stew-pan of

water boiling, break as many eggs into cups as you would peach. When the water boils put in the eggs, have an egg-flice ready to take them out with, lay them on the spinach, and garnish the dish with orange cut into quarters, with melted butter in a cup.

To boil Spinach, when you have not Room on the Fire to do it by ifalf.

HAVE a tin-box, or any other thing that shuts very close, put in your spinach, cover it so close as no water can get in, and put it into water, or a pot of liquor, or any thing you are boiling. It will take about an hour, if the pot or copper boils. In the fame manner you may boil peas without water.

Asparagus freced in French Rolls.

TAKE three French rolls, take out all the crumb, by first cutting a piece of the top-crust off; but be careful that the crust fits again the same place. Fry the rolls brown in fresh butter; then take a pint of cream, the yolks of fix eggs beat fine, a little falt and nutmeg, stir them well together over a flow fire till it begins to be thick. Have ready a hundred of small grafs boiled; then fave tops enough to stick the rolls with, the rest cut small and put into the cream, fill the loaves with them. Before you fry the rolls, make holes thick in the top-crust, and stick the grass in, that it may look as if it were growing. It makes a pretty fide-dish at a second course.

To make Oyster Loaves.

FRY the French rolls as above, take half a pint of oysters, stew them in their own liquor, then take out the oysters with a fork, strain the liquor to them, put them into a fauce-pan again, with a glass of whitewine, a little beaten mace, a little grated nurmeg, a quarter of a pound of butter rolled in flour; shake them well together, then put them into the rolls; and these make a pretty side-dish for a first course. You may rub in the crumbs of two rolls, and tofs up with the oysters.

To sterv Parsnips.

BOIL them tender, scrape them from the dust, cut them into slices, put them into a sauce-pan, with cream enough for sauce, a piece of butter rolled in flour, a little salt, and shake the sauce-pan often. When the cream boils, pour them into a plate for a corner-dish, or a side-dish at supper.

To mash Parsnips.

BOIL them tender, fcrape them clean, then fcrape all the foft into a fauce-pan, put as much milk or cream as will ftew them. Keep them slirring, and when quite thick, stir in a good piece of butter, and fend them to table.

To serv Cucumbers.

PARE twelve cucumbers, and flice them as thick as a half-crown, lay them in a coarse cloth to drain, and when they are dry, flour them and fry them brown in fresh butter; then take them out with an egg slice, lay them in a plate before the fire, and have ready one cucumber whole, cut a long piece out of the fide, and fcoop out all the pulp; have ready fried onions peeled and fliced, and fried brown with the fliced cucumber. Fill the whole cucumber with the fried onion, feafon with pepper and falt; put on the piece you cut out, and tie it round with pack-thread. Fry it brown, first flouring it, then take it out of the pan and keep it hot; keep the pan on the fire, and with one hand put in a little flour, while with the other you ftir it. When it is thick, put in two or three spoonfuls of water, and half a pint of white or red wine, two spoonfuls of catchup, stir it together, put in three blades of mace, four cloves, half a nutmeg, a little pepper and falt, all beat fine together; ftir it into the. fauce-pan, then throw in your cucumbers, give them a tofs or two, then lay the whole cucumbers in the. middle, the rest round, pour the sauce all over, untie the cucumber before you lay it into your diffi. Garnish the dish with fried onions, and fend it to table hot. This is a pretty fide-dish at a first course.

To Ragoo French Beans.

TAKE a quarter of a peck of French beans, string them, do not split them, cut them in three across, lay them in falt and water, then take them out and dry them in a coarse cloth; fry them brown, then pour out all the fat, put in a quarter of a pint of hot water, flir it into the pan by degrees, let it boil; then take a quarter of a pound of fresh butter rolled in a very little flour, two spoonfuls of catchup, one spoonful of mushroom pickle, and four of whitewine, an onion fluck with cloves, two or three blades of mace beat, half a nutmeg grated, a little pepper and falt; stir all together for a few minutes, then throw in the beans; fliake the pan for a minute or two, take out the onion, and pour them into your dish. This is a pretty side-dish, and you may garnish with what you fancy, either pickled French beans, mushrooms, famphire, or any thing else.

A Ragoo of Beans, with a Farce.

RAGOO them as above, take two large carrots, scrape and boil them tender, then mash them in a pan, season with pepper and salt, mix them with a little piece of butter and the yolks of two raw eggs. Make it into what shape you please, and baking it a quarter of an hour in a quick oven will do, but a tin oven is the best; lay it in the middle of the dish; and the ragoo round. Serve it up for a first course.

Or this Way, Beans ragooed with Cabbage.

TAKE a nice little cabbage, about as big as a pint bason; when the outside leaves, tops and stalks are cut off, half boil it, cut a hole in the middle pretty big, take what you cut out and chop it very fine, with a few of the beans boiled, a carrot boiled and mashed and a turnip boiled; mash all together, put them into a sauce-pan, season them with pepper, salt, and nutmeg, a good piece of butter, stew them a few minutes over the fire, stirring the pan often. In the mean time put the cabbage into a sauce-pan, but take great care it does not fall to pieces; put to it sour spoonfuls of water, two of wine, and one of catchup;

have a spoonful of mushroom-pickle, a piece of butter rolled in a little flour, a very little pepper; cover it close and let it stew softly till it is tender; then take it up carefully and lay it in the middle of the dish, pour your mashed roots in the middle to fill it up high, and your-ragoo round it. You may add the liquor the cabbage was stewed in, and send it to table hot. This will do for a top, bottom, middle, or side-dish. When beans are not to be had, you may cut carrots and turnips into little slices, and sry them; the carrots in little round slices, the turnips in pieces about two inches long, and as thick as one's singer, and toss them up in the ragoo round.

Beans ragooed with Parsnips.

TAKE two large parsnips, scrape them clean, and boil them in water. When tender take them up, scrape all the soft into a sauce-pan, add to them four spoonfuls of cream, a piece of butter as big as an hen's egg, chop them in a sauce-pan well; and when they are quite thick, heap them up in the middle of the dish, and the ragoo round.

Beans ragooed with Potatoes.

BOIL two pounds of potatoes foft, then peel them, put them into a fauce pan, put to them half a pint of milk, stir them about, and a little salt; then stir in a quarter of a pound of butter, keep stirring all the time till it is so thick that you cannot stir the spoon in it hardly for stiffness, then put it into a halfpenny Welch dish, first buttering the dish. Heap them as high as they will lie, sour them, pour a little melted butter over it, and then a few crumbs of bread. Set it into a tin oven before the sire; and when brown, lay it in the middle of the dish (take great care you do not mash it,) pour your ragoo round it and send it to table hot.

To ragoo Celery.

WASH and make a bunch of celery very clean, cut it in pieces, about two inches long, put it into a stew-pan with just as much water as will cover it, tie three or four blades of mace, two or three cloves,

about twenty corns of whole pepper in a muslin rag loose, put it into the stew-pan, a little onion, a little bundle of sweet herbs; cover it close, and let it stew softly and tender; then take out the spice, onion and sweet herbs, put in half an ounce of truffles and morels, two spoonfuls of catchup, a gill of red wine, a piece of butter as big as an egg rolled in flour, six farthing French rolls, season with falt to your palate, stir it all together, cover it close, and let it stew till the sauce is good and thick. Take care that the rolls do not break, shake your pan often: when it is enough dish it up, and garnish with lemon. The yolks of six hard eggs, or more, put in with the rolls, will make it a fine dish. This for a first course.

If you would have it white, put in white wine in-

stead of red, and some cream for a second course.

To ragoo Mushrooms.

PEEL and scrape the slaps, put a quart into a sauce-pan, a very little salt, set them on a quick sire, let them boil up, then take them off, put to them a gill of red wine, a quarter of a pound of butter rolled in a little flour, a little nutmeg, a little beaten mace, set it on the fire, stir it now and then; when it is thick and fine, have ready the yolks of six eggs hot, and boiled in a bladder hard, lay it in the middle of your dish, and pour the ragoo over it. Garnish with broiled mushrooms.

A pretty Dish of Eggs.

BOIL fix eggs hard, peel them, and cut them into thin flices, put a quarter of a pound of butter into a flew-pan, then put in your eggs and fry them quick. Half a quarter of an hour will do them. You must be very careful not to break them; throw over them pepper, falt, and nutnieg, lay them in your dish before the fire; pour out all the fat, shake in a little flour, and have ready two shalots cut small; throw them into the pan, pour in a quarter of a pint of white wine, a little juice of lemon, and a little piece of butter rolled in flour. Stir all together till it is thick; if you have not sauce enough, put in a little more

wine, toast some slices of bread cut three corner-ways, and lay it round your disti, pour the sauce altover, and fend it to table hot. You may put sweet oil on the toast, if it be agreeable.

Eggs à la Tripe.

BOIL your eggs hard, take off the stiells and cut them long-ways in four quarters, put a little butter into a stew-pan, let it melt, shake in a little flour, stir it with a spoon, then put in your eggs, throw a little grated nutmeg all over, a little salt, a good deal of shred parsley, shake your pan round, pour in a little cream, toss the pan round carefully, that you do not break the eggs. When your fauce is thick and fine, take up your eggs, pour the sauce all over them, and garnish with lemon.

A Fricasey of Eggs.

BOIL eight eggs hard, take off the shells, cut them into quarters, have ready half a pint of cream, and a quarter of a pound of fresh butter, stir it together over the fire till it is thick and smooth, lay the eggs in the dish, and pour the sauce all over. Garnish, with the hard yolks of three eggs cut in two, and lay round the edge of the dish.

A Ragoo of Eggs.

BOIL twelve eggs hard, take off the shells, and with a little knife very carefully cut the white across longways, so that the white may be in two halves, and the yolks whole. Becarefulneither to break the whites nor yolks, take a quarter of a pint of pickled mushrooms chopped very fine, half an ounce of trusses and morels, boiled in three or sour spoonfuls of water, save the water, and chop the trusses and morels very small, boil a little parsley, chop it sine, mix them together with the trusse water you saved, grate a little nutmeg in, a little beaten mace, put it into a sauce pan with three spoonfuls of water, a gill of red wine, one spoonful of catchup, a piece of butter as big as a large walnut rolled in slour, stir all together, and let it boil. In the mean time get ready your eggs, lay the yolks and whites in order in your dish, the hollow parts of

the whites uppermost, that they may be filled, take fome crumbs of bread, and fry them brown and crisp, as you do for larks, with which fill up the whites of the eggs as high as they will lie, then pour in your fauce all over, and garnish with fried crumbs of bread. This is a very genteel pretry dish, if it be well done.

To broil Eggs.

CUT a toast round a quartern loaf, brown it, lay it on your dish, butter it, and very carefully break six or eight eggs on the toast, and take a red-hot shovel, and hold over them. When they are done, squeeze a Seville orange over them, grate a little nutmeg over it, and serve it up for a side-plate. Or you may poach your eggs, and lay them on a toast, or toast your bread crisp, and pour a little boiling water over it, season with a little salt, and then lay your poached eggs on it.

To drefs Eggs with Bread.

TAKE a penny loaf, soak it in a quart of hot milk two hours, or till the bread is soft, then strain it through a coarse sieve, put to it two spoonfuls of orange slower-water, or rose-waser, sweeten it, grate in a little nutmeg, take a little dish, butter the bottom of it, break in as many eggs as will cover the bottom of the dish, pour in the bread and milk, set it in a tin oven before the fire, and bals an hour will bake it, it will do on a chasing-dish of coals. Cover it close before the fire, or bake it in a slow oven.

To farce Eggs.

GET-two cabbage-lettuces, feald them, with a few mushrooms, parsley, forrel, and chervil, then chop them very small, with the yolks of hard eggs, seasoned with salt and nutmeg, then stew them in butter, and when they are enough, put in a little cream, then pour them into the bottom of a dish. Take the whites, and chop them very fine with parsley, nutmeg, and salt. Lay this round the brim of the dish, and hold a red-hot fire-shovel over it to brown it.

Eggs with Lettuce.

SCALD some cabbage lettuce in sair water, squeeze

them well, then flice them, and tofs them in a faucepan with a piece of butter; feason them with pepper, falt, and a little nutmeg. Let them stew half an hour, chop them well together; when they are enough, lay them in your dish, fry some eggs nicely in butter and lay on them. Garnish with Seville orange.

To fry Eggs as round as balls.

HAVING a deep frying-pan, and three pints of clarified butter, heat as hot as for fritters, and stir it with a stick, till it runs round like a whirlpool; then break an egg into the middle and turn it round with your stick till it be as hard as a poached egg; the whirling round of the butter will make it as round as a ball, then take it up with a slice, and put it in a dish before the fire: they will keep hot half an hour and yet be soft; you may do as many as you please. You may serve these with what you please, nothing better than stewed spinach, and garnish with orange.

To make an Egg as big as twenty.

PART the yolks from the whites, strain them both feparate through a sieve, tie the yolks up in a bladder in the form of a ball. Boil them hard, then put this ball into another bladder, and the whites round it; tie it up oval fashion, and boil it. These are used for grand sallads. This is very pretty for a ragoo; boil five or six yolks together, and lay in the middle of the ragoo of eggs; and so you may make them of any size you please.

To make a grand Diff of Eggs.

YOU must break as many eggs as the yolks will fill a pint bason, the whites by themselves, tie the yolks by themselves in a bladder round, boil them hard: then have a wooden bowl that will hold a quart, made like two butter dishes, but in the sliape of an egg, with a hole through one at the top. You are to observe, when you boil the yolks, to run a packthread through and leave a quarter of a yard hanging out. When the yolk is boiled hard, put it into the bowldish, but be careful to hang it so as to be in the middle. The string being drawn through the hole, then

clap the two bowls together, and tie them tight, and with a funnel pour in the whites through the hole; then flop the hole close and boil it hard. It will take an hour. When it is boiled enough, carefully open it and cut the ftring close. In the mean time take twenty eggs, beat them well, the yolks by themselves and the whites by themselves; divide the whites into two, and boil them in bladders the shape of an egg. When they are boiled hard, cut one in two long ways, and one cross ways, and with a fine fliarp knife cut out some of the white in the middle; lay the great egg in the middle, the two long halves on each fide with the hollow part uppermost, and the two round flat between. Take an ounce of truffles and morels; cut very fmall, boil them in half a pint of water till they are tender, then take a pint of fresh mushrooms clean picked, washed and chopped fmall, and put into the truffles and morels. Let them boil, add a little falt, a little beaten nutmeg, a little beaten mace, a gill of pickled mushrooms chopped fine. Boil fixteen of the yolks hard in a bladder, then chop them and mix them with the other ingredients; thicken it with a lump of butter rolled in flour, shaking your sauce-pan round till hot and thick, then fill the round with this, turn them down again, and fill the long ones; what remains, fave to put into the fauce-pan. Take a pint of cream, a quarter of a pound of butter, the other four volks beat fine, a gill of white wine, a gill of pickled mushrooms, a little beaten mace, a little nutmeg: put all into the fauce-pan to the other ingredients, and ffir all well together one way till it is thick and fine; pour it over ail, and garnish with notched lemon.

This is a grand dish at a second course. Or you may mix it up with red wine and butter, and it will

do for a first course.

To make a pretty Dish of Whites of Eggs.

TAKE the whites of twelve eggs, beat them up with four fpoopfuls of role water, a little grated lemonpeel, a little nutmeg, and sweeten with sugar: mix theat well, boil them in four bladders, tie them in the

shape of an egg, and boil them hard. They will take half an hour. Lay them in your dish, when cold, mix half a pint of thick cream, a gill of sack, and half the juice of a Seville orange. Mix all together, sweeten with fine sugar, and pour over the eggs. Serve it up for a side-dish, at supper, or when you please.

To drefs Beans in Ragoo.

YOU must boil your beans so that the skin will slip off. Take about a quart, season them with pepper, salt, and nutmeg, then flour them, have ready some butter in a stew-pan, throw in your beans, fry them of a sine brown, then drain them from the sat, and lay them in your dish. Have ready a quarter of a pound of butter melted, and half a pint of blanched beans boiled, and beat in a mortar, with a very little pepper, salt, and nutmeg, then by degrees mix them in the butter, and pour over the other beans. Garnish with boiled and fried beans, and so on till you salt the rim of your dish. They are very good without frying, and only plain melted butter over them.

An Aumlet of Beans.

BLANCH your beans, and fry them in sweet butter, with a little parsley, pour out the butter, and pour in some cream. Let it simmer, shaking your pan, season with pepper, salt and nutmeg, thicken with three or sour yolks of eggs, have ready a pint of cream, thickened with the yolks of sour eggs, season with a little salt, pour it in your dish, and lay your beans on the aumlet, and serve it up hot.

The fame way you may drefs mushrooms, truffles, green peas, asparagus, and artichoke bottoms, spinach, forrel, &c. all being first cut into small pieces, or shred

fine.

To make a Bean Tanfey.

TAKE two quarts of beans, blanch and beat them very fine in a mortar, feafon with pepper, falt, and mace; then put in the yolks of fix eggs, and a quarter of a pound of butter, a pint of cream, half a pint of fack, and fweeten to your palate. Soak four Naples

biscuits in half a pint of milk, mix them with the other ingredients, half a pint of the juice of spinach, with two or three sprigs of tansey with it. Butter a pan, and bake it, then turn it on a dish, and slick citron and orange-peel candied, cut small, and stuck about it. Garnish with Seville orange.

To make a Water Tanfey.

TAKE twelve eggs, beat them very well, half a manchet grated, and fifted through a cullender, or half a penny roll, half a pint of fair-water, colour it with the juice of fpinach, and one small sprig of tansey beat together, season it with sugar to your palate, a little salt, a small nutneg grated, two or three spoonfuls of rose water, put it into a skillet, stir it all one way, and let it thicken like a hasty pudding; then bake it, or you may butter a stew-pan and put it into it. Butter a dish, and lay over it. When one side is enough, turn it with the dish, and slip the other side into the pan. When that is done, set it into a maszareen, throw, sugar all over, and garnish with orange.

Peas Françoife.

TAKE a quart of shelled peas, cut a large Spanish onion, or two middling ones small, and two cabbage or Silesia lettuces cut small, put them into a saucepan, with half a pint of water, season them with a little salt, a little beaten pepper, and a little beaten mace and nutmeg. Cover them close, and let them stew a quarter of an hour, then put in a quarter of a pound of fresh butter rolled in a little flour, a spoonful of catchup, a little piece of burnt butter as hig as a nutmeg, cover them close, and let it simmer softly an hour, often shaking the pan. When it is enough, serve it up for a side dish.

For an alteration, you may stew the ingredients as above: then take a small cabbage lettuce, and half boil it, then drain it, cut the stalks flat at the bottom, so that it will stand firm in the dish, and with a knife very carefully cut out ihe middle, leaving the outside leaves whole. Put what you cut out into a

fauce-pan, chop it, and put a piece of butter, a little pepper, falt, and nutmeg, the yolk of a hard egg chopped, a few crumbs of bread, mix all together, and when it is hot fill your cabbage, put fome butter into a flew-pan, tie your cabbage, and fry it till you think it is enough, then take it up, untie it, and first pour the ingredients of peas into your dish, set the forced cabbage in the middle, and have ready four artichoke bottoms fried, and cut in two, and laid round the dish. This will do for a top-dish.

Green Peas with Cream.

TAKE a quart of fine green peas, put them into a fiew-pan with a piece of butter as big as an egg, rolled in a little flour, feafon them with a little falt and nutmeg, a bit of fugar as big as a nutmeg, a little bundle of fweet herbs, fome parfley chopped fine, a quarter of a pint of boiling water. Cover them close, and let them stew very foftly half an hour, then pour in a quarter of a pint of good cream. Give it one boil, and serve it up for a side-plate.

A Farce-meagre Cabbage.

TAKE a white-heart cabbage, as big as the bottom of a plate, let it boil five minutes in water, then drain it, cut the stalk flat to stand in the dish, then carefully open the leaves, and take out the infide, leaving the outfide leaves whole. 'Chop what you take out very fine, take the flesh of two or three Hounders or plaife, clean from the bone; chop it with the cabbage, the yolks and whites of four hard eggs, a handful of picked parsley, beat all together in a mortar, with a quarter of a pound of melted butter; mix it up with the yolk of an egg, and a few crumbs of bread, fill the cabbage, and tie it together, put it into a deep stew pan, or fauce pan, put to it half a pint of water, a quarter of a pound of butter rolled in a little flour, the yolks of four hard eggs, an onion fluck with fix cloves, whole pepper and mace tied in a moflin rag, half an ounce of truffles and morels, a spoonful of catchup, a few pickled mushrooms, cover it close, and let it simmer

M

an hour. If you find it is not enough, you must do itlonger. When it is done, lay it in your dish, untie it, and pour the sauce over it.

To farce Cucumbers.

TAKE fix large cucumbers, cut a piece of the top, and fcoop out all the pulp, take a large white cabbage boiled tender, take only the heart, chop it fine, cut a large onion fine, shred some parsley and pickled mushrooms small, two hard eggs chopped very fine, feason it with pepper, falt, and nutmeg, stuff your cucumbers full, and put on the pieces, tie them with a packthread, and fry them in butter of a light brown. Have the following fauce ready, take a quarter of a pint of red wine, a charter of a pint of boiling water, a small onion chopped fine, a little pepper and falt, a piece of butter as at a walnut, rolled in flour. When the cucumbers are enough, lay them in your dish, pour the fat out of the pan, and pour in this sauce; let it, boil, and have ready the yolks of two eggs beat fine, mixed with two or three spoonfuls of the fauce, then turn them into the pan, let them boil, keeping it stirring all the time, untie the strings, and pour the sauce over. Serve it up for a de-dish. Garnish with the tops.

To stew Cucumbers.

TAKE fix large cucumbers, flice them, take fix large onions, peel and cut them in thin flices, fry them both brown, then drain them and pour out the fat, put them into the pan again, with three spoonfuls of hot water, a quarter of a pound of butter rolled in flour, and a tea-spoonful of mustard, season with pepper and salt, and let them stew a quarter of an hour softly, shaking the pan often. When they are enough dish them up.

Fried Celery.

TAKE fix or eight heads of celery, cut off the green tops, and take off the outfide stalks, wash them clean, and pare the roots clean, then have ready half a pint of white wine, the yolks of three eggs beat fine, a little falt and nutmeg, mix all well

together with flour into a batter, dip every head into the batter and fry them in butter. When enough, lay them in your dish, and pour melted butter over them.

Celery with Cream.

WASH and clean fix or eight heads of celery, cut them about three inches long, boil them tender, pour away all the water, and take the yolks of four eggs beat fine, half a pint of cream, a little falt and nutmeg, pour it over, keeping the pan fliaking all the while. When it begins to be thick dish it up.

Cauliflowers fried.

TAKE two fine cauliflowers, boil them in milk and water, then leave one whole, and pull the other to pieces; take half a pound of butter, with two spoonfuls of water, a little dust of flour, and melt the butter in a stew-pan; then put in the whole caulistower cut in two, and the other pulled to pieces, and fry it till it is of a very light brown. Season it with pepper and falt. When it is enough, lay the two halves in the middle, and pour the rest all over.

To make an Oatmeal Pudding.

TAKE a pint of fine oatmeal, boil it in three pints of new milk, stirring it till it is as thick as a hastypudding; take it off, and stir in half a pound of fresh butter, a little beaten mace and nutnieg, and a gill of fack; then beat up eight eggs, half the whites, ftir all well together, lay puff paste all over the dish, pour in the pudding, and bake it half an hour. Or you may boil it with a few currants.

To make a Potatoe Pudding.

TAKE a quart of potatoes, boil them fost, peel: them, and math them with the back of a spoon, and rub them through a fieve, to have them fine and smooth; take half a pound of fresh butter melted. half a pound of fine fugar, beat them well together till they are very fmooth, beat fix eggs, whites and all, stir them in, and a glass of fack or brandy. You may add half a pound of currants, boil it half an

hour, melt butter with a glass of white wine: sweeten with sugar, and pour over it. You may bake it in a dist, with puff-paste all round the dish at the bottom.

To make a second Potatoe Pudding.

BOIL two pounds of potatoes, and beat them in a mortar fine, beat in half a pound of melted butter, boil it half an hour, pour melted butter over it with a glass of white wine, or the juice of a Seville orange, and throw fugar all over the pudding and dish.

To make a third firt of Potatoe Pudding.

TAKE two pounds of white potatoes, boil them foft, peel and beat them in a mortar, or strain them through a fieve till they are quite fine; then mix in half a pound of fresh butter melted, then beat up the volks of eight eggs and three whites, stir them in, add half a pound of white sugar finely pounded, half a pint of sack, stir it well together, grate in half a large nutmeg, and stir in half a pint of cream, make a puff-paste, and lay all over your dish and round the edges; pour in the pudding, and bake it of a fine light brown.

For change, put in half a pound of currants; or you may strew over the top half an onnce of citron and orange peel cut thin, before you put it into the

oven.

To make an Orange Pudding.

TAKE the yolks of fixteen eggs, beat them well, with half a pound of melted butter, grate in the rind of two Seville oranges, beat in half a pound of fine fugar, two spoonfuls of orange-flower water, two of rose water, a gill of sack, half a pint of cream, two Naples biscuits, or the crumb of an halfpenny roll soaked in the cream, and mixall well together. Make a thin puff-paste, and lay all over the desh and round the rim, pour in the pudding and bake it. It will take about as long baking as a custand.

To make a second Sort of Orange Pudding.

YOU must take sixteen yalks of eggs, beat them fine, mix them with half a pound of fresh butter melted, and half a pint of white sugar, half a pint of cream, a little rose-water, and a little nutmeg. Cut the peel of a fine large Seville orange, so thin as none of the whites appear, beat it in a fine mortar till it is like a paste, and by degrees mix in the above ingredients all together; the lay a pussing all over the dish, pour in the ingredients, and bake it.

To make a third Orange Pudding.

TAKE two large Seville, oranges, and grate off the rind as far as they are yellow; then put your 'oranges in fair water, and let them boil till they are tender. Shift the water three or four times to take out the bitterness; when they are tender, cut them open and take away the feeds and strings, and beat the other part in a mortar, with half a pound of sugar, till it is a paste: then put to it the yolks of six eggs, three or four spoonfuls of thick cream, half a Naples biscuit grated: mix these together, and melt a pound of fresh butter very thick, and stir it well in. When it is cold, put a little thin puff paste about the bottom and rim of the dish; pour in the ingredients, and bake it about three quarters of an hour.

To make a fourth Orange Pudding.

TAKE the outside rind of three Seville oranges, boil them in several waters till they are tender, then pound them in a mortar, with three quarters of a pound of sugar; then blanch half a pound of sweet almonds, beat them very fine with rose-water to keep them from oiling, then beat sixteen eggs, but six whites, a pound of fresh butter, beat all these together till it is light and hollow: then lay in a thin purf-paste all over a dish, and put in the ingredients. Bake it with your tarts.

To make a Lemon Pudding.

TAKE three lemons, cut the rind off very thin, boil them in three feparate waters till very tender.

then pound them very fine in a mortar, have ready a quarter of a pound of Naples bifcuit, boiled up in a quart of milk or cream; mix them and the lemon rind with it; beat up twelve yolks and fix whites of eggs very fine, melt a quarter of a pound of butter, half a pound of fine fugar, a little orange-flower water; mix all well together, put it over the flove, and keep it ftirring till it is thick, squeeze the juice of half a lemon in; put puff-paste round the rim of your dish, put the pudding stuff in, cut some candied sweetmeats and put over: bake it three quarters of an hour, and send it up hot.

Another Way to make a Lemon-Pudding.

TAKE three lemons and grate the rinds off, beat up twelve yolks and fix whites of eggs, put in half a pint of cream, half a pound of fine fugar, a little orange flower-water, a quarter of a pound of butter melted; mix all well together, fqueeze in the juice of two lemons; put it over the flove, and keep ftirring it till it is thick; put a puff-paste round the rim of the dish, put in your pudding-stuff with some candied smeetmeats cut small over it, and bake it three quarters of an hour.

To bake an Almond-Pudding.

BLANCH half a pound of fweet almonds, and four bitter ones, in warm-water, take them and pound them in a marble mortar, with two spoonfuls of orange-flower-water, and two of rose-water, a gill of fack; mix in sour grated Naples biscuits, three quarters of a pound of melted butter; beat eight eggs, and mix them with a quart of cream boiled, grate in half a nutmeg and a quarter of a pound of tugar; mix all well together, make a thin puss-passe, and lay all over the dish. Pour in the ingredients, and bake it.

To boil an Almond-Pudding.

BEAT a pound of fweet almonds as small as possible, with three spoonfuls of rose-water, and a gill of fack or white wine, and mix in half a pound of fresh

butter melted, with five yolks of eggs and two whites, a quart of cream, a quarter of a pound of fugar, half a nutmeg grated, one spoonful of flour, and three spoonfuls of crumbs of white bread: mix all well together, and boil it. It will take half an hour boiling.

To make a Sago-Pudding.

LET half a pound of fago be washed well in three or four waters, then put to it a-quart of new milk, and let it boil together till it is thick; stir it carefully (for it is apt to burn,) put in a stick of cinnamon when you fet it on the fire; when it is boiled take it out, before you pour it out, stir in half a pound of fresh butter, then pour it into a pan, and beat up niue eggs, with five of the whites, and four spoonfuls of tack; stir all together, and sweeten to your taste. Put in a quarter of a pound of currants clean washed and rubbed, and just plumped in two spoonfuls of sack and two of rose-water: mix all well together, stir it well over a flow fire till it is thick, lay a puff-paste over a dish. Pour in the ingredients, and bake it.

To make a Millet-Pudding.

YOU must get half a pound of millet-seed, and after it is washed and picked clean, put to it half a pound of sugar, a whole nutmeg grated, and three quarts of milk. When you have mixed all well together, break in half a pound of fresh butter, and butter your dish. Pour it in and bake it.

To make a Carrot-Pudding.

YOU must take a raw carrot, scrape it very clear, and grate it: take half a pound of the grated carrot, and a round of grated bread, beat up eight eggs, leave out half the whites, and mix the eggs with half a pint of cream; then slir in the bread and carrot, half a pound of fresh butter melted, half a pint of fack, and three spoonfuls of orange-slower water, a nutmeg grated. Sweeten to your palate. Mix all well together, and if it is not thin enough, stir in a little

new milk or cream. Let it be of a moderate thickness, lay a puff-passe all over the dist, and in the ingredients. Bake it; it will take an hour's baking. Or you may boil it; but then you must melt butter, and put in white-wine and sugar.

A second Carrot-Pudding.

GET two penny loves, pare off the crust, soak them in a quart of boiling milk, let it stand till it is cold, then grate in two or three large carrots, then put in eight eggs well beat, and three quarters of a pound of fresh butter melted, grate in alittle nutmer, and sweeten to your taste. Cover your dish with puff-paste, pour in the ingredients, and bake it an hour.

To make a Cowslip Pudding.

HAVING got the flowers of a peck of cowflips, cut them and pound them small, with half a pound of Naples biscuits, grated, and three pints of cream. Boil them a little; then take them off the fire, and beat up sixteen eggs, with a little cream and rose-water. Sweeten to your palate. Mix it all well together, butter a distinct and pour it in. Bake it, when it is enough, throw fine sugar over and serve it up. Or you may make half the quantity.

Note-new milk will do in all those puddings,

when you liave no cream.

To make Quince, Apricot, or White-Pear Plumb-Pudding.

SCALD your quinces very tender, pare them very thin, scrape off the soft; mix it with sugar very sweet, put a little ginger and a little cinnamon. To a pint of cream you must put three or sour yolks of epgs, and stir it into your quinces till they are of a good thickness. It must be pretty thick. So you may do apricots or white-pear plumbs. Butter your dish, pour it in, and bake it.

To make a Pearl-Barley-Pudding.

GET a pound of pearl-barley, wash it clean, put toit three quarts of new-milk, and half a pound of

double-refined fugar, a nutmeg grated; then put it into a deep pan, and bake it with brown bread. Take it out of the oven, beat up fix eggs: mix all well together, butter a difli, pour it in, bake it again an hour, and it will be excellent.

To make a French Barley-Pudding.

PUT to a quart of cream fix eggs well beaten, half the whites, fweeten to your palate, a little orangeflower water, or rose-water, and a pound of melted butter; then put in fix handfuls of French barley, that has been boiled tender in milk, butter a dish, and put it in. It will take as long baking as a venifon pasty.

To make an Apple-Pudding ...

TAKE twelve large pippins, pare them, and take out the cores, put them into a fauce pan, with four or five spoonfuls of water. Boil them till they are fost and thick; then beat them well, stir in a pound of loaf fugar, the juice of three lemons, the peel of two lemons, cut thin and beat fine in a mortar, the y€lks of eight eggs; mix all well together, bake it in a flack oven: when it is near done, throw over s a little fine fugar. You may bake it in a puff-paste as you do the other puddings.

To make an Italian Pudding ...

TAKE a pint of cream, and flice in some French rolls, as much as you think will make it thick enough, beat ten eggs fine, grate nutmeg, butter the bottom' of the diffi, flice twelve pippins into it, throw fome orange-peel and fugar over, and half a pint of red wine; then pour your cream, bread, and eggs over it; first lay a puff-paste at the bottom of the dish and round the eggs, and bake it half an hour.

To make a Rice Pudding

TAKE a quarter of a pound of rice, put it into a fauce-pan, with a quart of new-milk, a stick of cinnamon, stir it often, to keep it from sticking to the sauce-pan. When it is boiled thick, pour it into a

pan, stirin a quarter of a pound of fresh butter, and sugar to your palate; grate in half a nutmeg, add three or four spoonfuls of rose-water, and stir it all well together; when it is cold, beat up eight eggs with half the whites, beat it all well together, butter a dish, pour it in, and bake it. You may lay a puffpasse first all overthe dish. For change, put in a sew currants and sweetmeats, if you chuse it.

A second Rice Pudding.

GET half a pound of rice, put to it three quarts of milk, stir in half a pound of sugar, grate a small nutmeg in, and break in half a pound of fresh butter; butter a dish, and pour it in and bake it. You may add a quarter of a pound of currants, for change. If you boil the rice and milk, and then stir in the sugar, you may bake it before the fire, or in a tin oven. You may add eggs, but it will be good without.

A third Rice Pudding.

TAKE fix ounces of the flour of rice, put it into a quart of milk, and let it boil till it is pretty thick, flirring it all the while; then pour it into a pan, flir in half a pound of fresh butter, and a quarter of a pound of sugar; when it is cold, grate in a nutmeg, beat six eggs with a spoonful or two of sack, beat and slir all well together, lay in a thin puff-paste on the bottom of your dish, pour it in and bake it.

To beil a Custard Pudding.

TAKE a pint of cream, out of which take two or three spoonfuls, and mix with a spoonful of sine flour; set therest to boil. When it is boiled, take it off, and stir in the cold cream, and slour very well; when it is cool, beat up five yolks and two whites of eggs, and slir in a little, and some nutneg, and two or three spoonfuls of sack; sweeten to your palate; butter a wooden bowl, and pour it in, tie a cloth over it, and boil it half an hour. When it is cnough, untie the cloth, turn the pudding out into your dish, and pour melted butter over it.

To make a Flour Pudding.

TAKE a quart of milk, beat up eight eggs, but four of the whites, mix them with a quarter of a pint of milk, and stir into that four large spoonfuls of flour, beat it well together, boil fix bitter almonds in two spoonfuls of water, pour the water into the eggs, blanch the almonds, and beat them fine in a mortar; then mix them in with half a large nutmeg, and a tea spoonful of falt; then mix in the rest of the milk, flour your cloth well, and boil it an hour; pour melted butter over it, and fugar, if you like it, thrown all over. Observe always in boiling puddings, that the water boils before you put them into the pot, and have ready; when they are boiled, a pan of clean cold water; just give your pudding one dip in, then untie the cloth, and it will turn out, without sticking to the cloth.

To make a Batter-Pudding.

TAKE a quart of milk, beat up fix eggs, half the whites, mix as above, fix spoonfuls of flour, a tea-spoonful of falt, and one of beaten ginger; then mix all together, boil it an hour and a quarter, and pour melted butter over it. You may put in eight eggs, if you have plenty, for change, and half a pound of prunes or currants.

To make a Batter Pudding without Eggs.

TAKE a quart of milk, mix six spoonfuls of flour with a little of the milk first, a tea-spoonful of salt, two tea-spoonfuls of beaten ginger, and two of the tincture of saffron; then mix all together, and boil it an hour. You may add fruit as you think proper.

To make a Grateful Pudding.

TAKE a pound of fine flour, and a pound of white bread grated, take eight eggs, but half the whites, beat them up, and mix them with a pint of new milk, then stir in the bread and flour, a pound of raisins stoned, a pound of currants, half a pound of sugar, a little beaten ginger: mix all wel together, and either bake or boil it. It will take three quarter of an hour baking. Put cream in, instead of milizif you have it. It will be an addition to the pudding.

To make a Bread Pudding.

CUT off the crust of a penny white loaf, and slice it thin into a quart of milk, set it over a chassing dish of coals till the bread has soaked up all the milk, then put in a piece of sweet butter, stir it round, let it stand till cool; or you may boil your milk, and pour over your bread and cover it up close, does full as well; then take the volks of fix eggs; the whites of three, and beat them up with a little rose-water and nutneg, a little salt and sugar, if you chuse it. Mix all well together, and boil it one hour.

To make a fine Bread Pudding.

TAKE all the crumb of a stale penny-loaf, cut it thin, a quart of cream, fet it over a flow fire, till it is icalding hot, then let it stand till it is cold, beat up the bread and cream well together, grate in some nutmeg, take twelve bitter almonds, boil them in two spoonfuls of water, pour the water to the cream and stir it in with a lttle falt, sweeten it to your palate, blanch the almonds, and beat them in a mortar, with two spoonfuls of rose or orange-flower water till they are a fine paste; then mix them by degrees with the cream, till they are well mixed in the cream, then take the yolks of eight eggs, the whites of four, beat them well and mix them with yourcream, then mix all well together. A wooden dish is best to boil it in; but if you boil it in a cloth, be fure to dip it in the hot water and flour it well, tie it loofe and boil it an hour. Be fure the water boils when you put it in, and keeps boiling all the time. When it is enough, turn it into your dish, melt butter, and put in two or three spoonfuls of white-wine or fack, give it a boil, and pour it over your pudding; then strew a good deal of fine sugar all over the pudding and diffi, and fend it to table hot. New milk will do, when you cannot get cream. You may for change put in a few currants.

To make an ordinary Bread-Pudding.

TAKE two halfpenny rolls, flice them thin, crust and all, pour over them a pint of new milk boiling hot cover it close, let it stand some hours to soak; then, beat it well with a little melted butter, and beat up the yolks and whites of two eggs, beat all together well, with a little salt. Boil it half an hour; when it is done, turn it into your dish, pour melted butter and sugar over it. Sove love a little vinegar in the butter. If your rolls are stale and grated, they will do better, add a little ginger. You may make it with a few currants.

To make a baked Bread-Pudding.

TAKE the crumb of a penny-loaf, as much flour, the yolks of four eggs, and two whites, a teafpoonful of ginger, half a pound of raifins floned, half a pound of currants clean washed and picked, a little falt. Mix first the bread and flour, ginger, falt, and sugar to your palate, then the eggs, and as much milk as will make it like a good batter, then the fruit, butter the dish, pour it in, and bake it.

To make a boiled Loaf:

TAKE a penny-loaf; pour over it half a pint of milk boiling hot, cover it close, let it stand till it has soaked up the milk; then tie it up in a cloth, and boil it half an hour. When it is done lay it in your dish, pour melted butter over it, and throw sugar all over; a spoonful of wine or rose-water does as well in the butter, or juice of Seville orange. A French manchet does best; but there are little loaves made on purpose for the use. A French roll or oat-cake does very well boiled thus.

To make a Chefnut Pudding.

PUT a dozen and a half of chefnuts into a skillet or sauce pan of water, boil them a quarter of an hour, then blanch and peel them, and beat them in a marble mortar, with a little orange flower or rose-water and sack, till they are a fine thin paste, then beat up twelve eggs with half the whites, and mix them well, grate half a nutmeg, a little falt, mix them with three pints of cream and half a pound of melted butter; fweeten to your palate, and mix all together; put it over the fire, and keep flirring it till it is thick. Lay a puff-passe all over the dish, pour in the mixture, and bake it. When you cannot get cream, take three pints of milk, beat up the yolks of sour eggs, and stir into the milk, set it over the fire, stirring it all the time till it is scalding hot, then mix it in the room of the cream.

To make a fine plain baked Pudding.

YOU must take a quart of milk, and put three bay---leaves into it. When it has boiled a little, with fine
flour, make it into a hasty pudding, with a little salt,
pretty thick, take it off the fire, and stir in half a
pound of butter, a quarter of a pound of sugar, beat
up twelve eggs, and half the whites, stir all well together, lay a puff paste all over the dist, and pour in
your stuff. Half an hour will bake it.

To make a pretty little Cheefe-Curd Pudding.

YOU must take a gallon of milk, and turn it with runnet, then drain all the curd from the whey, put the curd into a mortar, and beat it with half a pound of fresh butter till the butter and curd is well mixed; then beat fix eggs, half the whites, and strain them to the curd, two Naples biscuits, or half a penny roll grated; mix all these together, and sweeten to your palate, butter your patty pans, and fill them with the ingredients. Bake ihem, but do not let your oven be too hot; when they are done, turn them out into a dish, cut citron and candied orange-peel into little narrrow bits, about an inch long, and planched almond, cut in long flips, flick them here and there on the tops of the puddings, just as you fancy; pour melted butter with a little fack in it into the dish, and throw fine fugar all over the puddings and dish. They make a pretty fide-diffi.

To make an Apricot-Pudding.

coddle fix large apricots very tender, break them very small, sweeten them to your taste. When

they are cold, add fix eggs, only two whites well beat; mix them all well together with a pint of good cream, lay a puff-paste all over your dish, and pour in your ingedients. Bake it half an hour, do not let the oven be too hot; when it is enough, throw a little fine sugar all over it, and send it to table hot.

To make an Ipswich Almond Pudding.

of white bread fliced, in a pint and a half of cream, or grate the bread, then beat half a pint of blanched almonds very fine till they are like apasse, with a little orange-flower water, beat up the volks of eight eggs and the whites of sour, mix all well together, put in a quarter of a pound of white sugar, and stir in a little melted butter, about a quarter of a pound; put it over the fire, and keep stirring it till it is thick, lay a sheet of pusses and the bottom of your dish, and pour in the ingredients. Half an hour will hake it.

Transparent Pudding.

TAKE eight eggs, and beat them well; put them in a pan with half a pound of fresh butter, half a pound of sine powdered sugar, and half a nutmeg grated, set it on the sire, and keep stirring it till it is of the thickness of buttered eggs, then put it away to cool, put a thin puff-paste round the edge of your dish, pour in the ingredients, bake it half an hour in a moderate oven, and send it up hot.

Puddings for little Dishes.

YOU must take a pint of cream and boil it, and slit a half-penny loaf, and pour the cream hot over it, and cover it close till it is cold, then beat it fine, and grate in half a large nutmeg, a quarter of a pound of sugar, the yolks of sour eggs, but two whites, well beat, beat it all well together, with the half of this fill sour little wooden dishes; colour one yellow with saffron, one red with cochincal, green with the juice of spinach, and blue with the syrup of violets; the rest mix with an ounce of sweet almonds, blanched and beat sine, and sill a dish. Your dishes must be small, and tie your covers over very close with pack-

thread. When your pot boils, put them in. An hour will boil them; when enough, turn them out in a dith, the white one in the middle, and the four coloured ones round. When they are enough, melt fome fresh butter with a glass of fack, and pour over, and throw fugar over the dish. The white pudding dith must be of a larger size than the rest; and be sure to butter your dishes well before you put them in, and do not fill them too full.

To make a Sweet-meat Pudding.

PUT a thin puff-paste all over your dish; then have candied orange, lemon-peel, and citron, of each an ounce, flice them thin, and lay them all over the bottom of your dish; then beat eight volks of eggs, and two whites, near half a pound of fugar, and half a pound of melted butter. Beat all well together; when the oven is ready, pour it on your sweet-meats. -An hour or less will bake it. The oven must not be: too hot.

To make a fine plain Pudding.

GET a quart of milk, put into it fix laurel leaves, > boil it, then take out your leaves, and stir in as much flour as will make it a hafty-pudding pretty thick, . take it off, and stir in half a pound of butter, then a . quarter of a pound of fugar, a small nutineg grated, and twelve yolks and fix whites of eggs well beaten. . Mix all well together, butter a dish, and put in your stuff. A little more than half an hour will bake it.

To make a Ratifia Pudding.

GET a quart of cream, boil it with four or five laurel leaves; then take them out, and break in half a pound of Naples biscuits, half a pound of butter, fome fack, nutineg, and a little falt; take it off the fire, cover it up, when it is almost cold put in two ounces of blanched almonds beat fine, and the volks of five eggs. Mix all well together, and bake it in a moderate oven half an hour. Scrape fugur on it, as it goes into the oven.

To make a Bread and Butter Pudding.

GET a penny loaf, and cut it into thin flices of bread and butter, as you do for tea Butter youndish as you cut them, lay flices all over the dish, then strew a few currants clean washed and picked, then a row of bread and butter, then a few currants, and so on till all your bread and butter is in, then take a pint of nilk, beat up four cggs, a little falt, half a nutmeg grated; mix all together with sugar to your taste: pour this overthe bread, and bake it in helf an hour. A puff-paste under does best. You may put in two spoonfuls of rose-water.

To make a boiled Rice-Pudding.

HAVING got a quarter of a pound of the flour of rice, put it over the fire with a pint of milk, and keep it stirring constantly, that it may not clod nor burn. When it is of a good thickness, take it off, and pour it into an earthen pan; stir in half a pound of butter very smooth, and half a pint of cream or new milk, sweeten to your palate, grate in half a nutmeg, and the outward rind of a lemon. Beat up the yolks of six eggs and two whites, beat all well together: boil it in either small china basons or wooden bowls. When boiled, turn them into a dish, pour melted butter over them, with a little sack, and throw sugar all over.

To make a cheap Rice Pudding.

GET a quarter of a pound of rice, and half a pound of raisins stoned, and tie them in a cloth. Give the rice a great deal of room to swell. Boil it two hours; when it is enough turn it into your dish, and pour melted butter and sugar over it, with a little nutning.

To make a cheap plain Rice-Pudding.

GET a quarter of a pound of rice, tie it in a cloth, but give room for fwelling. Boil it an hour, then take it up, untie it, and with a spoon stir in a quarter of a pound of butter, grate some nutmeg, and sweeten to your taste, then tie it up close, and

boil it another hour: then take it up, turn it intoyour dish, and pour melted butter over it.

To make a cheap baked Rice-Pudding.

YOU must take a quarter of a pound of rice, boil it in a quart of new milk, stir it that it does not burn; when it begins to be thick, take it off, let it stand till it is a little cool, then stir in well a quarter of a pound of butter, and sugar to your palate; grate a small nutmeg, butter your gish, pour it in, and bake it.

To make a Spinach-Pudding.

TAKE a quarter of a peck of spinach, picked and washed clean, put it into a fance-pan, with a little falt, cover it close, and when it is boiled just tender, throw it into a fieve to drain; then chop it with a knife, beat up fix eggs, mix well with it half a pint of cream, and a stale roll grated fine, a little nutmeg, and a quarter of a pound of melted butter; stirall well together, put it into the sauce-pan you boiled the spinach, and keep stirring it all the time till it begins to thicken; then wer and flour your cloth very well, tie it up, and boil it an hour. When it is enough, turn it into your dish, pour melted butter over it, and the juice of a Seville orange, if you like it; as to fugar, you may add, or let it alone, just to your taste. You may bake it; but then you should put in a quarter of a pound of fugar. You may add biscuit in the room of bread, if you like it better.

To make a Quaking-Pudding.

TAKE a pint of good cream, fix eggs, and half the whites, beat them well, and mix with the cream; grate a little nutmeg in, add a little filt, and a little rose-water, if it be agreeable; grate in the crumb of a halfpenny roll, or a spoonful of flour, first mixed with a little of the cream, or a spoonful of the flour of rice, which you please. Butter a cloth well, and flour it; then put in your mixture, tie it not too close, and boil it half an hour sast. Be sure the water boils before you put it in.

To make a Cream-Pudding.

TAKE a quart of cream, boil it with a blade of mace, and half a nutineg grated, let it cool, beat up eight eggs, and three whites, strain them well, mix a spoouful of flour with them, a quarter of a pound of almonds blanched, and beat very fine, with a spoonful of orange-flower water, or rose-water, mix with the eggs, then by degrees mix in the cream, beat all well together, take a thick cloth, wet it and flour it well, pour in your stuff, tie it close, and boil it half an hour. Let the water boil all the time fast; when it is done, turn it into your dish, pour melted butter over, with a little sack, and throw some sine sugar all over it.

To make a Prune-Pudding.

TAKE a quart of milk, beat fix eggs, half the whites, with half a pint of the milk, and four spoonfuls of flour, a little falt, and two spoonfuls of beaten ginger; then by degrees mix in all the milk, and a pound of prunes, tie it in a cloth, boil it an hour, melt butter, and pour over it. Damsons eat well done this way in the room of prunes.

To make a Spoonful-Pudding.

TAKE a fpoonful of flour, a fpoonful of cream or milk, an egg, a little nutmeg, ginger, and falt; mix all together, and boil it in a little wooden dish half an hour. You may add a few currants.

To make an Apple-Pudding.

MAKE a good puff-paste, roll it out half an inch thick, pare your apples and core them, enough to fill the crust, and close it up, tie it in a cloth and boil it. If a small pudding, two hours; if a large one, three or four hours. When it is enough, turn it into your dish, cut a piece of the crust out of the top, butter and sugar it to your palate; lay on the crust again, and send it to table ho. A pear-pudding make the same way. And thus you may make a damson pudding, or any fort of plums, apricots, cherries, or mulberries, and are very sine.

To make Yeast Dumplings.

FIRST make a light dough as for bread, with flour, water, falt and yeaft, cover with a cloth, and fet it before the fire for half an hour; then have a fauce-pan of water on the fire, and when it boils take the dough, and make it into little round balls, as big as a large hen's egg; then flat them with your hand, and put them into the boiling water; a few minutes boils them Take great care they do not fall to the bottom of the pot or fauce-pan, for then they will be heavy; and be fure to keep the water boiling all the time. When they are enough, take them up (which they will be in ten minutes or less,) lay them in your diffi, and have melted butter in a cup. good a way as any to fave trouble. is to fend to the baker's for half a quartern of dough (which will make a great many) and then you have only the trouble of boiling it.

Tomake Norfolk Dumplings.

MIX a good thick batter, as for pancakes; take half a pint of milk, two eggs, a little falt, and make it into a batter with flour. Have ready a clean faucepan of water boiling, into which drop this batter. Be fure the water boils faft, and two or three minutes will boil them; then throw them into a fieve to drain the water away; then turn them into your deft, and flir a jump of fresh butter into them; eat them hot, and they are very good.

To make Hard Dumflings.

MIX flour and water, with a little falt, like a paste, roll them in balls, as big as a turkey's egg, roll them in a little flour, have the water boiling, throw them in the water, and balf an hour will boil them. They are best boiled with a good piece of beef. You may add for change, a sew currants. Have melted butter in a cup.

Another way to make Hard Dumplings.

RUB into your flour first a good piece of butter, then make it like a coust for a pie; make them up, and boil them as above.

To make Apple-Dumplings.

MAKE a good puff-paste, pare some large apples, cut them in quarters, and take out the cores very nicely; take a piece of crust, and roll it round, enough for one apple; if they are big, they will not look pretty, fo roll the crust round each apple, and make them round like a ball, with a little flour in your hand. Have a pot of water boiling, take a clean cloth, dip it in the water, and shake four over it; tie each dumpling by itself, and put then in the water boiling, which keep boiling all the time; and if your craft is light and good, and the apples not too large, half an hour will boil them; but if the apples be large, they will take an hour's boiling. When they are enough, take them up, and lay them in a dish: throw fine fugar all over them, and fend them to table. Have good fresh butter melted in a cup, and fine beaten fugar in a faucer.

Another way to make Apple Dumplings.

MAKE a good puff-paste crust, roll it out a little thicker than a crown piece, pare some large apples, and core them with an apple-scoop; sill the hole with beaten cinnamon, coarse or fine sugar, and semonpeel shred sine, and roll every apple in a piece of this paste, tie them close in a cloth separate, boil them an hour, cut a little piece of the top off, pour in some melted butter, and lay on your piece of crust again. Lay them in a dish, and throw sine sugar all over.

Citron Puddings.

TAKE half a pint of cream, mix it in a spoonful of fine flour, two ounces of sngar, a little grated numeg, and the yolks of three eggs, beat well, put it in tea cups, and stick two ounces of citron cut very thin in it; bake them in a quick oven, and turn them out on a dish.

To make a Cheefe-Curd Florendine.

TAKE two pounds of cheefe-cord, break it all to pieces with your hand, a pound of blanched almonds

finely pounded, with a little rose-water, half a pound of currants clean washed and picked, a little sugar to your palate, some stewed spinach cut small; mix all well together, lay a pussepasse in a dish, put in your ingredients, cover it with a thin crust rolled and laid across, and bake it in a moderate oven half an hour. As to the top crust, lay it in what shape you please, either rolled or marked with an iron on purpose.

A Florendine of Oranges or Apples.

GET half a dozen of Seville oranges, fave the juice, take out the pulp, lay them in water twenty-four hours, shift them three or four times, then boil them in three or four waters, then drain them from the water, put them in a pound of sugar, and their juice, boil them to a syrup, take great care they do not stick to the pan you do them in, and set them by for use. When you use them, lay a pussipassive all over the dish, boil ten pippins, pared, quartered, and cored, in a little water and sugar, and slice two of the oranges, and mix with the pippins in the dish. Bake it in a slow oven, with crust as above: or just bake the crust, and lay in the ingredients.

To make an Artichoke-Pic.

BOIL twelve artichokes, take off all the leaves and chokes, take the bottoms clear from the stalk, make a good puff-paste crust, and lay a quarter of a pound of good fresh butter all over the bottom of your pie; then lay a row of artichokes, strew a little repper, falt, and beaten mace over them, then another row; and strew, the rest of your spice over them, put in a quarter of a pound more of butter in little bits, take half an ounce of truffles and morels, boil them in a quarter of a pint of water, pour the water into the pie, cut the truffles and morels very fmail, throw all over the pie; then have ready twelve eggs boiled hard, take only the hard yolks, lay them all over the pie, pour in a gill of white-wine, cover your pie, and bake it. When the crust is done, the pie is enough. Four large blades of mace, and twelve pepper-corns well beat will do, with a tea-spoonful of falt.

To make a sweet Egg-Pie.

MAKE a good crust, cover your dish with it, then have ready twelve eggs boiled hard, cut them in slices, and lay them in your pie, throw half a pound of currants, clean washed and picked, all over the eggs, then beat up four eggs well, mixed with half a pint of white-wine, grate in a small nutmeg, and make it pretty sweet with sugar. You are to mind to lay a quarter of a pound of butter between the eggs, then pour in your wine and eggs, and cover your pie. Bake it half an hour, or till the crust is done.

To make a Potatoe-Pie.

BOIL three pounds of potatoes, peel them, make a good crust, and lay in your dish; lay at the bottom half a pound of butter, then lay in your potatoes, throw over them three tea-spoonfuls of falt, and a small nutmeg grated all over, six eggs boiled hard and chopped sine, throw all over, a tea spoonful of pepper strewed all over, then half a pint of white-wine. Cover your pie, and bake it half an hour, or till the crust is enough.

To make an Onion-Pie.

WASH and pare fome potatoes, and cut them in flices, peel fome onions, cut them in flices, pare fome apples and flice them, make a good crust, cover your dish, lay a quarter of a pound of butter all over, take a quarter of an ounce of mace beat fine, a nutmeg grated, a tea-spoonful of beaten pepper, three tea-spoonfuls of falt; mix all together, strew some over the butter, lay a layer of potatoes, a layer of onion, a layer of apples, and a layer of eggs, and so on till you have filled your pie, strewing a little of the seasoning between each layer, and a quarter of a pound of butter in bits, and fix spoonfuls of water. Close your pie, and bake it an hour and a half. A pound of potatoes, a pound of onions, a pound of apples, and twelve eggs will do.

To make an Orangeado-Pie.

MAKE a good crust, lay it over your dish, take two oranges, boil them with two lemons till tender, in four or five quarts of water. In the last water, which there must be about a pint of, add a pound of loaf sugar, boil it, take them out and slice them into your pie: then pare twelve pippins, core them, and give them one boil in the syrup: lay them all over the orange and lemon, pour in the syrup, and pour on them some orangeado syrup. Cover your pie, and bake it in a slow oven half an hour.

To make a Skirret-Pie.

TAKE your skirrets and boil them tender, peel them, slice them, sill your pie, and take half a pint of cream, the yolk of an egg, beat fine with a little nutneg, a little beaten mace, and a little salt; beat all together well, with a quarter of a pound of fresh butter melted, then pour in as much as your distributed, put on the top crust and bake it half an hour. You may put in some hard yolks of eggs; if you cannot get cream, put in milk, but cream is best. About two pounds of the root will do.

To make an Apple Pic.

MAKE a good puff paste crust, lay some round the sides of the dish, pare and quarter your apples, and take out the cores, lay a row of apples thick, throw in half the sugar you design for your pie, mince a little lemon peel sine, throw over, and squeeze a little lemon over them, then a sew cloves, here and there one, then the rest of your apples, and the rest of your sugar. You must sweeten to your palate, and squeeze in a little more lemon. Boil the peeling of the apples, and the cores, in some fair water, with a blade of mace, till it is very good, strain it, and boil the syrup with a little sugar, tall there is but very little and good, pour it into your pie, put on your upper crust and bake it. You may put in a little quince or marmalade, if you please.

Thus make a pear-pie, but do not put in any quince. You may butter them when they come out

265.

of the oven: or beat up the yolks of two eggs, and half a pint of cream, with a little nutmeg, sweetened with sugar; put it over a flow fire, and keep stirring it till it just boils up, take off the lid, and pour in the cream. Cut the crust in little three-corner pieces, stick about the pie, and send it to table cold.

Green Codling Pie.

TAKE fome green codlings, and put them in a clean pan with spring water. Lay vine or cabbageleaves over them, and wrap a cloth over and round the pan, to keep in the steam. As soon as you think they are fost, take the skins off, put them in the same water, with the leaves over them, hang them a good distance from the fire to green, and as foon as you fee them of a fine green, take them out of the water, and put them in a deep dish, and sweeten them with sugar, and strew a little lemon-peel shred fine over; put a lid of puff-paste over them, and bake it. When it is baked, cut the lid off, and cut it into three-corner pieces, and put them round your pie, with one corner uppermost; let it stand till it is cold, and then make the following cream: boil a pint of cream or milk, beat up the yolks of four eggs, fweeten it with fine fugar, mix all well together, and put it over the fire till it is thick and funooth; but be fure you don't let it boil, for that will curdle it, and put it over your codlings; or you may put clouted cream if you like it best, and send it to table cold.

To make a Cherry Pie.

MAKE a good crust, lay a little round the sides of your dish, throw sugar at the bottom; and lay in your fruit and sugar at top. A few red currants does well with them; put on your lid, and bake in a slack oven.

Make a plum-pie the fame way, and a goofeberrypie. If you would have it red, let it stand a good while in the oven, after the bread is drawn, A custard is very good with the goofeberry-pic. To make a Salt Fish Pie.

GET a fide of falt fish, lay it in water all night, mext morning put it over the fire, in a pan of water till it is tender, drain it and lay it on the dresser, take off all the skin, and pick the meat clean from the bones, mince it small, then take the crumb of two French rolls, cut in slices, and boil it up with a quart of new milk, break your bread very fine with a spoon, put to it your minced falt-fish, a pound of melted butter, two spoonfuls of minced parsley, half a nutmeg grated, a little beaten pepper, and three tea spoonfuls of mustard; mix all well together, make a good crust, and lay all over your dish, and cover it up. Bake it an hour.

To make a Carp-Pie.

TAKE a large carp, scale, wash, and gut it clean; take an eel, boil it just a little tender, pick off all the meat, and mince it fine, with an equal quantity of crumbs of bread, a few sweet herbs, a lemonpeel cut fine, a little pepper, falt, and grated nutmeg, an anchovy, half a pint of oysters parboiled and chopped fine, the yolks of three hard eggs cut small, roll it up with a quarter of a pound of butter, and fill the belly of the carp. Make a good cruft, cover the dish, and lay in your carp; fave the liquor you boil your eel in, put in the eel bones, boil them with a little mace, whole pepper, an onion, some sweet herbs, and an anchovy. Boil it till there is about half a pint, strain it, add to it a quarter of a pint of white-wine, and a lump of butter as big as a hen's egg mixed in a very little flour; boil up, and pour it into your pie. Put on the lid, and bake it an hour in a quick oven. If there be any force meat left after filling the belly, make balls of it, and put into the pie. If you have not liquor enough, boil a few small cels, to make enough to fill your dish.

To make a Soal-Pic.

MAKE a good crust, cover your dist, boil two pounds of eels tender, pick all the stesh clean from the bones; throw the bones into the liquor you boil the eels in, with a little mace and falt, till it is very

good and about a quarter of a pint, then strain it: In the mean time cut the flesh of your eel fine, with a little lemon-peel shred fine, a little salt, pepper and nutmeg, a few crumbs of bread, chopped parfley, and an anchovy; melt a quarter of a pound of butter, and mix with it, then lay it in the dish, cut the flesh off a pair of large foals, or three pair of very small ones, clean from the bones and fins, lay it on the force-meat, and pour in the broth of the eels you boiled; put the lid of the pie on, and bake it. You should boil the bones of the foals with the eel bones, to make it good. If you boil the foal bones with one or two little eels, without the force-meat, your pie will be very good. And thus you may do a turbot.

To make an Eel Pie.

MAKE a good crust, clean, gut and wash your eels very well, then cut them in pieces half as long as your finger; season them with pepper, salt, and a little beaten mace to your palate, either high or low. Fill your dish with eels, and put as much water as the dish will hold; put on your cover, and bake them

To make a Flounder Pic.

GUT fome flounders, wash them clean, dry them s in a cloth, just boil them, cut off the meat clean from the bones, lay a good crust over the dish, and lay a little fresh butter at the bottom, and on that the fish, feason with pepper and falt to your mind. Boil the bones in the water your fish was boiled in with a little bit of horse-raddish, a little parsley, a very little bit of lemon peel, and a crust of bread. Boil it till there is just enough of liquor for the pie, then strain it, and put it into your pie; put on the top crust, and

To make a Herring Pie.

SCALE, gut, and wall them very clean, cut off the heads, fins, and tails. Make a good cruft, cover your dish, then feafon your herrings with beaten mace, pepper, and falt; put a little butter in the bottom of N2

your dish, then a row of herrings, pare some apples and cut them in thin slices all over, then peel some onions, and cut them in slices all over thick, lay a little butter on the top, put in a little water, lay on the lid, and bake it well.

To make a Salmon Pie.

MAKE a good crust, cleanse a piece of salmon well, season with salt, mace, and nutmeg, lay a piece of butter at the bottom of the dish, and lay your salmon in. Melt butter according to your pie; take a lobster, boil it, pick out all the slesh, chop it small, bruise the body, mix it well with the butter, which must be very good; pour it over your salmon, put on the lid, and bake it well.

To make a Lobster Pie

TAKE two or three lobsters, and boil them: take the meat out of the tails whole, cut them in four pieces, long-ways: take out the spawn, and the meat of the claws, beat it well in a mortar; feason it with pepper, salt, two spoonfuls of vinegar, and a little auchovy liquor; melt half a pound of fresh butter, stir all together with the crumbs of a haispenny roll rubbed through a fine cullender, and the yolks of two eggs; put a fine puff-paste over your dish, lay in your tails, and the rest of the meat over them; put on your cover, and bake it in a slow oven.

To make a Muscle Pie.

MAKE a good crust, lay it all over the dish, wash your muscles clean in several waters, then put them in a deep stew-pan, cover them, and let them stew till they are open, pick them out, and see that there be no crabs under the tongue: put them in a sauce-pan, with two or three blades of mace, strain liquor just enough to cover them, a good piece of butter, and a sew crumbs of bread; stew them a few minutes, fill your pie, put on the lid, and bake it half an hour. So you may make an oyster pie. Always let your fish be cold before you put on the lid, or it will it oil the crust.

To make Lent Mince Pies.

SIX eggs boiled hard, and chopped fine, twelve pippins, pared and chopped finall, a pound of raifins of the fun, stoned and chopped fine, a pound of currants washed, picked, and rubbed clean, a large spoonful of sugar beat fine, an ounce of citron, an ounce of candied orange, both cut sine, a quarter of an ounce of mace and cloves beat fine, a little nutmeg beat sine: mix all together with a gill of brandy, and a gill of sack. Make your crust good, and bake it in a slack oven. When you make your pie, squeeze in the juice of a Seville orange.

To collar Salmon.

TAKE a fide of falmon, cut off a handful of the tail, wash your large piece very well, dry it with a clean cloth, wash it over with the yolks of eggs, and then make force-meat with what you cut off the tail; but take off the skin; and put to it a handful of parboiled oysters, a tail or two of lobsters, the volks of three or four eggs, boiled hard, fix anchovies, a handful of fweet herbs chopped fmall, a little falt, cloves, mace, nutmeg, pepper beat fine, and grated bread. Work all these together into a body, with the volks of eggs, lay it all over the fleshy part, and a little more pepper and falt over the falmon; fo roll it up into a collar, and bind it with broad tape, then boil it in water, falt, and vinegar, but let the liquor boil first: then put in your collars, a bunch of sweet herbs, fliced ginger and nutmeg; let it boil, but not too fait. It will take near two hours boiling. When it is chough, take it up into your fouling-pan, and when the pickle is cold, put it to your falmon, and let it stand in it till used, or otherways you may pot it. Fill it up with clarified butter, as you pot fowls: that' way will keep longest.

To collar Ecls.

TAKE your eel and foonr it well with fals, wipe it clean; then out it down the back, take out the tope, out the head and tail off; put the york or an egg.

over it, and then take four cloves, two blades of mace, half a nutmeg beat fine, a little pepper and falt, fome chopped parfley, and fweet herbs chopped very fine; mix them all together, and fprinkle over it, roll the eel up very tight, and tie it in a cloth; put on water enough to boil it, and put in an onion, fome cloves and mace, four bay leaves: boil it up with the bones, head, and tail for half an hour, with a little vinegar and falt; then take out the bones, &c. and put in your eels, boil them if large two hours, leffer in proportion; when done, put them away to cool; then take them out of the liquor and cloth, and cut them in flices, or fend them whole, with raw parfley under and over.

N. B. You must take them out of the cloth, and put them in the liquor, and tie them close down to-

keep.

To pickle or bake Herrings.

SCALE and wash them clean, cut off the heads, take out the roes, or wash them clean, and put them in again as you like. Season them with a little mace and cloves beat, a very little beaten pepper and salt, lay them in a deep pan, lay two or three bay-leaves between each lay, put in half vinegar and half water, or rape vinegar. Cover it close with brown paper, and send it to the oven to bake, let it stand till cold. Thus do sprats. Some use only all-spice, but that is not so good.

To pickle or bake Mackerel, to keep all the Year.

GUT them, cut off their heads, cut them open, dry them well with a clean cloth, take a pan which they will lie cleverly in, lay a few bay leaves at the bottom, rub the bone with a little bay-falt beat fine, take a little beaten mace, a few cloves beat fine, black and white pepper beat fine; mix a little falt, rub them infide and out with the fpice, lay them in a pan, and between every layer of the mackerel, put a few bay-leaves, then cover them with vinegar, tie them clofe down with brown paper, put them into a flow oven: they will take a good while doing; when they are

enough, uncover them, let them stand till cold; then pour away all that vinegar, and put as much good vinegar as will cover them, and an onion fluck with cloves. Send them to the oven again, let them stand two hours in a very flow oven, and they will keep all the year, but you must not put in your hands to take out the mackerel, if you can avoid it, but take a flice to take them out with. The great bones of the mackerel taken out and broiled, is a very pretty little plate to fill up the corner of a table.

To souse Mackerel.

YOU must wash them clean, gut them, and boil them in falt and water till they are enough; take them out, lay them in a clean pan, cover them with the liquor, add a little vinegar; and when you fend them to table, lay fennel over them.

To pot a Lobker.

TAKE a live lobster, boil it in falt and water, and peg it that no water gets in : when it is cold pick out all the flesh and body, take out the gut, beat it fine in a mortar, and feafon it with beaten mace, grated nutmeg, pepper and falt. Mix all together, melt a little piece of butter as big as a large walnut, and mix it with the lobster as you are beatingit: when it is beat to a pasté, put it into your potting-pot, and put it down as close and hard as you can; then fet some fresh butter in a deep broad pan before the fire, and when it is all melted, take off the foun at the top. if any, and pour the clear butter over the meat as thick as a crown-piece. The whey and churn-milk will fettle at the bottom of the pan; but take care none of that goes in, and always let your butter be very good, or you will spoil alk: or only put the meat whole, with the body mixed among it, laying them as close together as you can, and pour the butter over them. You must be sure to let the lobster be well boiled. A middling one will take half an hour boiling.

To pot Eels.

TAKE a large eel, skin it, cleanse it, and wash it very clean, dry it in a cloth, and cut it into pieces as long as your finger. Seafon them with a little beaten mace and nutmeg, pepper, falt, and a little fal-pru-nella beat fine; lay them in a pan, then pour as much good butter over them as will cover them, and clarified as above. They must be baked half an hour in a quick oven; if a flow oven longer, till they are enough, but that you must judge by the largeness of the eels. With a fork take them out, and lay them on a coarfe cloth to drain. When they are quite cold, feafon them again with the fame feafoning, lay them in the pot close; then take off the butter they were baked in, clear from the gravy of the fish, and fet it in a dish before the fire. When it is melted, pour the clear butter over the eels, and let them be covered with the butter.

In the fame manner you may pot what you pleafe. You may bone your eels, if you chuse it: but then

do not put in any fal-prunella.

To pot Lampreys.

SKIN them, cleanse them wirh salt, then wipe them dry; beat some black pepper, mace, and cloves, mix them with salt, and season them. Lay them in a pan, and cover them with clarified butter. Bake them an hour; order them as the eels, only let them be seasoned, and one will be enough for a pot. You must season them well; let your butter be good, and they will keep a long time.

To pot Charrs.

AFTER having cleanfed them, cut off the fins, tails, and heads, then lay them in rows in a long baking-pan, cover them with butter, and order them as above.

To pot a Pike.

YOU must scale it, cut off the head, split it, and take out the chine-bone, then strew allover the infide some bay-falt and pepper, roll it up round, and lay it

in a pot. Cover it and bake it an hour. Then take it out, and lay it on a coarse cloth to drain; when it is cold, put it into your pot, and cover it with clarified butter.

To pot Salmon.

TAKE a piece of fresh falmon, scale it, and wipe it clean, (let your piece or pieces be as big as will lie cleverly on your pot,) feafon it with Jamaica pepper, black-pepper, mace, and cloves beat fine, mixed with falt, a little fal-prunella beat fine, and rub the bone with. Season with a little of the spice, pour clarified butter over it, and bake it well. Then take it out carefully, and lay it to drain; when cold, feafor it well, lay it in your pot close, and cover it with clarified butter, as above.

Thus you may do carp, tench, trout, and feveral.

forts of fish ..

Another Way to pot Salmon.

SCALE and clean your falmon, cut it down the back, dry it well, and cut it as near the shape of your pot as you can. Take two nutmegs, an ounce of mace and cloves beaten, half an ounce of white-gepper, and an ounce of falt, then take out all the bones, cut off the jowl below the fins, and cut off the tail. Seafon the scaly side first, lay that at the bottom of the pot; then rub the seasoning on the other side, cover it with a dish, and let it stand all night. It must be put double, and the scaly side, top and bottom; put. butter at bottom and top, and cover the pot with some stiff coarse paste. Three hours will bake it, if a large fish; if a finall one, two hours; and when it comes out of the oven, let it stand half an hour, then uncover it, and raise it up at one end, that the gravy may run out, then put a trencher and a weight on it to prefs out the gravy. When the butter is cold, take it out clear from the gravy, add fome more to it; and put it in a pan before the fire: when it is melted, pour it over the falmon, and when it is cold, paper it up. As to the feafoning of these things, it must be according to your palate more or less. N 5

N. B. Always take great care that no gravy or whey of the butter is left in the potting; if there is, it will not keep,

CHAP. X.

DIRECTIONS for the SICK.

I do not pretend to meddle here in the physical way; but a few Directions for the Cook, or Nurse, I presume, will not be improper, to make such a diet, &c. as the Doctor shall order.

To make Mutton Broth.

put to it one quart of water, let it boil and skim it well; then put in a good piece of upper crust of bread, and one large blade of mace. Cover it close, and let it boil slowly an hour; do not stir it, but pour the broth clear off. Season it with a little salt, and the mutton will be fit to eat. If you boil turnips, do not boil them in the broth, but by themselves in another sauce-pan.

To boil a Scrag of Veal.

SET on the ferag in a clean fauce-pan; to each pound of yeal put a quart of water, skim it very clean, then put in a good piece of upper crust, a blade of mace to each pound, and a little parsley tied with a thread. Cover it close, then let it boil very softly two hours, and both broth and meat will be sit to eat.

To make Beef or Mutton Broth for very weak People, who take but little Nourishment.

TAKE a pound of beef, or mutton, or both together: to a pound put two quarts of water, first skim the meat and take off the sat: then cut it into little pieces, and boil it till it comes to a quarter of a pint. Season it with a very little corn of salt, skim off all

the fat, and give a spoonful of this broth at a time. To very weak people, half a spoonful is enough; to some a tea-spoonful at a time; and to others a tea-cup full. There is greater nourishment from this than any thing else.

To make Beef-Drink which is ordered for weak people.

TAKE a pound of lean beef; then take off all the fat and tkin, cut it into pieces, put it into a gallon of water, with the under-crust of a penny-loaf, and a very little salt. Let it boil till it comes to two quarts; then strain it off, and it is a very hearty drink.

To make Beef Tea.

TAKE a pound of lean beef and cut it very fine, pour a pint of boiling water over it, and put it on the fire to raise the scum; skim it clean, strain it off, and let it settle, pour it clear from the settling, and then it is fit for use.

To make Pork Broth.

TAKE two pounds of young pork; then take offthe skin and sat, boil it in a gallon of water, with a turnip, and a very little corn of salt. Let it boil till it comes to two quarts, strain it off, and let it stand till cold. Take off the sat, then leave the settling at the bottom of the pan, and drink half a pint in the morning sasting, an hour before breakfast, and at noon, if the stomach will bear it.

To boil a Chicken.

LET your fauce-pan be very clean and nice; when the water boils, put in your chicken, which must be very nicely picked and clean, and laid in cold water a quarter of an hour before it is boiled; then take it out of the water boiling, and lay it in a pewterdish. Save all the liquor that runs from it in the dish, cut up your chicken all in joints in the dish; then bruise the liver very fine, add a little boiled parsley chopped fine, a very little salt, and a little grated nutmeg: mix all well together with two spoonfuls of the liquor of the fowl, and pour it into the dish; with the rest of the liquor in the dish. If there is not liquor enough, take two or three spoonfuls of the

liquor it was boiled in, clap another dish over it; then fet it over a chasing-dish of hot coals sive or six minutes, and carry it to table hot with the cover on. This is better than butter, and lighter for the stomach, though some chuse it only with the liquor, and no parsley, nor liver, and that is according to different palates. If it is for a weak person, take off the skin of the chicken before you set it on the chasing dish. If you roast it, make nothing but breadsauce, and that is lighter than any sauce you can make for a weak stomach.

Thus you may dress a rabbit, only bruise but a lit-

tle piece of the liver.

To boil Pigeons.

LET your pigeons be cleaned, washed, drawn, and skinned. Boil them in milk and water ten minutes, and pour over them sauce made thus: take the livers parboiled, and bruise them sine, with as much parsley boiled chopped sine. Melt some butter, mix a little with the liver and passley first; then mix all together, and pour over the pigeons.

To boil a Partridge, or any other Wild Forel.

WHEN your water boils, put in your partridge, let it boil ten minutes; then take it up into a pewter-plate, and cut it in two, laying the infides next the plate, and have ready fome bread fauce made thus: take the crumb of a halfpenny-roll, or thereabouts, and boil it in half a pint of water, with a blade of mace. Let it boil two or three minutes, pour away most of the water; then beat it up with a little picce of nice butter, a little salt, and put it over a chasing-dish of coals four or five minutes, and fend it away hot, covered close.

Thus, you may dress any fort of wild fowl, only boiling it more or less, according to the bigness. Ducks, take off the skins before you pour the breadfauce over them; and if you roast them, lay breadfauce under them. It is lighter than gravy for weak

ftomachs.

To boil a Plaice or Flounder.

LET your water boil, throw fome falt in, then put in your fish, boil it till you think it is enough, and take it out of the water in a slice to drain. Take two spoonfuls of the liquor, with a little salt, a little grated nutmeg, then beat up the yolk of an egg very well with the liquor, and stir in the egg, beat it well together, with a knife carefully slice away all the little bones round the sish, pour the sauce over it, then set it over a chasing-dish of coals for a minute, and send it hot away. Or in the room of this sauce, add melted butter in a cup.

To mince Veal or Chicken for the Sick, or weak People.

MINCE a chicken or some yeal, very sine, take off the skin, just boil as much water as will moisten it, and no more, with a very little salt, grate a very little nutmeg: then throw a little sour over it, and when the water boils put in the meat. Keep shaking it about over the fire a minute; then have ready two or three very thin sippets, toasted nice and brown, laid in the plate, and pour the mince-meat over it.

To pull a Chicken for the Sick.

YOU must take as much cold chicken as you think proper, take off the skin, and pull the meat into little bits as thick as a quill, then take the bones, boil them with a little salt till they are good, strain it, then take a spoonful of the liquor, a spoonful of milk, a little bit of butter as big as a large nutmeg, rolled in flour, a little chopped parsley, as much as will lie on a fix-pence, and a little salt if wanted. This will be enough for half a small chicken. Put all together into the sauce-pan; then keep shaking it till it is thick, and pour it into a hot plate.

Tomake Chicken Broth.

YOU must take an old cock or large fowl, flay it; then pick off all the sat, and break it all to pieces with a rolling-pin, put it into two quarts of water, with a good crust of bread, and a blade of mace. Let it boil softly till it is as good as you would have it. If

you do it as it should be done, it will take five or fix hours doing, pour it off, then put a quart more of boiling water, and cover it close. Let it boil fostly till it is good, and strain it off. Season with a very little falt. When you boil a chicken fave the liquor. and when the meat is eat, take the bones, then break them, and put to the liquor you boiled the chicken in, with a blade of mace, and a crust of bread. Let it boil till it is good, and strain it off.

To make Chicken-Water.

TAKE a cock, or large fowl, flav it, then bruise it with a hammer, and put it into a gallon of water, with a crust of bread. Let it boil half away, and ftrain it off.

To make White Caulle.

YOU must take two quarts of water, mix in four fpoonfuls of oatmeal, a blade or two of mace, a piece of lemon-peel, let it boil, and keep stirring it often. Let it boil about a quarter of an hour, and take care it does not boil over; then strain it through a coarfe fieve. When you use it, sweeten it to your palate, grate in a little nutmeg, and what wine is proper, and if it is not for a fick person, squeeze in the juice of a. lemon.

To make a Brown Candle.

BOIL the gruel as above, with fix spoonfuls of oatmeal, and itrain it, then add a quart of good ale, not bitter, boil it, then sweeten it to your palate, and add half a pint of white-wine. When you do not put in white-wine, let it be half ale.

To make Water-Gruel.

YOU must take a pint of water, and a large spoonful of oatmeal, then itir it together, and let it boil up three or four times, stirring it often. Do not let it boil over, then ftrain it through a fieve, fall it to your palate, put in a good piece of fresh butter, brew it with a spoon till the butter is all melted, then it will be fine and finooth, and very good. Some love a little pepper in it.

To make Pana to.

YOU must take a quart of water in a nice clean sauce pan, a blade of mace, a large piece of crumb of bread; let it boil two minutes; then take out the bread, and bruise it in a bason very fine. Mix as much water as will make it as thick as you would have; the rest pour away, and sweeten to your palate. Put in a piece of butter as big as a walnut; do not put in any wine, it spoils it; you may grate in a little nutmeg. This is hearty and good diet for sick people.

To boil Sago.

PUT a large spoonful of sago into three quarters of a pint of water, stir it, and boil it softly till it is as thick as you would have it; then put in wine and sugar, with a little nutneg to your palate.

To boil Salop.

IT is a hard stone ground to powder, and generally fold for one stilling an ounce; take a large tea-spoonful of the powder and put it into a pint of boiling water, keep stirring it till it is like a fine jelly; then put in wine and sugar to your palate, and lemon, if it will agree.

To make Ifinglass Felly.

TAKE a quart of water, one ounce of ifinglass, half an ounce of cloves; boil them to a pint, then strain it upon a pound of loaf sugar, and when cold sweeten your tea with it. You may make the jelly as above, and leave out the cloves. Sweeten to your palate, and add a little wine. All other jellies you have in another chapter.

To make the Pectoral Drink.

TAKE a gallon of water, and half a pound of pearl barley, boil it with a quarter of a pound of figs split, a pennyworth of liquorice sliced to pieces, a quarter of a pound of raisins of the sun stoned, boil all together till half is wasted, then strain it off. This is ordered in the measles, and several other disorders, for a drink.

To make Buttered-Water, or what the Germans call Egg-Soup, who are very fond of it for Supper. You kave it in the Chapter for Lent.

TAKE a pint of water, beat up the yolk of an egg with the water, put in a piece of butter as big as a small walnut, two or three knobs of sugar, and keep stirring it all the time it is on the fire. When it begins to boil, bruise it between the sauce-pan and a mug till it is smooth, and has a great froth; then it is fit to drink. This is ordered in a cold, or where eggs will agree with the stomach.

To make Seed-Water.

TAKE a spoonful of coriander feed, half a spoonful of caraway feed bruised and boiled in a pint of water; then strain it, and bruise it with the yolk of an egg. Mix it with sack and double refined sugar, according to your palate.

To make Bread-Soup for the Sick.

TAKE a quart of water, fet it on the fire in a clean fauce-pan, and as much dry crust of bread cut to pieces as the top of a penny-loaf, the drier the better, a bit of butter as big as a walnut; let it boil, then beat it with a spoon, and keep boiling it till the bread and water is well mixed, then season it with a very little falt, and it is a pretty thing for a weak stomach.

To make Artificial Affes- Milk.

TAKE two ounces of pearl barley, two large spoonfuls of hartshorn shavings, one ounce of cringo-root, one ounce of China-root, one ounce of preserved ginger, eighteen snails bruised with the shells, to be boiled in three quarts of water till it comes to three pints, then boil a pint of new-milk, mix it with the rest, and put in two ounces of balsam of Tolu. Take half a pint in the morning, and haif a pint at night.

Cows Milk, next to Affes Milk, dove thus.

TAKE a quart of milk, fet it in a pan over night, the next morning take off all the cream, then boil it,

and fet it in the pan again till night; then skim it again, boil it, set it in the pan again, and the next morning skim it, warm it blood warm, and drink it as you do ailes-milk. It is very near as good, and with some consumptive people it is better.

To make a good Drink.

BOIL a quart of milk, and a quart of water, with the top-crust of a penny-loaf, and one blade of mace, a quarter of an hour very foftly, then pour it off, and when you drink it let it be warm.

To make Barley-water.

PUT a quarter of a pound of pearl-barley into two quarts of water, let it boil, skim it very clean, boil half away, and strain it off. Sweeten to your palate, but not too sweet, and put in two spoonfuls of white-wine. Drink it luke warm.

To make Sage-Tea.

TAKE a little fage, a little balm, put it into a pan, flice a lemon, peel and all, a few knobs of fugar, one glass of white-wine, pour on these two or three quarts of boiling water, cover it, and drink when thirsty. When you think it drong enough of the herbs, take them out, otherwise it will make it bitter.

To make it for a Child.

A LITTLE fage, balm, rue, mint, and pennyroyal, pour boiling water on, and fweeten to your palate. Syrup of cloves, &c. and black-cherry water, you have in the chapter of Preferves.

Liquor for a Child that has the Thrush.

TAKE half a pint of fpring water, a knob of double refined fugar, a very little bit of alum, beat it well together with the yolk of an egg, then beat in it a large fpoonful of the juice of fage, tie a rag to the end of the stick, dip it in this liquor, and often clean the mouth. Give the child over-night one drop of laudanum, and the next day proper physic, washing the mouth often with the liquor.

To boil Comfrey Rocts.

TAKE a pound of comfrey roots, scrape them elean, cut them into little pieces, and put them into three pints of water. Let them boil till there is about a pint, then strain it, and when it is cold, put it into a sauce-pan. If there is any settling at the bottom, throw it away; mix it with sugar to your palate, half a pint of mountain-wine, and the juice of a lemon. Let it boil, then pour it into a clean earthen pot, and fet it by for use. Some boil it in milk, and it is very good where it will agree, and is reckoned a very great strengthener.

To make the Knuckle Broth.

TAKE twelve shank ends of legs of mutton, break; them well and soak them in cold spring water for an hour, then take a small brush and scour them clean with warm water and salt, then put them in two quarts of spring water and let them sammer till reduced to one quart. When they have been on one hour, put in one ounce of hartshorn-shavings and the bottom of a halfpenny-roll. Be careful to take the scum off as it rifes: when done strain it off, and if any fat remains, take it off with a knife when cold; drink a quarter of a pint warm when you go to bed and one hour before you rise; it is a certain restorative at the beginning of a decline, or when any weakness is the complaint.

N. B. If it is made right, it is the colour of calf's foot jelly, and is strong enough to bear a spoon upright. From the College of Physicians, London.

A Medicine for a Diforder in the Bowels.

TAKE an ounce of beef-fuet, half a pint of milk, and half a pint of water, mix them together with a table-spoonful of wheat-slour, put it over the fire ten minutes, and keep it stirring all the time, and take a coffee-cup full two or three times a-day.

CHAP. XI. For CAPTAINS of SHIPS.

To make Catchup to keep twenty Years.

AKE a gallon of strong stale beer, one pound of anchovies washed from the pickle, a pound of shalots, peeled, halfan onnce of mace, half an ounce of cloves, a quarter of an ounce of whole pepper, three or four large races of ginger, two quarts of the large mushrooms-Haps rubbed to pieces. Cover all this close, and let it simmer till it is half wasted, then strain it through a flannel bag; let it stand till it is quite cold, then bottle it. You may carry it to the Indies. A spoonful of this to a pound of fresh butter melted, makes a fine fish fauce; or in the room of gravy-fauce. The stronger and staler the beer is, the better the catchup will be.

To make Fish Sauce to keep the whole Year.

YOU must take twenty-four anchovies, chop them bones and all; put to them ten shalots cut small, a handful of scraped horse-raddish, a quarter of an ounce of mace, a quart of white-wine, a pint of water, one lemon cut in flices, half a pint of anchovy liquor, a pint of red wine, twelve cloves, twelve pepper corns. Boil them together till it comes to a quart; strain it off, cover it close, and keep it in a cold dry place. Two spoonfuls will be sufficient for a pound of butter.

It is a pretty fauce either for boiled fowl, veal, &c. or in the room of gravy, lowering it with hot water, and thickening it with a piece of butter rolled in

flour.

To pot Dripping to fry Fish, Meat, Fritters, &c.

TAKE fix pounds of good beef-dripping, boil it in fost water, strain it into a pan, let it stand till cold; then take off the hard fat, and scrape off the gravy which flicks to the infide. Thus do eight times: when it is cold and hard, take it off clean from the water, put it into a large stew-pan, with fix bay-leaves, twelve cloves, half a pound of falt, and a quarter of

a pound of whole pepper. Let the fat be all melted' and just hot, let it stand till it is not enough to strain through a fieve into the pot, and stand till it is quite cold, then coveritup. Thus you may do what quantity you please. The best way to keep any fort of dripping is to turn the pot upside down, and then not rats can get at it. If it will keep on ship-board, it will make as sine pussepasses crust as any butter can do; or crust for puddings, &c.

To pickle Mushrooms for the sea.

WASH them clean with a piece of flannel in falt and water, put them into a fauce-pan and throw a little falt over them. Let them boil up three times in their own liquor, then throw them into a fieve to drain, and spread them on a clean cloth; let them lie till cold, then put them in wide-mouthed bottles, put in with them a good deal of whole mace, a little nutmeg fliced, and a few cloves. Boil the fugar-vinegar of your own making, with a good deal of whole pepper, some races of ginger, and two or three bayleaves. Let it boil a few minutes, then strain it, when it is cold pour it on, and fill the bottle with mutton fat fried; cork them, tie a bladder, then a leather over them, keep it down close, and in as cool a place as possible. As to all other pickles, you have them in the chapter of Pickles.

To make Mushroom Powder.

TAKE half a peck of fine large thick mushrooms, wash them clean from grit and dut with a flannel rag; scrape out the inside, cut out all the worms, put them into a kettle over the fire without any water, two large onions stuck with cloves, a large handful of salt, a quarter of an ounce of mace, two teasspoonfuls of beaten pepper, let them simmer till the liquor is boiled away, take great care they do not burn; then lay them on sieves to dry in the iun, or on tin plates, and fet them in a slack oven all night to dry, till they will beat to powder. Press the powder down hard in a pot, and keep it for use. You may put what quantity you please for the sauce.

To keep Mushrooms without Pickle.

TAKE large mustirooms, peel them, scrape out the inside, put them into a sauce-pan, throw a little salt over them and let them boil in their own liquor, then throw them into a sieve to drain, then lay them on tin plates, and set them on a cool oven. Repeat it often till they are perfectly dry, put them into a clean stone jar, tie them down tight, and keep them in a dry place. They eat deliciously, and look as well as trusses.

To keep Artichoke Bottoms dry.

BOIL them just so as you can pull off the leaves and the choke, cut them from the stalks, lay them on tin plates, set them in a very cool oven, and repeat it till they are quite dry: then put them in a paper bag, tie them up close, and hang them up in a dry place. Keep them in a dry place; and when you use them, lay them in warm water till they are tender. Shift the water two or three times. They are fine in almost all sauces cut to little pieces, and put in just before your sauce is enough.

To fry Artichoke-Bottoms.

LAY themin water as above; then have ready fome butter hot in a pan, flour the bottoms, and fry them. Lay them in your dish, and pour melted butter over them.

To ragoo Artichoke-Bottoms.

TAKE twelve bottoms, fosten them in warm water, as in the foregoing receipts; take half a pint of water, a piece of the strong soup, as big as a small walnut, half a spoonful of catchup, sive or six of the dried mushrooms, a tea-spoonful of the mushroom powder, set it on the sire, snake all together, and let it boil softly two or three minutes. Let the last water you put to the bottoms boil; take them out hot, lay them in your dish, pour the sauce over them, and send them to table hot.

.)

·To drefs Fift.

AS to frying fish, first wash it very clean, then dry it well, and flour it; take some of the beef-dripping, make it boil in the stew-pan; then throw in your fish, and fry it of a fine light brown. Lay it on the bottom of a sieve or coarse cloth to drain, and make sauce according to your sancy.

To bake Fift.

BUTTER the pan, lay in the fish, throw a little falt over it and flour; put a very little water in the dish, an onion and a bundle of sweetherbs, stick some little bits of butter, or the fine dripping, on the fish. Let it be baked of a fine light brown; when enough, lay it on a dish before the fire, and skim off all the fat in the pan, strain the liquor, and mix it up either with the fish-sauce or strong soup, or the catchup.

To make a Gravy Soup.

ONLY boil foft water, and put as much of the ftrong foup to it as will make it to your palate. Let it boil; and if it wants falt, you must season it. The receipts for the soup you have in the chapter for Soups.

To make Peas Soup.

GET a quart of peas, boil them in two gallons of water till they are tender, then have ready a piece of falt pork or beef, which has been laid in water the night before; put it into the pot, with two large onions peeled, a bundle of fweet herbs, celery, if you have it, half a quarter of an ounce of whole pepper; let it boil till the meat is enough, then take it up, and if the foup is not enough let it boil till the foup is good; then thrain it, fet it on again to boil, and rub in a good deal of dry mint. Keep the meat hot; when the foup is ready, put in the meat again for a few minutes and let it boil, then ferve it away. If you add a piece of the portable foup, it will be very good. The onion foup you have in the Lent chapter.

To make Pork-Pudding, or Becf.

MAKE a good crust with the dripping, or muttonfuet, if you have it, shred sine; make a thick crust, take a piece of salt pork or beef, which has been twenty sour hours in soft water; season it with a little pepper, put it into this crust, roll it up close, tie it in a cloth; and boilit; if of about sour or sive pounds, let it boil sive hours.

And when you kill mutton, make a pudding the fame way, only cut the fleaks thin; feafon them with pepper and falt, and boil it three hours, if large; or two hours, if small, and so according to the fize.

Apple-pudding make with the same crust, only pare the apples, core them, and fill your pudding; if large, it will take five hours boiling. When it is enough, lay it in the dish, cut a hole in the top and stir in butter and sugar; lay the piece on again, and fend it to table.

A prune pudding eats fine, made the fame way only when the crust is ready, fill it with prunes, and sweeten it according to your fancy; close it up, and boil it two hours.

To make a Rice-Pudding.

TAKE what rice you think proper, tie it loose in a cloth, and boil it an hour; then take it up, and untie it, grate a good deal of nutnieg in, shir in a good piece of butter, and sweeten to your palate. Tie it up close, boil it an hour more, then take it up and turn it in your dish; melt butter with a little sugar, and a little white-wine for sauce.

To make a Suet Pudding.

GET a pound of fuel shred sine, a pound of slour, a pound of currants picked clean, half a pound of raisins stoned, two tea-spoonsuls of beaten ginger, and a spoonsul of tincture of sastron: mix all together with salt water very thick; then either ooil or bake it.

A Liver-Pudding boiled.

GET the liver of the sheep when you kill one, and cut it as thin as you can, and chop it; mix it with

as much fuet fired fine, half as many crumbs of bread or bifcuit grated, feafon it with fome fweet herbs fired fine, a little nutning grated, a little beaten pepper, and an anchovy fired fine; mix all together with a little falt, or the anchovy-liquor, with a piece of butter, fill the crust and close it. Boil it three hours.

To make an Oatmeal-Pudding.

GET a pint of oatmcal once cut, a pound of fuet thred fine, a pound of currants, and half a pound of raisins stoned; mix all together well with a little salt, tie it in a cloth, leaving room for the swelling.

To bake an Oatmeal-Pudding.

BOIL a quart of water, feafon it with a little falt; when the water boils, stir in the oatmeal till it is so thick you cannot easily stir your spoon; then take it off the fire, stir in two spoonfuls of brandy, or a gill of mountain, and sweeten it to your palate. Grate in a little nutmeg, and stir in half a pound of currants clean washed and picked; then butter a pan, pour it in, and bake it half an hour.

A Rice-Pudding baked.

BOIL a pound of rice just till it is tender; then drain all the water from it as dry as you can, but do not squeeze it; then stir in a good piece of butter, and sweeten to your palate. Grate a small nutneg in, stir it all well together, butter a pan, and pour it in and bake it. You may add a few currants for change.

To make a Peas-Pudding.

BOIL it till it is quite tender, then take it up, untie it, stir in a good piece of butter, a little falt, and a good deal of beaten perper, then tie it up tight again, boil it an hour longer and it will eat fine. All other pudlings you have in the chapter of Puddings.

To make a Harrico of French Beans.

TAKE a pint of the feeds of French beans, which are ready dried for fowing, wash them clean; and put them into a two-quart fauce-pan, fill it with water,

and let them boil two hours : if the water waltes away too much, you must put in more boiling water, to keep them boiling. In the mean time take almost half a pound of nice fresh butter, put it into a clean ftew-pan, and when it is all melted, and done making any noise, have ready a pint bason heaped up with onious peeled and fliced thin, throw them into the pan, and fry them of a fine brown, stirring them about that they may be all alike, then pour off the clear water from the beans into a bason, and throw the beans all into the stew-pan; stir all together, and throw in a large tea-spoonful of beaten pepper, two heaped full of falt, and stir all together for two or three minutes. You may make this dill of what thickness you think proper (either to eat with a spoon, or otherways) with the liquoryou pour off the beans. For change you may make it thin enough for foup. When it is of the proper thickness you like it, take it off the fire, and fiir in a large spoonful of vinegar and the yolks of two eggs beat. The eggs may be left out if disliked. Dish it up and send it to table.

To make a Forol-Pie.

FIRST make a rich thick crust, cover the dish with the paste, then take some very fine bacon, or cold boiled ham, flice it, and lay a layer all over. Seafon with a little pepper, then put in the fowl, after it is picked and cleaned, and finged; thake a very little pepper and falt into the belly, put in a little water, cover it with ham, scasoned with a little beaten popper, pur on the lid and bake it two hours. When it comes out of the oven, take half a pint of water, boil it, and add to it as much of the strong foup as will make the gravy quite rich, pour it boiling hot into the pie, and lay on the lid again. Scullit to table hot. Or lay a piece of beef or pork in fost water twenty four hours, flice it in the room of the haro, and it will eat

To make a Cheshire Perk-Pie for Sea.

TAKE some falt pork that has been boiled, cut it into thin flices, an equal quantity of potatoes pared and fliced thin, make a good cruft, cover the diff, lay

a layer of meat, feasoned with a little pepper, and a layer of potatoes; then a layer of meat, a layer of potatoes, and so on till your pie is full. Season it with pepper when it is full, lay some butter on the top, and fill your dish above half full of soft water. Close your pie up, and bake it in a gentle oven.

To make Sea-Venison.

WHEN you kill a sheep, keep stirring the blood all the time till it is cold, or at least as cold as it will be, that it may not congeal; then cut up the sheep, take one fide, cut the leg like a haunch, cut off the shoulder and loin, the neck and breast in two, sleep them all in the blood, as long as the weather will permit you, then take out the haunch, and hang it out of the fun as long as you can to be sweet, and roast it as you do a hauneh of venison. It will eat very fine, especially if the heat will give you leave to keep it long. Take off all the fuet before you lay it in the blood, tike the other joints and lay them in a large pan, pour over them a quart of red-wine, and a quart of rape vinegar. Lay the fat fide of the meat downwards in the pan, on a hollow tray is best, and pour the wine and vinegar over it: let it lie twelve hours, then take the neck, breast, and loin out of the pickle; let the shoulder lie a week, if the heat will let you, rub it with bay-falt, fait-petre, and coarfe fugar, of each a quarter of an ounce, one handful of common falt, and let it lie a week or ten days. Bone the neck, breast, and loin; feafon them with pepper and falt to your palate, and make a pasty as you do for venison. Boil the bones for gravy to fill the pie, when it comes out of the oven; and the shoulder boil fresh out of the pickle, with a peas-pudding.

And when you cut up the sheep, take the heart, liver, and lights, boil them a quarter of an hour, then cut them small, and chop them very fine; season them with four blades of mace, tweive cloves, and a large nutmeg, all beat to powder. Chop a pound of sue fine, half a pound of sugar, two pounds of currants clean washed, half a pint of red-wine, mix all well together, and make a pic. Bake it an hour; it is very

Choice.

To make Dumplings when you have White-Bread.

TAKE the crumb of a two-penny loaf grated fine, as much beef-fuet shred as sine as possible, a little salt, half a small nutmeg grated, a large spoonful of sugar, beat two eggs with two spoonfuls of sack, mix all well together, and roll them up as big as a turkey's egg. Let the water boil, and throw them in. Half an hour will boil them. For sauce, melt butter with a little salt, lay the dumplings in a dish, pour the sauce over them, and strew sugar all over the dish.

These are very pretty, either at land or sea. You must observe to sub your hands with sour when you

take them up.

The portable foup to carry abroad, you have in the fixth chapter.

CHAP. XH.

Of HOG's-PUDDINGS, SAUSAGES, &c.

To make Almond Hog's-Puddings.

AKE two pounds of beef-fuet or marrow, shred very small, a pound and a half of almonds blanched, and beat very fine with rose-water, one pound of grated bread, a pound and a quarter of sine sugar, a little salt, half an ounce of mace, nutmeg, and cinnamon together, twelve yolks of eggs, sour whites, a pint of sack, a pint and a half of thick cream, some rose or orange-slower water: boil the cream, tie the saffron in a bag, and dip in the cream to colour it. First beat your eggs very well; then shir in your almonds, then the spice, the salt and suet, and mix all your ingredients together; fill your guts half sull, put some bits of citron in the guts as you fill them, tie them up, and boil them a quarter of an hour.

Another Way.

TAKE a pound of beef-marrow chopped fine, half a pound of sweet almonds blanched and beat fine, with a little orange-flower or rose-water, half a pound of white bread grated fine, half a pound of currants clean washed and picked, a quarter of a pound of fine sugar, a quarter of an ounce of mace, nutmeg, and cinnamon together, of each an equal quantity, and half a pint of sack; mix all well together, with half a pint of good cream, and the yolks of sour eggs. Fill your guts half sull, tie them up, and boil them a quarter of an hour, and prick them as they boil to keep the guts from breaking. You may leave out the currants for change: but then you must add a quarter of a pound more of sugar.

A third Way.

HALF a pint of cream, a quarter of a pound of sugar, a quarter of a pound of currants, the crumb of a halfpenny roll grated fine, six large pippins pared and chopped fine, a gill of sack, or two spoonfuls of rose-water, six bitter almonds blanched and beat fine, the yolks of two eggs, and one white beat fine; mix all together, fill the guts better than half full, and boil them a quarter of an hour.

To make Hog's-Puddings, with Currants.

TAKE three pounds of grated bread to four pounds of beef fuet finely shred, two pounds of currants clean picked and washed, cloves, mace, and cinnamon, of each a quarter of an ounce finely beaten, a little salt, a pound and a half of sugar, a pint of sack. a quart of cream, a little rose-water, twenty eggs well beaten, but half the whites; mix all these well together, sill the guts half sull, boil them a little, and prick them as they boil, to keep them from breaking the guts. Take them up upon clean cloths, then lay them on your dish; or when you use them boil them a sew minutes, or eat them cold.

To make Black Puddings.

FIRST, besore you kill your hog, get a peck of guts, boil them half an hour in water: then drain

them, and put them into a clean tub or large pan: then kill your hog, and fave two quarts of the blood of the hog, and keep stirring it till it is quite cold; then mix it with your gruts, and stir them well toge ther. Seafon with a large spoonful of falt, a quarter of an ounce of cloves, mace, and nutmeg together, an equal quantity of each; dry it, beat it well, and mix in. Take a little winter favory, fweet marjoram, and thyme, pennyroval ftripped of the ftalks, and chopped very fine; just enough to feafon them, and to give them a flavour, but no more. The next day, take the leaf of the hog and cut into dice, forage and wash the guts very clean, then tie one end, and begin to fill them; mix in the fat, as you fill them, be fure put in a good deal of fat, fill the skins three parts full, tie the other end, and make your puddings what length you please; prick them with a pin, and put them in a kettle of boiling water. Boil them very foftly an hour; then take them out, and lay them on clean ftraw.

In Scotland they make a pudding with the blood of a goofe. Chop off the head, and fave the blood; ftir it till it is cold, then mix it with gruts, spice, falt, and sweet herbs, according to their fancy, and some beef-suet chopped. Take the skin of the neck, then pull out the wind-pipe and fat, fill the skin, tie it at both ends, so make a pie of the giblets, and lay the pudding in the middle. Or you may leave the gruts out if you please.

Savoloys.

TAKE fix pounds of young pork, free it from bone and skin, and falt it with one ounce of salt-petre, and a pound of common salt, for two days; chop it very fine, put in three tea-spoonfuls of pepper, twelve sage leaves chopt fine, and a pound of grated bread. Mix it well, and fill the guts, and bake them half an hour in a slack oven, and eat either hot or cold.

To make fine Saufages.

YOU must take six pounds of good pork, free from skin, gristles, and sat, cut it very small, and beat it in a mortar till it is very fine; then shred six pounds of

beef-fuet very fine and free from all skin. Shred it as fine as possible: then take a good deal of fage, wash it very clean, pick off the leaves, and shred it very fine. Spread your meat on a clean dreffer or table; then sliake the sage all over, about three large spoonfuls; shred the thin rind of a middling lemon and throw over, with as many fweet herbs, when fired fine, as will fill a large spoon; grate two nutmegs over, throw over two tea-spoonfuls of pepper, a large spoonful of falt, then throw over the fuet, and mix it all well together. Put it down close in a pot; when you use them, roll them up with as much egg as will make them roll finooth. Make them the fize of a faufage, and fry them in butter or good dripping. Be fure it be not before you put them in, and keep rolling them about. When they are thorough hot, and of a fine light brown, they are enough, You may chop this meat very fine, if you do not like it beat. Veal eats well done thus, or veal and pork together. You may clean fome guts and fill them.

To make common Saufages.

TAKE three pounds of nice pork, fat and lean together without skin or gristles, chop it as sine as possible, seasonit with a tea-spoonful of beaten pepper, and two of salt, some sage thred sine, about three teaspoonfuls; mix it well together, have the guts very nicely cleaned, and fill them, or put them down in a pot, so roll them of what size you please, and fry them. Beef makes very good sausages.

Oxford Saufages.

TAKE a pound of lean veal; a pound of young pork, fat and lean, free from skin and grissle, a pound of beef suet, chopt all fine together; put in half a pound of grated bread, half the peel of a lemon shred sine, a nutneg grated, six sage leaves washed and chopped very sine, a tea-sponful of pepper, and two of salt, some thyme, savory, and marjoram, shred sine. Mix it all well together, and put it close down in a pan when you use it; roll it out the size of a common sausage, and fry them in sress butter of a

fine brown, or broil them over a clear fire, and fend, them to table as hot as possible.

To make Bologna Saufages:

TAKE a pound of bacon, fat and lean together, a pound of beef, a pound of veal, a pound of pork, a pound of beef-fuet, cut them finall and chop them fine, take a small handful of sage, pick off the leaves, chopit sine, with a sew sweet herbs; season pretty high with pepper and salt. You must have a large gut, and sill it, then set on a sauce-pan of water, when it boils put it in, and prick the guts for sear of bursting. Boil it softly an hour, then lay it on clean straw to dry.

C'H A.P. XIII.

To POT, and make HAMS, &c.

To pot Pigeons or Foruls.

with a cloth, but do not wash them. Season them pretty well with pepper and salt, put them into a pot, with as much butter as you think will cover them, when melted, and baked very tender; then drain them very dry from the gravy; lay them on a cloth, and that will suck up all the gravy; season them again with salt, mace, cloves, and pepper, beaten fine, and put them down close into a pot. Take the butter, when cold, clear from the gravy, set it before the fire to melt, and pour over the birds; if you have not enough, clarity some more, and let the butter be an inch thick above the birds. Thus you may do all forts of sowl; only wild sowl should be boned, but that you may do as you please.

To pot a cold Tongue, Beef, or Venison.

CUT it small, beat it well in a marble mortar, with melted butter, season it with mace, cloves and nutmeg-

beat very fine, and some pepper and falt, till the meat is mellow and fine; then put it down close in your pots, and cover it with clarified butter. Thus you may do cold wild sowl; or you may pot any fort of cold sowl whole, seasoning them with what spice you please.

To pot Venison.

TAKE a piece of venison, sat and lean together; lay it in a dish, and stick pieces of butter all over, tie brown paper over it, and bake it. When it comes out of the oven, take it out of the liquor hot, drain it, and lay it in a dish; when cold, take off all the skin, and beat in a marble mortar, sat and lean together, season it with mace, cloves, nutmeg, black pepper, and salt to your mind. When the butter is cold that it was baked in, take a little of it, and beat in with it to moissen it; then put it down close, and cover it with clarified butter.

You must be sure to beat it till it is like a paste.

To pot a Hare.

TAKE a hare that has hung for four or five days, case it, and cut in quarters; put it in a pot, season it with pepper, salt, and mace, and a pound of butter over it, and bake it sour hours. When it comes out pick it from the bones, and pound it in a mortar with the butter that comes off your gravy, and a little beaten cloves and mace, till it is fine and smooth, then put it close down in potting pots, and put clarified butter over it; tie it over with white paper.

To pot a Tongue.

TAKE a neat's tongue, rub it with a pound of white falt, an ounce of falt petre, half a pound of coarse sugar, rub it well, turn it every day in this pickle for a fortnight. This pickle will do several tongues, only adding a little more white salt; or we generally do them after our hams. Take the tongues out of the pickle; cut off the root, and boil it well, till it will peel; then take your tongues and season them with salt, pepper, cloves, mace, and nutmeg, all beat sine; rub it well-with your hands whilst it is

hot; then put in a pot, and melt as much butter as will cover it all over. Bake it an hour in the oven, then take it out, let it stand to cool, rub a little fresh spice on it: and when it is quite cold lay it in your pickling-pot. When the butter is cold you baked it in, take it clean from the gravy, fet it in an earthen pan before the fire; and when it is melted, pour it over the tongue. You may lay pigeons or chickens on each side; be sure to let the butter be about an inch above the tongue.

A fine Way to pot a Tongue.

TAKE a dried tongue, boil it till it is tender, then peel it; taken large fowl, bone it; a goofe, and bone it; take a quarter of an ounce of mace, a quarter of an ounce of cloves, a large nutmeg, a quarter of an ounce of black pepper, beat all well together; a spoonful of falt; rub the inside of the fowl well, and the tongue. Put the tongue into the fowl; then season the goose, and fill the goose with the fowl and tongue, and the goofe will look as if it was whole. Lay it in a pan that will just hold it, melt fresh butter enough to coverit, fend it to the oven, and bake it an hour and a half; then uncover the pot, and take out the meat. Carefully drain it from the butter, lay it on a coarse clothall it is cold, and when the butter is cold, take off the hard fat from the gravy, and lay it before the fire to melt, put your meat into the pot again, and pour the butter over. If there is not enough, clarify more, and let the butter be an inch above the meat; and this will keep a great while, eats fine, and looks beautiful. When you cut it, it must be cut cross-ways down through, and looks very pretty. It makes a pretty corner dish at table, or fidedish for supper. If you cut a slice down the a rive quite through, lay it in a plate, and garnish with green parsley, and nasturtium slowers. It you will be at the expence, bone a turkey, and put over the goofe. Observe, when you not it, to save a little of the spice to throw over it, before the last butter is put on, or the meat will not be feafoned enough,

To pot Beef like Venison.

CUT the lean of a buttock of beef into pound pieces; for eight pounds of beef take four ounces of falt petre, four ounces of bay-falt, a pint of white falt, and an ounce of fal prunella: beat the falts all very fine, mix them well together, rub the falts into the beef; then let it lie four days, turning it twice a day, then put into a pan, cover it with pump-water, and alittle of its own brine; then bake it in an over with houshold bread till it is as tender as a chicken. then drain it from the gravy, and bruife it abroad, and take out all the skin and sinews; then pound it in a marble mortar, then lay it in a broad dish, mix init an ounce of cloves and mace, three quarters of an ounce of pepper, and one nutmeg, all beat very fine. Mix all very well with the meat, to make it a little moist; mix it very well together, press it down into pots very hard. fet it at the oven's mouth just tofettle, and cover it two inches thick with clarified butter. When cold, cover it with white paper.

To pot Cheshire-Cheefe.

TAKE three pounds of Cheshire-cheese, and put it into a mortar, with half a pound of the best fresh butter you can get, pound them together, and in the beating add a gill of rich Canary wine, and half an onnce of mace finely beat, then sifted like a sine powder. When all is extremely well mixed, press it hard down into a gallipot, cover it with clarified butter, and keep it cool. A slice of this exceeds all the cream-cheese that can be made.

To collar a Breaft of Feal.

TAKE a breast of veal, and bone it; beat it with a rolling-pin, rub it over with the yolk of an egg; beat a little mace, cloves, nutmeg, and pepper very fine, with a little salt, a handful of parsky, and some sweet herbs, and lemon-prel streed sine, a few crumbs of bread. Mix all together, and strew over; roll it up very tight, bind it with a fillet, and wrap it in a cloth, then boil it two hours, and a half in water made

pretty salt, then hang it up by one end till cold. Make a pickle: to a pint of salt and water put half a pint of vinegar, and lay it in a pan, and let the pickle cover it; and when you use it, cut it in slices, and garnish with parsley and pickles.

To make Marble Veal.

TAKE a neat's tongue, and boil it till tender; peel it, and cut it in flices, and beat in a mortar with a pound of butter, with a little beaten mace and pepper, till it is like a passe; have some veal stewed and beat in the same manner; put some veal in a pottingpot, then some tongue in lumps over the veal, then some veal over that, tongue over that, and then veal again; press it down hard, pour some clarified butter over it, keep it in a cold dry place, and when you use cut it in slices, and garnish with parsley.

To collar Beef .:

TAKE a piece of thin flank of beef, and bone it: cut the skin off, then falt it with two ounces of faltpetre, two ounces of fal-prunella, two ounces of bayfalt, half a pound of coarfe-fugar, and two pounds of white-falt, beat the hard falts fine and mix all together; turn it every day, and rub it with the brine well, for eight days; then take it out of the pickle, wash it, and wipe it dry; then take a quarter of an ounce of cloves, and a quarter of an ounce of mace, twelve corns of all-spice, and a nutmeg beat very fine, with a spoonful of beaten pepper, a large quantity of chopped parfley, with some sweet herbs chopped fine; sprinkle it on the beef, and roll it up very tight, put a coarse cloth round, and tie it very tight with beggars tape : boil it in a large copper of water, if a large collar, fix hours; a small one five hours; take it out, and put it in a press till cold; if you have never a press, put it between two boards, and a large weight upon it till it is cold; then take it out of the cloth, and cut into flices. Garnish with raw parkley.

To collar Salmon.

TAKE a fide of falmon, cut off about a handful of the tail, wash your large piece very well, and dry it with a cloth; then wash it over with the yolks of eggs; then make some force-meat with that you cut off the tail, but take care of the skin, and put to it a handful of parboiled oysters, a tail or two of lobster, the yolks of three or four eggs boiled hard, fix anchovies, a good handful of fweet herbs chopped fmall, a little falt, cloves, mace, nutmeg, pepper, all beat fine, and grated bread. Work all these together into a body, with the yolks of eggs, lay it all over the flefliy part, and a little more pepper and falt over the falmon; fo roll it up into a collar, and bind it with broad tape; then boil it in water, falt, and vinegar, but let the liquor boil first, then put in your collar, a bunch of sweet herbs, fliced ginger and nutmeg. Let it boil, but not too fast. It will take near two hours boiling; and when it is enough, take it up: put it into your foufing-pan, and when the pickle is cold, put it to your falmon, and let it stand in it till used. Or you may pot it; after it is boiled, pour clarified butter over it. It will keep longest so; but either way is good. If you pot it be fure the butter be the nicest you can get.

To make Dutch Beef.

TAKE the lean of a buttock of beef raw, rub it well with brown fugar all over, and let it lie in a pan or tray two or three hours, turning it two or three times, then falt it well with common falt and faltpetre, and let it lie a fortnight, turning it every day; then roll it very strait in a coarse cloth, put it in a cheese-press a day and a night, and hang it to dry in a chimney. When you boil it, you must put it in a cloth: when it is cold, it will cut in slivers as Dutch beef.

To make Sham Braton.

TAKE the belly piece and head of a young porker, rub it well with falt-petre, let it lie three or four days, wall it clean; boil the head, and take off all the meat, and cut it in pieces, have four neat's feet, boiled tender, take out the bones, and cut it in thin flices, and mix it with the head, and lay it in the belly-piece, and roll it up tight, and bind it round with sheet-tin, and boil it four hours, take it up and fet it on one end, put a trencher on it within the tin, and a large weight upon that, and let it stand all night, in the morning take it out, and bind it with a fillet, put it in spring water and falt, and it will be fit for use. When you use it, cut it in slices like brawn. Garnish with parsley. Observe to change the pickle every sour or sive days, and it will keep a long time.

To souse a Turkey in Imitation of Sturgeon.

YOU must take a fine large turkey, dress it very clean, dry and bone it, then tie it up as you do sturgeon, put into the pot you boil it in one quart of white wine, one quart of water, one quart of good vinegar, a very large handful of salt, let it boil, skim it well, and then put in the turkey. When it is enough take it out and tie it tighter. Let the liquor boil a little longer, and if you think the pickle wants more vinegar or salt, add it when it is cold, and pour it upon the turkey. It will keep some months, covering it close from the air, and keeping it in a dry cool place. Eat it with oil, vinegar, and sugar, just as you like it. Some admire it more than sturgeon; it looks pretty covered with sense if the same admired to a side dish.

To pickle Pork.

BONE your pork, cut it into pieces, of a fize fit to lie in the tub or pan you defign it to lie in, rub your pieces well with falt-petre, then take two parts of common-falt, and two of bay-falt, and rub every piece well; lay a layer of common falt in the bottom of your veffel, cover every piece over with common falt, lay them one upon another as close as you can, filling the hollow places on the fides with falt. As your falt melts on the top, strew on more, lay a coarse cloth over the vessel, a board over that, and a weight on the board to keep it down. Keep it close covered, it will, thus ordered, keep the whole year. Put a pound of falt-petre and two pounds of bay-falt to a hog:

A Pickle for Pork which is to be eat foon.

YOU must take two gallons of pump-water, one pound of bay-salt, one pound of coarse sugar, six ounces of salt petre; boil it all together, and skim it when cold. Cut the pork in what pieces you please, lay it down close, and pour the liquor over it. Lay a weight on it to keep it close, and cover it close from the air, and it will be fit to use in a week. If you find the pickle begins to spoil, boil it again, and skim it; when it is cold, pour it on your pork again.

To make Veal Hams.

CUT the leg of veal like a ham, then take a pint of bay-falt, two ounces of falt-petre, and a pound of common falt; mix them together, with an ounce of juniper-berries beat; rub the ham well, and lay it on a hollow tray, with the skinny side downwards. Rub it every day with the pickle for a fortnight. You may boil it, or parboil and roast it. In this pickle you may do two or three tongues, or a piece of pork.

To make Beef Hams.

YOU must take the leg of a sat, but small beef, the fat Scotch or Welsh cattle is best, and cut it hamfashion. Take an ounce of bay falt, an ounce of falt-petre, a pound of common falt, and a pound of coarfe fugar (this quantity for about fourteen or fifteen pounds weight, and fo accordingly, if you pickle the whole quarter,) rub it with the above ingredients, turn it every day, and rub it well with the pickle for a month. Take it out and roll it in bran or fawdust, then hang it in wood-smoak; where there is but little fire, and a constant smoke for a month; then take it down, and hang it in a dry place, not hot, and keep it for use. You may cut a piece off as you have occasion, and either boil it, or cut it in rashers, and broilit with poached eggs, or boil a piece, and it eats fine cold, and will flever like Dutch Leef. After this beef is done, you may do a thick by fket of beef in the same pickle. Let it lie a month, rubbing it every day with the pickle, them boil it till it is tender,

hang it in a dry place, and it eats finely cold, cut in flices on a plate. It is a pretty thing for a fide dish, or for supper. A shoulder of mutton laid in this piokle for a week, hung in wood-smoke two or three days, and then boiled with cabbage, is very good.

To make Mutton Hams.

YOU must take a hind-quarter of mutton, cut it like a ham, take an ounce of salt-petre, a pound of coarse-sugar, a pound of common salt, mix them, and rub your ham, lay it in a hollow tray with the skin downwards, rub it every day for a fortnight, then roll it in the saw-dust, and hang it in the wood-smoke a fortnight, then boil it and hang it in a dry place, and cut it out in rashers, and broil it as you, want.

To make Pork Hams ..

YOU must take a fat hind-quarter of pork; and out off a fine ham. Take two ounces of falt-petre, a pound of coarse sugar, a pound of common falt, and two ounces of fal-prunella, mix all together, and rub it well. Let it lie a month in this pickle, turning and rubbing it every day, then hang it in wood-fmoke as you do beef, in a dry place so as no heat comes to it, and if you keep them long, hang them a month or two in a damp place, and it will make them cut fine and short. Never lay these hams in water till you boil them, and boil them in a copper, if you have one, or the biggest pot you have. Put them in the cold water, and let them be four or five hours before they boil. Skim the pot well and often, till it boils. If it is a very large one, three hours will boil it, if a small one, two hours will do, provided it be a great while before the water boils. Take it up half an hour before dinner, pull off the fkin and throw raspings finely fifted all over. Hold a red hot fire thovel over it, and when dinner is ready take a few rafelings in a fieve and fift all over the dish; then by in your ham, and with your finger, make fine figures round the edge of the dish. Be fure to boil your ham in as much water is you can, and to keep it skimming all the time till it

This pickle does finely for tongues, afterwards to lie in it a fortnight, and then hang in the wood fmoke

a fortnight, or to boil them out of the pickle.

Yorkthire is famous for hams; and the teafon is this; their falt is much better than ours in London; it is a large clear falt, and gives the meat a fine flavour. I used to have it from Malden in Essex, and that falt will make any ham as fine as you can desire. It is by much the best salt for salting of meat. A deep hollow wooden tray is better than a pan, because the pickle swells about it.

When you broil any of these hams in slices, or bacon, have some boiling water ready, and let the slices lie a minute or two in the water, then broil them; it takes out the salt and makes them eat finer.

To make Bacon.

TAKE a fide of pork, then take off all the infide fat, lay it on a long board or dresser, that the blood may run away, rub it well with good falt on both fides, let it lie thus a day, then take a pint of bay-falt, a quarter of a pound of falt-petre, beat them fine, two pounds of coarse sugar, and a quarter of a peck of common falt. Lay your pork in something that will hold the pickle, and rub it well with the above ingredients. Lay the skinny side downwards, and rub it every day with the pickle for a fortnight; then hang it in wood smoke as you do the beef, and afterwards hang it in a dry place, but not hot. You are to observe, that all hams and bacon should hang clear from every thing and not against a wall.

Observe to wipe off all the old sait before you put it into this pickle, and never keep bacon or hams in a hot kitchen, or in a room where the sun comes. It

makes them all rufty.

To fave potted Birds, that begin to be bad.

I Have feen potted birds which have come a great way, often finell fo bad, that nobody could bear the smell for the rankness of the butter, and by managing them in the following manner, have made them as good as ever was eat.

. Set a large fauce-pan of clean water on the fire; wn it boils, take off the butter at the to p, then take

the fowls out one by one, throw them into that faucepan of water half a minute, whip it out and dry it in a clean cloth infide and out: fo do all till they are quite done. Scald the pot clean; when the birds are quite cold, feafon them with mace, pepper, and falt, to your mind, put them down close in a pot, and pour clarified butter over them.

To pickle Mackerel, called Caveach.

CUT your mackerel into round pieces, and divide one into five or fix pieces: to fix large mackerel you may take one ounce of beaten pepper, three large nutnegs, a little mace, and a handful of falt. Whix your falt and beaten fpice together, then make two or three holes in each piece and thrust the seasoning into the holes with your finger, rub the pieces all over with the seasoning, fry them brown in oil, and let them stand till they are cold, then put them into vinegar, and cover them with oil. They will keep well covered a great while, and are delicious.

CHAP. XIV.

OF PICKLING.

To pickle Walnuts Green.

AKE the largest and clearest you can get, pare them as thin as you can, have a tub of spring-water standing by you, and throw them in as you do them. Put into the water a pound of bay-salt, let them lie in the water twenty-sour hours, take them out; then put them into a stone jar, and between every layer of walnuts lay a layer of vine-leaves at the bottom and top, and fill it up with cold vinegar. Let them stand all night, then pour the vinegar from them into a copper, with a pound of bay-salt; set it on the fire, let it boil, then pour it hot on your nuts, tie them over with a woollen cloth, and let them stand a week; then pour that pickle away, rub your nuts clean with a piece of stannel, then put them again in

your jar, with vine-leaves, as above, and boil fre & vinegar. Put into your pot to every gallon of vinegar, a nutmeg fliced, cut four large races of ginger, a quarter of an ounce of mace, the same of cloves, a quarter of an onnce of whole black-pepper, the like of Ordingal pepper; then pour your vinegar boiling hot on your walnuts, and cover them with a woollen cloth. Let it stand three or four days, so do two or three times, when cold put in half a pint of mustardfeed, a large flick of horse-raddilli fliced, tie them down close with a bladder, and then with a leather. They will be fit to eat in a fortnight. Take a large onion, Rick the cloves in, and lav in the middle of the pot. If you do them for keeping, do not boil your vinegar, but then they will not be fit to eat under fix months, and the next year you may boil the pickle this way. They will keep two or three years. good and firm.

To pickle Walnuts White.

TAKE the largest nuts you can get, just beforethe shell begins to turn, pare them very thin till the white appears, and throw them into spring-water, with a handful of falt as you do them. Let them fland in that water fix hours, lay on them a thin : board to keep them under the water, then fet a stewpan on a charcoal fire, with clean spring water; take your nuts out of the other water, and put them into the stew-pan. Let them simmer sour or five minutes, but not boil, then have ready by you a pan of springwater, with a handful of white falt in it, stir it with your hand till the falt is melted, then take your nuts. out of the stew-pan with a wooden ladle, and put them into the cold water and falt. Let them stand a quarter of an hour, lay the board on them as before; if they are not kept under the liquor they will turn black, then lay them on a cloth and cover them with another to dry, then carefully wipe them with a foft cloth put them into your jar or glass, with some blades of mace and nutmeg fliced thin. Mix your fpice between your nuts, and pour distilled vinegarover them; first let your glass be full of nuts, pour mutton-fat over them and tie a bladder and then a leather.

To pickle Walnuts black.

YOU must take large full grown nuts, at their full growth before they are hard, lay them in falt and water; let them lie two days, then flift them into fresh water; let them lie two days longer; then shift them again, and let them lie three in your pickling jar. When the jar is half full, put in a large onion fluck with cloves. To a hundred of walnuts put in half a pint of mustard seed, a quarter of an ounce of mace, half an ounce of black pepper, half an ounce of all-spice, six bay-leaves, and a stick of horse-radish; then fill your jar, and pour boiling vinegar over them. Cover them with a plate, and when they are cold, tie them down with a bladder and leather, and they will be fit to eat in about two or three months. The next year, if any remains, boil up your vinegar again, and skim it; when cold pour it over your walnuts. This is by much the best pickle for use; therefore you may add more vinegar to it, what quantity you pleafe. If you pickle a great many walnuts, and eat them fast, make your pickle for a hundred or two, the rest keep in strong brine of falt and water, boiled till it will bear an egg, and as your pot empties, fill them up with those in the salt and water. Take care they are covered with pickle.

In the same manner you may do a smaller quantity; but if you can get rape-vinegar, use that instead of salt and water. Do them thus: put your nuts into the jar you intend to pickle them in, throw in a good handful of salt, and fill the pot with rape vinegar.—Cover it close, and let them stand a fortnight; then pour them out of the pot, wipe it clean, and just rub the nuts with a coarse cloth, and then put them in the jar with the pickle, as above. If you have the best sugar-vinegar of your own making, you need not boil it the first year, but pour it on cold; and the next year, if any remains, boil it again, skim it, put fresh spice to it, and it will do again.

To pickle Gerkins.

TAKE five hundred gerkins, and have ready a large earthen pan of spring water and salt, to every gallon of water two pounds of salt; mix it well to-

gether, and throw in your gerkins, wash them out in two hours, and put them to drain, let them be drained very dry, and put them into a jar; in the mean time get a bell-metal pot, with a gallon of the best whitewine vinegar, half an ounce of cloves and mace, one ounce of ail-spice, one ounce of mustard feed, a stick of horse-radish cut into slices, fix bay leaves, a little dill, two or three races of ginger, cut in pieces, a nutmeg cut in pieces, and a handful of falt; boil it up in the pot all together, and put it over the gerkins; cover them close down, and let them stand twentyfour hours; then put them in your pot, and simmer them over the stove till they are green; be careful not to let them boil, if you do, you will spoilthem; then put them in a jar, and cover them close down till cold; then tie them over with a bladder, and a leather over that; put them in a cold dry place. Mind always to keep your pickles tied down close, and take them out with a wooden spoon, or a spoon kept on purpose.

To pickle large Cucumbers in slices.

TAKE the large cucumbers before they are too ripe, flice them the thickness of crown pieces in a pewter dish; to every dozen of cucumbers slice two large onions thin, and so on till you have filled the difh, with a handful of falt between every row; then cover them with another pewter dish, and let them ftand twenty four hours, then put then into a cullender, and let them drain very well; put them in a jar, cover them over with white wine vinegar, and let them stand four hours; pour the vinegar from them into a copper sauce-pan, and boil it with a little falt: put to the cucumbers a little mace, a little whole pepper, a large race of ginger fliced, and then pour the boiling vinegar on. Cover them close, and when they are cold tie them down. They will be fit to eat in two or three days.

To pickle Asparagus.

TAKE the largest asparagus you can get, cut off the white ends, and wash the green ends in springwater, then put them in another clean water, and let

them lie two or three hours in it; then have a large broad stew pan full of spring water with a good large handful of falt; set it on the fire, and when it boils put in the grass, not tied up but loose, and not too many at a time, for fear you break the heads. Just scald them, and no more, take them out with a broad skimmer and lay them on a cloth to cool. Then for your pickle take a gallon, or more according to your quantity of asparagus, of white wine vinegar, and one ounce of bay falt, boil it, and put your asparagus in your jar; to a gallon of pickle, two nutmegs, a quarter of an ounce of mace, the fame of whole white-pepper, and pour the pickle hot over them. Cover them with a linen cloth, three or four times double, let them stand a week longer, boil the pickle again, and pour it on hot as before. When they are cold, cover them close with a bladder and leather.

To pickle Peaches.

TAKE your peaches when they are at their full growth, just hefore they turn to be ripe; De sure they -. are not bruised; then take spring-water, as much as you think will cover them, make it falt enough to bear an egg, with bay and common falt an equal quantity each; then put in your peaches, and lay a thin board over them to keep them under the water. Let them stand three days, and then take them out and wipe them very carefully with a fine fost cloth, and lay them in your glass or jar, then take as much whitewine vinegar as will fill your glass or jar: to every gallon put one pint of the best well made mustard, two or three heads of garlick, a good deal of ginger fliced, half an ounce of cloves, mace, and nutineg; mix your pickle well together, and pour over your peaches. Tie them close with a bladder and leather; they will be fit to eat in three months. You may with a fine pen-knife cut them across; take out the stone, fill them with made mustard and garlick, and horseradiffi and ginger; tie them together. You may pickle nectarines and apricots the fame, way,

To pickle French Beans.

MAKE a strong pickle, with cold spring-water and bay-salt, strong enough to bear an egg, then put your pods in, and lay a thin board on them, to keep them under water. Let them stand ten days, then drain them in a sieve, and lay them on a cloth to dry; then take white-wine vinegar, as much as you think will cover them, boil it, and put your pods in a jar with ginger, mace, cloves, and Jamaica pepper.—Pour your vinegar boiling hot on, cover them with a coarse cloth, three or four times double, that the steam may come through a little, and let them stand two days. Repeat this two or three times; when it is cold, put in a pint of mustard-seed, and some horse-radish; cover it close.

Another way to pickle French Beans.

PICKLE your beans as you do the gerkins.

To pickle Cauliflowers.

TAKE the largest and closest you can get; pull them in sorigs; put them in an earthen dish, and sprinkle salt over them. Let them stand twenty-sour hours to draw out all the water, then put them in a jar, and pour salt and water boiling over them; cover them close, and let them stand till the next day; then take them out, and lay them on a coarse cloth to drain; put them into glass jars, and put in a nutmeg sliced, two or three blades of mace in each jar; cover them with dissilled vinegar, and tie them down with a bladder, and over that a leather. They will be sit for use in a month.

To pickle Beet-root.

SET a pot of spring-water on the sire, when it boils put in your beets, and let them boil till they are tender; take them out and with a knife take off all the outside, cut them in pieces according to your fancy; put them in a jar, and cover them with cold vinegar, and tie them down close; when you use the beet take it out of the pickle, and cut it into what shape you like; put it in a little dish with some of the pickle over it. You may use it for sallads, or garnish.

To pickle White Plums.

TAKE the large white plums; and if they have stalks, let them remain on, and do them as you do your peaches. See page 309.

To pickle Onions.

TAKE your onions when they are dry enough to lay up for winter, the smaller they are the better they look; put them into a pot, and cover them with spring-water, with a handful of white salt, let them boil up; then strain them off, and take three coats off; put them in a cloth, and let two people take hold of it, one at each end, and rub them backward and forward till they are very dry; then put them in your bottles, with some blades of mace and cloves, a nutmeg cut in pieces; have some double distilled white-wine vinegar; boil it up with a little salt; let it be cold, and put it over the onions; cork them close, and tie a bladder and leather over it.

To pickle Lemons.

TAKE twelvelemons, scrape them with a piece of broken glass; then cut them across in two, four parts downright, but none quitethrough, but that they will hang together; put in as much falt as they will hold, rub them well, and strew them over with falt. Let them lie in an earthen dish three days, and turn them every day; slitan ounce of ginger very thin, and salted for three days, a small handful of mustard seeds bruised and searced through a hair sieve, and some red Indian pepper; take your lemons out of the salt, squeeze them very gently, put them into a jar with the spice and ingredients, and cover them with the best white-wine vinegar. Stop them up very close, and in a month's time they will be fit to eat.

To pickle Mushrooms White.

TAKE small buttons, cut the stalk, and rub off the skin with stannel dipped in salt, and throw them into milk and water: drain them out, and put them into a stew-pan, with a handful of salt over them; cover them close, and put them over a gentle stove for five minutes, to draw out all the water; then put them on a coarse cloth to drain till cold.

... To make Pickle for Mushrooms.

TAKE a gallon of the best vinegar, put it into a cold ftill; to every gallon of vinegar, put half a pound of bay-falt, a quarter of a pound of mace, a quarter of an ounce of cloves, a nutmeg cut in quarters, keep the top of the still covered with a wet cloth. As the cloth dries put on a wet one. Do not let the fire be too large, lest you burn the bottom of the still. Draw it as long as you tafte the acid, and no longer. When you fill your bottles, put in your mushrooms, here and there put in a few blades of mace, and a flice of nutmeg; then fill the bottle with pickle, and melt fome mutton fat, strain it, and pour over it. It will keep them better than oil.

You must put your nutmeg over the fire in a little vinegar, and give it a boil. While it is hot you may flice it as you please. When it is cold, it will not cut,

for it will crack to pieces.

Note, in the 19th chapter, at the end of the receipt for making vinegar, you will fee the best way of pickling mushrooms, but they will not be so white.

To pickle Collings.

GATHER your codlings when they are the fize of a large double walnut; take a pen, and put vine-leaves thick at the bottom. Put in your codlings, and cover them well with vine-leaves and fpring-water; put them over a flow fire till you can peel the fkin off; take then; carefully up in a hair fieve, peel them very carufully with a pen-knife; put them into the fame water aghin, with the vine-leaves as before. Cover them close, and let them at a distance from the fire, till they are of a fine green; drain them in a cullender till cold; put them in jars, with fome mace and a clove or two of garlick; cover them with didilied vinegar; pour fome mutton fat over, and tie them with a blidder and leather down very tight.

To pickle Fennel.

SET spring-water on the fire, with a handful of falt, when it boils, tie your sennel in bunches, and put them into the water, just give them a scald, lay them on a cloth to dry; when cold, put in a glass, with a little mace and putmeg, fill it with cold vinegar, lay a bit of green sennel on the top, and over that a bladder and leather.

To pickle Grapes.

GET grapes at the full growth, but not ripe; cut. them in small bunches fit for garnishing, put them in a stone jar, with vine-leaves between every layer of grapes; then take as much spring-water as you think will cover them, put in a pound of bay-falt, and as much white-falt as will make it bear an egg. Dry your bay-falt and pound it, it will melt the sooner; put it into a bell-metal or copper pot, boil it and skim it very well; as it boils, take all the black four off, but not the white scum. When it, has boiled a quarter of an hour, let it stand to cool and fettle; when it is almost cold, pour the clear liquor on the grapes, lay vine-leaves on the top, tie them down close with a linen cloth, and cover them with a dish. Let them stand twenty-four hours; then take them out, and lay them on a cloth, cover them over with another, let them be dried between the cloths; then take two quarts of vinegar, one quart of spring-water and one pound of coarse sugar. Let it boil a little while, skim it as it boils very clean, let it stand till it is quite cold, dry your jar with a cloth, put fresh vine-leaves at the bottom, and between every bunch of grapes, and on the top; then pour the clear off the pickle on the grapes, fill your jar that the pickle may be above the grapes, tie a thin bit of bourd in a piece of flannel, lay it on the top of the jar, to keep the grapes under the pickle; tie them out with a bladder, and then a leather; take them down with a wooden spoon. Be sure to make pickle enough to cover them.

To pickle Barberries.

TAKE white wine vinegar; to every quart of vinegar, put in half a pound of fixpenny fugar, then pick the worst of your barberries, and put into this liquor, and the best into glasses; then boil your pickle with the worst of your barberries, and skim it very clean. Boil it till it looks of a fine colour, then let it stand to be cold before you strain; then strain it through a cloth, wringing it to get all the colour you can from the barberries. Let it stand to cool and settle, then pour it clear into the glasses in a little of the pickle; boil a little sennel; when cold; put a little bit at the top of the pot or glass, and cover it close with a bladder and leather. To every half pound of sugar put a quarter of a pound of white salt.

Red currants is done the same way. Or you may do barberries thus: pick them clean from leaves and spotted ones; put them into jars; mix spring water and salt pretty strong, and put over them, and when you see the scum rise, change the salt and water, and

they will keep along time.

To pickle Red-Cabbage.

SLICE the cabbage very fine crofs-ways; put it on an earthen dish, and sprinkle a handful of falt over it, cover it with another dish, and let it stand twenty-four hours; then put it in a cullender to drain, and lay it in your jar; take white-wine vinegar enough to cover it, a little cloves, mace, and all-spice, put them in whole, with one pennyworth of cochincal bruised sine; boil it up, and put it over hot or cold, which you like best, and cover it close with a cloth till cold; then tie it over with leather.

To sickle Golden Pippins.

TAKE the finest pippins you can get free from spots and bruises, put them into a preserving-pan of cold spring water; and set them on a charcoal sire. Heep them turning with a wooden spoon till they will peel; do not let them boil. When they are enough peel them, and put them into the water again, with a quarter of a pint of the best vinegar, and a quarter

of an ounce of alum, cover them close with a pewterdish, and set them on the charcoal fire again, a slow fire, not to boil. Let them stand, turning them now and then, till they look green; then take them out and lay them on a cloth to cool; when cold make your pickle as for the peaches, only instead of made mustard, this must be mustard seed whole. Cover them close, and keep them for use.

To pickle Nastertium Berries and Limes; you pick them off the Lime-Trees in Summer.

TAKE nastertium berries gathered as soon as the blossom is off, or the limes, and put them in cold spring water and salt; change the water for three days successively. Make a pickle of white wine vinegar, mace, nutmeg, slice six shalots, six blades of garlick, some pepper-coins, salt, and horse raddish, cut in slices. Make your pickle very strong, drain your berries very dry, and put them in bottles. Mix your pickle up well together, but you must not boil it; put it over the berries or limes, and tie them down close.

To pickle Oysters, Cockles, and Muscles.

TAKE two hundred oysters, the newest and best you can get, be careful to fave the liquor in some pan as you open them, cut off the black verge, faving the rest, put them into their own liquor; then put all the liquor and oysters into a kettle, boil them about half an hour on a very gentle fire, do them very flowly, skimming them as the four rifes, then take them off the fire, take out the oysters, thrain the liquor through a fine cloth; then put in the oysters again; then take out a pint of the liquor whilst it is hot, put thereto three quarters of an ounce of mace, and half an ounce of cloves. Just give it one boil, then put it to the oysters, and stir up the spices well among them; then put in about a spoonful of falt, three quarters of a pint of the best white wine vinegar, and a quarter of an ounce of whole pepper; then let them Itand till they are cold; then put the oysters, as many as you well can, into the barrel; put in as much liquor as the barrel will hold, letting them fettle a while, and they will foon be fit to cat. Or you may put them

P 2

in stone-jars cover them close with a bladder and leather, and be sure they be quite cold before you cover them up. Thus do cockles and muscles; only this, cockles are small, and to this spice you must have at least two quarts. There is nothing to pick off them. Muscles you must have two quarts; take great care to pick the crab out under the tongue, and a little sus which grows at the root of the tongue. The two latter, cockles and muscles, must be washed in several waters, to clean them from the grit; put them in a stew-pan by themselves, cover them close, and when they are open, pick them out of the shells, and strain the liquor.

To pickle young Suckers, or young Artichokes, before the Leaves are hard.

TAKE young suckers, pare them very nicely, all the hard ends of the leaves and stalks, just scald them in falt and water, and when they are cold put them into little glass bottles, with two or three large blades of mace, and a nutmeg sliced thin; fill them either with distilled vinegar, or the sugar-vinegar of your own making, with half spring-water.

To pickle Artichoke-Bottoms.

BOIL artichokes till you can pull the leaves off, then take off the chokes, and cut them from the stalk; take great care you do not let the knife touch the top, throw them into salt and water for an hour, then take them out and lay them on a cloth to drain, then put them into large wide-mouthed glasses; put a little mace and sliced nutmeg between, fill them either with distilled vinegar, or sugar-vinegar and spring-water; cover them with mutton sat fried, and tie them down with a bladder and leather.

To pickle Samphire.

TAKE the famphire that is green, lay it in a clean pan, throw two or three handfuls of falt over, then cover it with spring-water. Let it lie twenty-four hours, then put it into a clean brassfauce-pan, throw in a handful of falt, and cover it with good vinegar. Cover the pan close, and fet it over a very flow fire;

let it stand till it is just green and crisp; then take it off in a moment, for if it stands to be soft it is spoiled, put it in your pickling pot, and cover it close. When it is cold, tie it down with a bladder and leather, and keep it for use. Or you may keep it all the year in a very strong brine of salt and water, and throw it into vinegar just before you use it.

To pickle Mock Ginger.

TAKE the largest caulissowers you can get, cut off all the slower from the stalks, and peel them, throw them into strong spring water and salt for three days, then drain them in a sieve pretty dry; put them in a jar, boil white wine vinegar with cloves, mace, long pepper, and all-spice, each half an ounce, forty blades of garlick, a stick of horse-raddish cut in slices, a quarter of an ounce of Cayenne pepper, and a quarter of a pound of yellow turmarick, two ounces of bay-salt, pour it boiling over the stalks; cover it down close till the next day, then boil it again, and repeat it twice more, and when cold tie it down close.

To pickle Melon Mangoes.

TAKE as many green melons as you want, and flit them two-thirds up the middle, and with a spoon take all the feeds out; put them in strong spring-water and fait for twenty four hours, then drain them in a fieve; mix half a pound of white mustard, two ounces of long-pepper, the same of all-spice, half an ounce of cloves and mace, a good quantity of garlick, and Lorfe-raddish cut in slices, and a quarter of an ounce of Cayenne pepper; fill the feed holes full of this mixture; put a finall skewer through the end, and tie it round with pack thread close to the skewer, put them in a jar, and boil up vinegar with fome of the mixture in it, and pour over the melons. Cover them down close, and let them stand till next day, then green them the same as you do gerkins. You may do large cucumbers the same way. Tie them down close when cold, and keep them for use.

Elder-shoots, in imitation of Bamboo.

TAKE the largest and youngest shoots of elder. which put out in the middle of May, the middle stalks are most tender and biggest; the small ones are notworth doing. Peel off the outward peel or skin, and: lay them in a strong brine of falt and water for one night, then dry them in a cloth, piece by piece. the mean time, make your pickle of half white-wine and half beer vinegar: to each quart of pickle you. must put an ounce of white or red pepper, an ounce of ginger fliced, a littlemace, and a few corns of Jamaica pepper. When the spice has boiled in the pickle, pour it hot upon the shoots, stop them close immediately, and fet the jar two hours before the fire, turning it often. It is as good a way of greening pickles as often boiling. Or you may boil the pickle two or three times, and pour it on boiling hot, just as you please. If you make the pickle of the sugar-vinegar you must let one half be spring-water. You have the receipt for this vinegar in the 19th chapter.

RULES to be observed in PICKLING.

ALWAYS use stone-jars for all forts of pickles that require hot pickle to them. The first charge is the least; for these not only last longer, but keep the pickle better: for vinegar and salt will penetrate through all earthen vessels; stone and glass are the only things to keep pickle in. Be sure never to put your hands into take pickles out, it will soon spoil it. The best method is, to every pot tie a wooden spoon, stall of little holes, to take the pickles out with.

CHAP. XV. OF MAKING CAKES, &c.

To make a Rich Cake.

AKE four pounds of flour dried and fifted, feven's 1 pounds of currants washed and rubbed, fix pounds of the best fresh butter, two pounds of Jordin almonds, blanched, and beaten with orange-flower water, and fack till fine; then take four pounds of eggs, put half the whites away, three pounds of doug ble-refined fugar beaten and fifted, a quarter of an' ounce of mace, the fame of cloves and cinnamon, three large nutmegs, all beaten fine, a little ginger, half a pint of fack, half a pint of right French brandy, fweet-meats to your liking, they must be orange, lemon, and citron. Work your butter to a cream with your hands, before any of your ingredients are in, then put in your sugar, and mix it well together, let your eggs be well beat and strained through a sieve, work in your almonds first, then put in your eggs, · beat them together till they look white and thick; then put in your fack, brandy, and fpices, shake your Hour in by degrees, and when your oven is ready, put in your currants, and sweet-meats as you put in. your hoop. It will take four hours baking in a quick oven. You must keep it beating with your hand all the while you are mixing of it, and when your cur-. rants are well washed and cleaned, let them be kept before the fire, fo that they may go warm into yourcake. This quantity will bake best in two hoops.

To ice a great Cake.

TAKE the whites of twenty four eggs, and a pound of double refined fugar beat and fitted fine; max both together in a deep earthen pan, and with a whitk whilk it well for two or three hours, till it looks white and thick, then with a thin broad board, or bunch of feathers, spread it all over the top and sides of the cake; set it at a proper distance before a good clear

fire, and keep turning it continually for fear of its changing colour; but a cool oven is best, and an hour will harden it. You may persume the icing with what persume you please.

To make a Pound Cake.

TAKE a pound of butter, beat it in an earthen pan with your hand one way, till it is like a fine thick cream; then have ready twelve eggs, but half the whites; beat them well, and beat them up with the butter, a pound of flour beat in it, a pound of fugar, and a few carraways. Beat it all well together for an hour with your hand, or a great wooden spoon, butter a pan and put it in, and then bake it an hour in a quick oven.

For change, you may put in a pound of currants,

clean washed and picked.

To make a cheap Seed-Cake.

YOU must take half a peck of slour, a pound and a half of butter, put it into a sauce-pan with a pint of new milk, set it on the fire, take a pound of sugar, half an ounce of all-spice beat fine, and mix them with the slour. When the butter is melted, pour the milk and butter in the middle of the slour, and work it up like paste. Pour in with the milk half a pint of good ale-yeast, set it before the fire to rise, just before it goes to the oven. Either put in some currants or carraway-seeds, and bake it in a quick oven. Make it into two cakes. They will take an hour and a half baking.

To make a Butter-Cake.

YOU must take a dish of butter, and beat it like cream with your hands, two pounds of sine sugar well beat, three pounds of slour well dried, and mix them in with the butter, twenty-sour eggs, leave out half the whites, and then beat all together for an hour. Just as you are going to put it into the oven, put in a quarter of an ounce of mace, a nutineg beat, a little sack or brandy, and seeds or currants, just as you please.

To make Ginger-Bread Cakes.

TAKE three pounds of flour, one pound of fugar, one pound of butter rubbed in very fine, two ounces of ginger beat fine, a large nutmeg grated, then take a pound of treacle, a quarter of a pint of cream, make them warm together, and make up the bread fliff; roll it out, and make it up into thin cakes, cut them out with a tea-cup, or small glass, or roll them round like nuts, and bake them on tin-plates in a slack oven.

To make a fine Seed or Saffron Cake.

- YOU must take a quarter of a peck of fine flour, a pound and a half of butter, three onnces of carraway-feeds, fix eggs beat well, a quarter of an ounce of cloves and mace beat together very fine, a pennyworth of cinnamon beat, a pound offugar, a pennyworth of rose water, a penny worth of saffron, a pint and a half of yealt, and a quart of milk; mix it all together, lightly with your hands thus: first boil your milk and butter, then skim off the butter, and mix with your flour and a little of the milk, flir the yeast into the rest and strain ir, mix it with the slour, put in your feed and spice, role-water, tincture of faffron, fugar, and eggs, beat it all up well with your hands lightly, and bake it in a hoop or pan, but be fure to butter the pan well. It will take an hour and a half in a quick oven. You may leave out the feed if you choose it, and I think it rather better without it; but that you may do as you like.

To make a rich Seed-Cake called the Nun's Cake.

YOU must take sour-pounds of the finest flour, and three pounds of double-refined sugar beaten and sisted; mix them together, and dry them by the fire till you prepare the other materials. Take sour pounds of butter, beat it with your hand till it is soft like cream; then beat thirty-sive eggs, leave out sixteen whites, strain off your eggs from the threads, and beat them and the butter together till all appears like butter. Put in sour or sive spoonfuls of rose or orange flower water, and beat again; then take your flour and sugar with six ounces of caraway-seeds, and strew them in by degrees, beating it up all the time for two hours

namon or ambergrease as you please; butter your hoop, and let it stand three hours in a moderate oven. You must observe always, in beating of butter, to do it with a cool hand, and beat it always one way in a deep earthen dish.

To make Pepper-Cakes.

•TAKE half a gill of fack, half a quarter of an ounce of whole white-pepper, put it in, and boil it together a quarter of an hour; then take the pepper out, and put in as much double refined fugar as will make it like a paste; then drop it in what shape you please on plates. and let it dry itself.

To make Portugal Cakes.

MIX into a pound of fine flour, a pound of loaffugar beat and fifted, then rub it into a pound of pure fweet butter till it is thick like grated white-bread, then put it to two spoonfuls of rose-water, two of fack, ten eggs, whip them very well with a whisk, then mix it into eight ounces of currants, mixed all well together, butter the tin-pans, fill them but half full, and bake them, if made without currants they will keep half a year; add a pound of almonds blanched, and beat with rose-water, as above, and leave out the flour. These are another fort, and better.

To make a pretty Cake.

TAKE five pounds of flour well dried, one pound of fugar, half an ounce of mace, as much nutmeg: beat your spice very fine, mix the sugar and spice in the flour, take twenty two eggs, leave out six whites, beat them, put a pint of ale-yeast and the eggs in the flour, take two pounds and a half of fresh butter, a pint and a half of cream, set the cream and butter over the fire till the butter is melted, let it stand till it is blood-warm. Before you put it into the flour, set it an hour by the sire to rise; then put it in seven pounds of currants, which must be plumped in half a pint of brandy, and three quarters of a pound of candied peels. It must be an hour and a quarter in the oven. You must put two pounds of chopped

raisins in the flour, and a quarter of a pint of fack. When you put the currants in, bake it in a hoop.

To make Ginger-Bread.

TAKE three quarts of fine flour, two ounces of beaten ginger, a quarter of an ounce of nutmeg, cloves, and mace beat fine, but most of the last; mix all together, three quarters of a pound of fine fugar, two pounds of treacle, fet it over the fire, but do not let it boil; three quarters of a pound of butter melted in the treacle, and some candied lemon and orangepeel cut fine; mix all these together well. An hour will bake it in a quick oven.

To make little fine Cakes.

ONE pound of butter beaten to cream, a pound and a quarter of flour, a pound of fine fugar beat fine, a pound of currants clean washed and picked, fix eggs, two whites left out; beat them fine, mix the flour, sugar, and eggs by degrees into the batter, beat it all well with both hands; either make it into little cakes, or bake it in one.

Another Sort of little Cakes.

A POUND of flour, and half a pound of fugar: beat half a pound of butter with your hand, and mix them well together. Bake it in little cakes.

To make Drop-Biscuits. .

TAKE eight eggs, and one pound of double refined fugar beaten fine, twelve ounces of fine flour well dried, beat your eggs very well, then put in your fugar and beat it, and then your flour by degrees, beat it all very well together without ceasing: your oven must be as hot as for halfpenny bread; then flour some sheets of tin, and drop your biscuits, of what bigness you please, put them into the oven as fast as you can, and when you see them rise, watch them: if they begin to colour, take them out and put in more, and if the first is not enough, put them in again. If they are right done, they will have a white ice on them. You may, if you chuse, put in a few carraways; when they are all-baked, put them

in the oven again to dry, then keep them in a very dry place.

To make common Biscuits.

BEAT up fix eggs, with a spoonful of rose-water and a spoonful of sack; then add a pound of fine powdered sugar, and a pound of slour, mix them into the eggs by degrees, and an ounce of coriander-secds, mix all well together, shape them on white thin paper, or tin molds, in any form you please. Beat the white of an egg, with a seather rub them over, and dust fine sugar over them. Set them in an oven moderately heated, till they rise and come to a good colour, take them out, and when you have done with the oven, if you have no stove to dry them in, put them in the oven again, and let them stand all night to dry.

To make French Biscuits.

HAVING a pair of clean scales ready, in one scale put three new-laid eggs, in the other scale put as much dried slour, an equal weight with the eggs, take out the flour, and as much fine powdered sugar; first beat the whites of the eggs up well with a whisk till they are of a fine froth, then whip in half an ounce of candied lemon-peel cut very thin and fine, and beat well, then by degrees whip in the flour and sugar, then sup in the yolks, and with a spoon temper it well together; then snape your biscuits on sine white paper with your spoon, and throw powdered sugar over them. Bake them in a moderate oven, not too hot, giving them a fine colour on the top. When they are baked, with a sine knife cut them off from the paper, and lay them in boxes for use.

To make Mackeroons.

TAKE a pound of almonds, let them be scalded, blanched, and brown into cold water, then dry them in a cloth, and pound them in a mortar, moisten them with orange-slower water, or the white of an egg, left they turn to oil, afterwards take an equal quantity of fine powder sign, with three or sour whites of eggs, and a little musk, heat all well together, and shape

them on a wafer-paper, with a spoon round. Bake them in a gent le oven on tin plates.

To make Shrewfbury Cakes.

TAKE two pounds of flour, a pound of sugar finely searced, mix them together (take out a quarter of a pound to roll them in); take four eggs beat; four spoonfuls of cream, and two spoonfuls of rose-water; beat them well together, and mix them with the flour into a passe, roll them into thin cakes, and bake them in a quick oven.

To make Madling Cakes.

TO a quarter of a peck of flour, well dried at the fire, add two pounds of mutton fuet tried and strained clear off; when it is a little cool, mix it well with the flour, some falt, and a very little all-spice beat fine; take half a pint of good yeast, and put in half a pint of water, stir it well together, strain it, and mix up your flour, into a paste of moderate stiffines. You must add as much cold water as will make the paste of a right order: make it into cakes about the thickness and bigness of an oat-cake; have ready some currants clean washed and picked, strew some just in the middle of your cakes between your dough, so that none can be seen till the cake is broke. You may leave the currants out, if you do not chuse them.

To make light Wigs.

TAKE a pound and half of flour, and half a pint of milk made warm, mix these together, cover it up, and let it lie by the fire half an hour; then take half a pound of sugar, and half a pound of butter, then work these into a paste, and make it into wigs, with as little flour as possible. Let the oven be pretty quick and they will rise very much. Mind to mix a quarter of a pint of good ale-yeast in milk.

To make very good Wigs.

TAKE a quarter of a peck of the finest flour, rnb it into three quarters of a pound of fresh batter till it is like grated bread, something more than half a pound of su gar, half a nutmey, helf a race of ganger grated, threeegs, yolks and whites beat very well and

put to them half a pint of thick ale-yeast, three or four spoonfuls of sack, make a hole in the slour, and pour in your yeast and eggs, as much milk, just warm, as will make it into a light paste. Let it stand before the fire torise half an hour, then make it into a dozen and a half of wigs, wash them over with eggs just as they so into the oven. In a quick oven half an hour will bake them.

To make Buns.

TAKE two pounds of fine flour, a pint of good ale yeast, put a little sack in the yeast, and three eggs beaten, knead all these together with a little warm milk, a little nutmeg, and a little salt; and lay it before the fire till it rises very light, then knead in a pound of fresh butter, a pound of rough carraway-comsits, and bake them in a quick oven, in what shape you please, on floured paper.

To make little Plum-Cakes.

TAKE two pounds of flour dried in the oven, or at a great fire, and half a pound of fugar finely powdered, four yolks of eggs, two whites, half a pound of butter washed with rose-water, fix spoonfuls of cream warmed, a pound and half of currants unwashed, but picked and rubbed very clean in a cloth; mix all well together, then make them up into cakes, bake them in an oven, almost as hot as for a manchet, and let them stand half an hour till they are coloured on both sides, then take down the oven-lid, and let them stand to soak. You must rub the butter into the flour very well, then the egg and cream, and then the currants.

CHAP. XVI.

OF CHEESECAKES, CREAMS, JELLIES, WHIP-SYLLABUBS, &c.

To make fine Cheefe-Cakes.

AKE a pint of cream, warm it, and put to it five quarts of milk warm from the cow, then put runnet to it, and give it a stir about; and when. it is come, put the curd in a linen bag or cloth, let itdrain well away from the whey, but do not squeeze it much; then put it into a mortar, and break the curd as fine as butter; put to your curd half a pound of fweet almonds blanched and beat exceeding fine, and half a pound of mackeroons beat very fine. If you have no mackeroons, get Naples biscuits; then add to it the yolks of nine eggs beaten, a whole nutmeg grated, two perfumed plums, dissolved in rose, or orange-flower water, half a pound of fine fugar; mix all well together, then melt a pound and quarter of butter, and stir it well in it, and half a pound of currants plumped, to let stand to cool till you useit; then make your puff-paste thus: take a pound of fine flour, wet it with cold water, roll it out, put into it by degrees a pound of fresh butter, and shake a little flour on each coat as you roll it. Make it just as you use it.

You may leave out the currants for change; nor need you put in the perfumed plums, if you diflike them; and for variety, when you make them of mackeroons, put in as much tincture of faffron as will give them a high colour, but no currants. This we call faffron cheefecakes; the other without currants, almond cheefecakes; with currants, fine cheefecakes; with mackeroons, mackeroon cheefecakes.

To make Lemon Cheefecakes.

TAKE the peel of two large lemons, boil it very tender; then pound it well in a mortar, with a quarter of a pound or more of loaf-fugar, the yolks of fix eggs, and a half pound of fresh butter, and a little curd beat sine; pound and mix all together, lay a pussible in your patty-pans, fill them half sull and bake them. Orange cheesecakes are done the same way, only you boil the peel in two or three waters, to take out the bitterness.

A second Sort of Lemon Cheesecakes.

TAKE two large lemons, grate off the peel of both, and squeeze out the juice of one, and add to it half a pound of double-refined sugar, twelve yolks of eggs, eight whites well beaten, then melt half a pound of butter in four or five spoonfuls of cream, then stir it all together, and set it over the fire, stirring it till it begins to be pretty thick; then take it off, and when it is cold, fill your patty-pans little more than half full. Put a paste very thin at the bottom of your patty-pans. Half an hour, with a quick oven, will bake them.

To make Almond Cheefecakes.

TAKE half a pound of Jordan almonds, and lay them in cold water all night; the next morning blanch them into cold water: then take them out, and dry them in a clean cloth, beat them very fine in a little orange flower water, then take fix eggs, leave out four whites, beat them and firain them, then half a pound of white fugar, with a little beaten mace; beat them well together in a marble mortar, take ten ounces of good fresh butter, melt it, a little grated lemon-peel, and put them in the mortar with the other ingredients; mix all well together, and fill your patty-pans.

To make Fairy Butter.

TAKE the yolks of two hard-eggs, and beat them in a marble mortar, with a large spoonful of orange-flower water, and two tea-spoonfuls of fine sugar beat to powder; beat this all together till it is a fine paste

then mix it up with about as much fresh butter out of the churn, and force it through a fine strainer full of little holes into a plate. This is a pretty thing to fet off a table at fupper.

To make Almond Cuftards.

TAKE a pint of cream, blanch and beat a quarter of a pound of almonds fine, with two spoonfuls of rose-water. Sweeten to your palate, beat up the yolks of four eggs, flir all together one way over the fire till it is thick, then pour it out into cups. Or you may bake it in little china cups.

To make baked Cuftards.

ONE pint of cream boiled with mace and cinnamon; when cold, take four eggs, two whites left out, a little rose and orange flower water and sack, nutmeg and fugar to your palate; mix them well together, and bake them in china cups.

To make plain Custards.

TAKE a quart of new milk, sweeten it to your taste, grate in a little nutmeg, beat up eight eggs, leave out half the whites, beat them up well, stir them into the milk, and bake it in china basons, or put them in a deep china dish, have a kettle of water boiling, fet the cup in, let the water come above half away, but do not let it boil too fast for fear of its getting into the cups, and take a hot iron and colour them at the top. You may add a little rose water.

To make Orange-Butter.

TAKE the yolks of ten eggs beat very well, half a pint of Rhenish, fix ounces of fugar, and the juice of three sweet oranges; set them over a gentle fire, ffirring them one way till it is thick. When you take it off, stir in a piece of butter as big as a large walnut.

To make Steeple-Cream.

TAKE five ounces of hartshorn, and two ounces of ivory, and put them in a stone bottle, fill it up with fair water to the neck, put in a small quantity of gum-arabic, and gum-dragon; then tie up the bottle very close, and set it into a pot of water, with

hay at the bottom. Let it stand six hours, then take it out, and let it stand an hour before you open it, lest it sly in your face; then strain it and it will be a strong jelly, then take a pound of blanched almonds, beat them very fine, mix it with a pint of thick cream, and let it stand a little; then strain it out and mix it with a pound of jelly, set it over the fire till it is scalding hot, sweeten it to your taste with double refined sugar, then take it off, put in a little amber, and pour it into small high gallipots, like a sugar-loaf at top; when it is cold, turn them, and lay cold whipt-cream about them in heaps. Be sure it does not boil when the cream is in.

Lemon-Cream.

TAKE five large lemons, pare them as thin as posfible, steep them all night in twenty spoonfuls of spring water, with the juice of the lemons, then strain it through a jelly bag into a filver sauce-pan, if you' have one, the whites of fix eggs beat well, ten ounces of double refined sugar, set over a very slow charcoal fire, stir it all the time one way, skim it, and when it is as hot as you can bear your singers in, pour it into glasses.

A second Lemon-Cream.

TAKE the juice of four large lemons, half a pint of water, a pound of double-refined sugar beaten fine, the whites of seven eggs, and the yolk of one beaten very well, mix all together, strain it, and set it on a gentle fire, stirring it all the while, and skim it clean, put into it the peel of one lemon, when it is very hot, but do not boil, take out the lemon-peel, and pour it into China dishes. You must observe to keep it stirring one way all the time it is over the sire.

Jelly of Gream.

TAKE four ounces of harshorn, put it on in three pints of water, let it boil till it is a stiff jelly, which you will know by taking a little in a spoon to cool; then strain it off, and add to it half a pint of cream, two spoonfuls of rose-water, two spoonfuls of fack, and sweeten it to your taste; then give it a gentle boil,

but keep stirring it all the time, or it will curdle; then take it off, and stir it till it is cold; then put it into broad bottomed cups, let them stand all night, and turn them out in a dish; take half a pint of cream, two spoonfuls of rose-water, and as much sack, sweeten it to your palate, and pour over them.

To make Orange-Cream.

TAKE and pare the rind of a Seville orange very fine, and squeeze the juice of sour oranges; put them into a stew-pan, with half a pint of water, and half a pound of sine sugar, beat the whites of sive eggs, and mix into it, and set them on a slow sire; sir it one way till it grows thick and white, strain it through a gauze, and stir it till cold; then beat the yolks of sive eggs very sine, and put into your pan with the cream; stir it over a gentle sire till it is ready to boil; then put it in a bason, and stir it till it is cold, and then put it in your glasses.

To make Goofeberry-Cream.

TAKE two quarts of goofeberries, put to them as much water as will cover them. feald them, and then run them through a fieve with a fpoon; to a quart of pulp you must have fix eggs well beaten; and when the pulp is hot, put in an ounce of fresh butter, sweeten it to your taste, put in your eggs, and stir them over a gentle fire till they grow thick, then set it by; and when it is almost cold, put into it two spoonfuls of juice of spinach, and a spoonful of orange-shower water or sack; stir it well together, and put it into your bason. When it is cold, serve it to the table.

To make Barley-Cream.

TAKE a small quantity of pearl-barley, boil it in milk and water till it is tender, then strain the liquor from it, put your barley into a quart-of cream, and let it boil a little; then take the whites of five eggs and the yolk of one, beaten with a spoonful of fine flour, and two spoonfuls of orange-flower water; then take the cream off the fire, and mix in the eggs by degrees, and fet it over the fire again to thicken. Sweeten to your taste, pour it into basons, and when it is cold serve it up.

To make Pistachio-Cream.

TAKE half a pound of Pistachio nuts, break them? and take out the kernels; beat them in a mortar with a spoonful of brandy, put them in a stew-pan with a pint of good cream, and the yolks of two eggs beat very fine; stir it gently over a slow fire till it is thick, but be sure it do not boil; then put it into a soupplate; when it is cold, stick some kernels, cut longways, all over it, and send it to table.

Hartshorn Cream.

TAKE four ounces of hartshorn shavings, and boil it in three pints of water till it is reduced to half a pint, and run it through a jelly-bag; put to it a pint of cream and four ounces of fine sugar, and just boil it up; put it into cups or glasses, and let it stand till quite cold. Dip your cups or glasses in scalding water, and turn them out into your dish; slick sliced almonds on then. It is generally eat with white wine and sugar.

To make Almond-Cream.

TAKE a quartrof cream, boil it with a nutmeggrated, a blade or two of mace, a bit of lemon-peel, and sweeten to your taste; then-blanch a quarter of a pound of almonds, beat them very fine, with a spoonful of rose or orange-slower water, take the whites of nine eggs well beat, and strain them to your almonds, beat them together, rub them very well through a coarse hair-sieve; mix all together with your cream, set it on the fire, stir it all one way all the time till it almost boils; pour it into a bowl, and stir it till cold, and then put it in cups or glasses, and send it to table.

To make a fine Cream.

TAKE a quart of cream, sweeten it to your palate, grate a little nutmeg, put in a spoonful of orange-flower-water and rose-water, and two spoonfuls of fack, beat up four eggs, but two whites: stir it all together one way over the fire till it is thick; have cups ready and pour it in.

To make Ratafia Cream.

TAKE fix large laurel-leaves, boil them in a quart of thick cream; when it is boiled throw away the leaves, beat the yolks of five eggs with a little cold cream, and fugar to your taste, then thicken the cream with your eggs, set it over the fire again but do not let it boil; keep it stirring all the while one way, and pour it into china dishes. When it is cold, it is sit for use.

To make Whipt Cream.

TAKE a quart of thick cream, and the whites of eight eggs beat well, with half a pint of fack; mix it together, and sweeten it to your taste, with double-refined sugar. You may persume it if you please, with a little musk or ambergrease tied in a rag, and steeped a little in the cream; whip it up with a whisk, and some lemon peel tied in the middle of the whisk; take the froth with a spoon, and lay it in your glasses or basons. This does well over a fine tart.

To make Whipt-Syllabubs.

TAKE a quart of thick cream, and half a pint of fack, the juice of two Seville oranges or lemons, grate in the peel of two lemons, half a pound of double-refined fugar, pour it into a broad earthen pan, and whisk it well, but first sweeten some red-wine or fack, and fill your glasses as full as you clusse, then as the froth rises take it off with a spoon, and lay it on a fieve to drain, then lay it carefully into your glasses till they are as full as they will hold. Do not make these long before you use them. Many use cyder sweetened, or any wine you please, or lemon, or orange whey made thus; squeeze the juice of a lemon or orange, into a quarter of a pint of milk, when the curd is hard, pour the whey clear off, and sweeten it to your palate. You may colour some with the juice of spinach, some with saffron, and some with cochineal, just as you fancy.

To make Everlasting Syllabubs.

TAKE five half pints of thick cream, half a pint of Rhenish, half a pint of sack, and the juice of two

large Seville oranges; grate in just the yellow rind of three lemons, and a bound of double-refined fugar, well beat and fifted: mix all together with a spoonful of orange-flower water; beat it well together with a whish half an hour, then with a spoon take it off, and lay it on a sieve to drain, then fill your glasses. These will keep above a week, and it is better made the day before. The best way to whip syllabub is, have a fine large chocolate mill, which you must keep on purpole, and a large deep bowl to mill them in. It is both quicker done, and the froth stronger. For the thin that is left at the bottom, have ready fome calf's-foot jelly boiled and chrified, there must be nothing but the calf's-foot boiled to a hard jelly; when cold, take off the fat, clear it with the whites of eggs, run it through a flannel bag, and mix it with the clear, which you faved of the fyllabubs, Sweeten it to your palate, and give it a boil; then pour it into basons, or what you please. When cold turn it out, and it is a fine flummery.

To make Solid Syllabub.

TO a quart of rich cream put a pint of white-wine, the juice of two lemons, the riod of one grated, fweeten it to your taste; mill it with a chocolate mill till it is all of a thickness; then put it in glasses, or a bowl, and set it in a cool place till next day.

To make a Trifle.

COVER the bottom of your dish or bowl with Naples biscuits broke in pieces, mackeroons broke in halves, and rotasia cakes. Just wet them all through with sack, then make a good boiled custard, not too thick, and when cold pour it over it, then put a syllabulo over that. You may garnish it with ratasia cakes, currant jelly, and flowers, and strew different coloured nonparents over it. Note, these are bought at the confessioners.

To make Hartshorn Jelly.

BOIL half a pound of hartshorn in three quarts of water over a gentle fire, till it becomes a jelly. If you take out a little to cool, and it hangs on the

Tpoon, it is enough. Strain it while it is hot, put it in a well tinned fauce-pan, put to it a pint of Rhenish wine, and a quarter of a pound of loaf fugar; beat the whites of four eggs or more to a froth; flir it all together that the whites mix well with the jelly, and pour it in, as if you were cooling it. Let it boil two or three minutes: then put in the juice of three or four lemons; let it boil a minute or two longer. When it is finely curdled and a pure white colour, have ready a swan-skin jelly bag over a china bason, pour in your jelly, and pour back again till it is as clear as rockwater; then fet a very clean china bason, under, have your glaffes as clean as possible, and with a clean spooia fill your glasses. Have ready some thin rind of the lemons, and when you have filled half your glaffes, throw.your peel into your bason; and when the jelly is all run out of the bag, with a clean spoon fill the rest of the glasses, and they will look of a fine amber colour. Now in putting in the ingredients there is no certain rule. You must put in lemon and sugar to your palate. Most people love them fweet; and indeed they are good for nothing unless they are.

Orange Jelly.

TAKE half a pound of harishorn shavings, or sour ounces of isinglass, and boil it in spring-water till it is of a strong jelly; take the juice of three Seville oranges, three lemons, and six China oranges, and the rind of one Seville orange, and one semon pared very thin; put them to your jelly, sweeten it with loaf sugar to your palate; beat up the whites of eight eggs to a froth, and mix well in, then boil it for ten minutes, then run it through a jelly-bag till it is very clear, and put it in moulds till cold, then dip your mould in warm water, and turn it out into a china dish, or a stat glass, and garnish with slowers.

To make Ribband-Jelly.

TAKE out the great bones of four calves feet, put the feet into a pot with ten quarts of water, three ounces of hartshorn, three ounces of singlass, a nutineg quartered, and four blades of mace; then boil this till it comes to two quarts strain it through a flannel bag, let it stand twenty-four hours, then scrape off all the sat from the top very clean, then slice it, put to it the whites of six eggs, beaten to a froth, boil it a little, and strain it through a stannel bag, then run the jelly into little high glasses, run every colour as thick your singer, one colour must be thorough cold before you put another on, and that you put on must be but blood-warm, for fear it mix together. You must colour red with cochineal, green with spinach, yellow with saffron, blue with syrup of violets, white with thick cream, and sometimes the jelly by itself. You may add orange-slower water, or wine and sugar, and lemon, if you please; but this is all fancy.

To make Calve's-Feet Jelly.

BOIL two calve's feet in a gallon of water, till it comes to a quart, then strain it, let it stand till cold, Tkim off all the fat clean, and take the jelly up clean. If there is any fettling in the bottom, leave it; put the jelly into a fauce pan, with a pint of mountainwine, half a pound of loaf fugar, the juice of four large lemons; beat up fix or eight whites of eggs with a whisk, then put them into a sauce-pan, and ftir all together well till it boils. Let it boil a few minutes. Have ready a large flannel bag, pour it in, it will run through thick, pour it in again till it runs clear, then have ready a large china bason, with the lemon-peels cut as thin as possible, let the jeliy run into that bason; and the peels both give it a fine amber colour, and also a flavour; with a clean filver spoon fill vour glasses.

To make Currant Jelly.

STRIP the currants from the stalks, put them in a stone jar, stop it close, set it in a kettle of boiling water, half way the jar, let it boil half an hour, take it out, and strain the juice through a coarse hair-sieve; to a pint of juice put a pound of sugar, set it over a sine clear sire in your preserving-pan or bell-metal skillet; keep stirring it all the time till the sugar is melted, then skim the scum off as sast as it rises. When your jelly is very clear and sine, pour it into

gallipots; when cold, cut white paper just the bigness of the top of the pot, and lay on the jelly, dip those papers in brandy; then cover the top close with white paper, and prick it full of holes; fet it in a dry place, put some into glasses, and paper them.

To make Rasberry-Jam.

TAKE a pint of this currant-jelly, and a quart of rasherries, bruise them well together, set them over a slow fire, keeping them stirring all the time till it boils. Let it boil gently half an hour, and stir it round very often to keep it from sticking, and rub it through a cullender; pour it into your gallipots, paper as you do the currant-jelly, and keep it for use. They will keep for two or three years, and have the sull slavour of the rasherry.

To make Hartshorn Flummery.

BOIL half a pound of the shavings of hartshorn in three pints of water till it comes to a pint, then strain it through a sieve into a bason, and set it by to cool; then set it over the fire, let it just melt, and put to it half a pint of thick cream, scalded and grown cold again, a quarter of a pint of white-wine, and two spoonfuls of orange-slower water; sweeten with sugar, and beat it for an hour and an half, or it will not mix well, nor look well; dip your cups in water before you put in the slummery, or else it will not turn out well. It is best when it stands a day or two before you turn it out. When you serve it up, turn it out of the cups, and slick blanched almonds, cut in long narrow bits, on the top. You may eat them either with wine or cream.

A second Way to make Harthorn Flummery.

TAKE three ounces of hartshorn, and put to it two quarts of spring water, let it summer over the fire six or seven hours, till half the water is confumed, or else put it in a jug, and set it in the oven with houshold bread, then strain it through a sieve, and beat half a pound of almonds very fine, with some orange-slower water in the beating; when they

Q

are beat, mix a little of your jelly with it, and some fine sugar, strain it out, and mixit with your other jelly, stir it together, till it is little more than bloodwarm, then pour it into half-pint basons or disties for the purpose, and fill them up half full. When you use them, turn them out of the diffi, as you do flummery. If it does not come out clean, fet your bason a minute or two in warm water. You may flick almonds in or not, just as you please. Eat it with wine and fugar. Or make your jelly this way; put fix onnces of hartshorn in a glazed jug with a long neck, and put to it three pints of fost water, cover the top of the jug close, and put a weight on it to keep it steady; fet it in a pot or kettle of water twentyfour hours, let it not boil, but be scalding hot; then Arain it.out, and make your jelly.

To make Oatmcal Flummery.

GET some oatmeal, put it into a broad deep pan, then cover it with water, stir it together, and let it stand twelve hours, then pour off that water clear, and put on a good deal of fresh water, shift it again in twelve hours, and so on in twelve more; then pour off the water clear, and strain the oatmeal through a coarse hair sieve, and pour it into a sauce-pan, keeping it stirring all the time with a slick, till it boils, and is very thick; then pour it into dishes; when cold turn it into plates, and eat it with what you please, either wine and sugar, or beer and sugar, or milk. It cats very pretty with cyder and sugar.

You must observe to put a great deal of water to the coatmeal, and when you pour off the last water, pour on just enough such as to stain the oatmeal well. Some let it stand forty eight hours, some three days, shifting the water every twelve hours; but that is as you love it for sweetness or tartness. Gruts once cut do better than oatmeal. Mind to stir it together, when

you put in fresh water.

To make a fine Syllabub from the Cow.

MAKE your syllabub of either cyder or wine, fweeten it pretty sweet, and grate nutmeg in; then

milk the milk into the liquor; when this is done, pour over the top half a pint or a pint of cream, accord-

ing to the quantity of fyllabub you make.

You may make this fyllabub at home, only have new milk; make it as hot as milk from the cow, and out of a tea-pot or any fuch thing pour it in, holding your hand very high, and strew over some currants well washed and picked, and plumped before the fire.

To make a Hedge-Hog.

TAKE two pounds of blanched almonds, beat them well in a mortar, with a little canary and orangeflower water, to keep them from oiling. Make them into stiff paste, then beat in the yolks of twelve eggs, leave out five of the whites, put to it a pint of cream fweetened with fugar, put in half a pound of fweet butter melted, set it on a furnace or slow fire, and keep it constantly stirring, till it is stiff enough to be made in the form of a hedge hog; then flick it full of blanched almonds, flit and fluck up like the briftles of a hedge-hog; then put it into a dish; take a pint of cream and the yolks of four eggs beat up, sweeten with sugar to your palate. Stir them together over a slow fire till it is quite hot; then pour it round the hedge-hog in a dish, and let it stand till it is cold, and ferveit up. Or a rich colf's foot jelly made clear and good, poured into the dish round the hedge-hog; when it is cold it looks pretty, and makes a neat diff; or it looks pretty in the middle of a table for supper.

Tomake French Flummery.

TAKE a quart of cream, and half an ounce of isinglass, beat it fine, and stir it into the cream. Let it boil softly over a flow fire a quarter of an hour, keep it stirring all the time; then take it off, sweeten it to your palate, and put in a spoonful of rose-water, and a spoonful of orange-flower water; strain it, and pour it into a glass or bason, or what you please, and when it is cold turn it out It makes a fine fide-dith.

You may eat it with cream, wine, or what you pleafe. Lay round it baked pears. It both looks very pretty, and eats fine.

A Buttered Tort.

TAKE eight or ten large codlings, and feald them, when cold skin them, take the pulp and beat it as fine as you can with a filver spoon; then mix in the yolks of fix eggs and the whites of four, beat all well together: squeeze in the juice of a Seville orange, and, fhred the rind as fine as possible, with some grated nutmeg and fugar to your talte: melt fome fine fresh -butter, and beat up with it according as it wants, till it is all like a fine thick cream, and then make a fine puff-paste, have a large tin-patty that will just hold it, cover the patty with the paste, and pour in the ingredients. Do not put any cover on, bake it a quarter of an hour, then flip it out of the patty on a dish, and throw fine sugar well beat all over it. It is a very pretty fide-dish for a second course. You may make this of any large apples you pleafe.

Moon-Shine.

FIRST have a piece of tin, made in the shape of a half moon, as deep as a half pint bason, and one in the shape of a large star, and two or three less ones. Boil two calves feet in a gallon of water till it comes to a quart, then strain it off, and when cold skim off the fat, take half the jelly, and sweeten it with sugar to your palate, beat up the whites of four-eggs, fir all together over a flow fire till it boils; then ran it through a flannel bag till clear, put it in a clean faucepan, and take an ounce of sweet almonds blanched and beat very fine in a marble mortar, with two spoonfuls of rose-water, and two of orange flower water; then strain it through a coarse cloth; mix it with the jelly, flir in four large spoonfuls of thick cream, stir it all together till it boils; then have ready the dith you intend it for, lay the tin in the shape of a half-moon in the middle, and the stars round it; lay little weights on the tin to keep them in the places you would have them lie; then pour in the above blanch-manger into the dish, and when it is quite cold take out the tin things, and mix the other half of the jelly with half a pint of good white-wine, and the juice of two or three lemons, with loaf fugar enough to make it fweet, and the whites of eight eggs beat fine; fir it all together over a flow fire till it boils, then run it through a flannel bag till it is quite clear, into a china bafon, and very carefully fill up the places where you took the tin out; let it frand till cold, and fend it to table.

Note. You may for change fill the dish with fine thick almond custard; and when it is cold, fill up the

half-moon and flars with a clear jelly.

The Floating-Island, a pretty Dish for the Middle of a Table at a Second Course, or for Supper.

YOU may take a foun-dish, according to the fize and quantity you would make, but a pretty deep glafs: is best, and set it on a china dish; first take a quart of the thickest cream you can get, make it pretty fweet with fine fugar, pour in a gill of fack, grate the yellow rind of a lemon in, and mill the cream till it is all of a thick froth; then carefully pour the thin. from the froth, into a dish'; take a French roll, or as many as you want, cut it as thin as you can, lay a layer of that as light as possible on the cream, then a layer of currant-jelly, then a very thin layer of roll, and then hartshorn-jelly, then French roll, and over that whip your froth which you faved off the cream very well milled up, and lay at top as high as you can heap it; and as for the rim of the difn, fet it round? with fruit or sweetmeats, according to your fancy. This looks very pretty in the middle of a table withcandles round it, and you may make it of as many different colours as you fancy, and according to what jelies and jams, or fweetmeats you have; or at the bottom of your dish you may put the thickest cream you can get; but that is as you fancy.

CHAP. XVII.

DF MADE-WINES, BREWING, FRENCH BREAD, &c.

To make Raisin Wine.

AKE two hundred of raisins, stalks and all, and put them into a large hog shead, fill it with water, let them steep a fortnight, stirring them every day; then pour off all the liquor, and press the raisins. Put both liquors together in a nice clean vessel that will just hold it, for it must be full; let it stand till it has done hissing, or making the least noise, then stop it close, and let it stand six months. Peg it, and if you find it quite clear rack it off in another vessel; stop it close and let it stand three months longer; then bottle it, and when you use it rack it off into a decanter.

To make Elder Wine:

PICK the elder berries when full ripe, put them into a stone jar, and set them in the oven, or a kettle of boiling water till the jar is hot through; then take them out and strain them through a coarse cloth, wringing the berries, and put the juice into a clean kettle; to every quart of juice put a pound of sine Lisbon sugar, let it boil, and skim it well. When it is clear and sine pour it into a jar; when cold, cover it close, and keep it till you make raisin wine; then when you tun your wine, to every gallon of wine put half a pint of the elder-syrup.

To make Orange-Winc.

TAKE twelve pounds of the best powder sugar, with the whites of eight or ten eggs well beaten, into six gallons of spring-water, and boil three quarters of an hour. When cold, put into it six spoonfuls of yeast, and the juice of twelve lemons, which, being pared, must stand with two pounds of white sugar in a tankard, and in the morning skim off the top, and then put it into the water: then add the juice and rinds of sifty oranges, but not the white parts of

the rinds, and so let it work all together two days and two nights; then add two quarts of Rhenish or white-wine, and put it into your vessel.

To make Orange-Wine with Raisins:

TAKE thirty pounds of new Malaga raisins picked clean, chop them small, take twenty large Seville oranges, ten of them you must pare as thin as for preferving; boil about eight gallons of fost water till a third be consumed, let it cool a little, then put five gallons of it hot upon your raisins and orange peel, Rir it well together, cover it up, and when it is cold let it stand five days, Alrring it once or twice a day; then pass it through a hair sieve, and with a spoon press it as dry as you can, put in a runlet fit for it, and put it to the rind of the other ten oranges, cut as thin as the first; then make a syrup of the juice of twenty oranges, with a pound of white fugar: It must be made the day before you turn it up; stir it well together, and stop it close; let it frand two months to clear, then bottle it up. It will keep three years, and is better for keeping.

To make Elder Flower Wine, very like Frontiniac ...

TAKE fix gallons of spring-water, twelve pounds of white-sugar, fix pounds of raising of the sun chopped. Boil these together one hour, then take the slowers of elder, when they are falling, and rub them off to the quantity of half a peck. When the liquor is cold, put them in, the next day put in the juice of three lemons, and four spoonfuls of good ale yeast. Let it stand covered up two days; then strain it off, and put it in a vessel sit for it. To every gallon of wine put a quart of Rhenish, and put your bunglightly on a sortnight, then stop it down close. Let it stand fix mouths; and if you find it is sine, bottle it off.

To make Goofeherry-Wine:

GATHER vourgoofeberries in dry weather, when'they are half ripe, pick them, and bruife a peck in a tub, with a maltet; then take a horse hair-cloth, and press them as much as possible, without breaking the

feeds. When you have preffed out all the juice, to every gallon of goofeberries put three pounds of fine dry powder fugar, shir it all together, till the fugar is diffolved, then put it in a vessel or cask which must be quite sulf. If ten or twelve gallons, let it stand a fortnight; if a twenty gallon cask, sive weeks. Set it in a cool place, then draw it off from the lees, clear the vessel of the lees, and pour in the clear liquor again. If it be a ten gallon cask, let it stand three months; if a twenty gallon four months, then bottle it off.

To make, Currant-Wine.

GATHER your currants on a fine dry day, when the fruit is full ripe; strip them, put them in a large pan, and bruife them with a wooden pessele. Letthem stand in a pan or sub twenty-four hours to ferment; then run it through a hair-sieve, and do not let your hand touch the liquor. To every gallon of this liquor, put two pounds and a half of white sugar, stir it well together, and put it into your vessel. To every six gallons put in a quart of brandy, and let it stand six weeks. If it is sine, bottle it; if it is not, draw it off as clear as you can, into another vessel, or large bottles; and in a fortnight, bottle it in small bottles.

To make Cherry Wine.

PULL your cherries when full ripe off the stalks, and press them through a sieve. To every gallon of siquor put two pounds of sump sugar beat sine, stir it together, and put it into a vessel; it must be sull: when it has done working and making any noise, stop it close for three months, and bottle it off.

To make Birch Wine.

THE feason for procuring the liquor from the birch-trees is in the beginning of March, while the sap is rising, and before the leaves shoot out; for when the sap is come forward, and the leaves appear, the juice, by being long digested in the bark, grows thick and coloured, which before was thin and clear.

The method of procuring the juice is, by boring hales in the body of the tree, and putting in fossets,

which are commonly made of the branches of elder, the pith being taken out. You may without hurting the tree, if large, tap it in feveral places, four orfive at a time, and by that means fave from a good many trees feveral gallons every day: if you have not enough in one day, the bottles in which it drops must be corked close, and rofined or waxed; however,

make use of it as soon as you can. Take the fap and boil it as long as any four rifes, fkimming, it all the time: to every gallon of liquor put four pounds of good fugar, the thin peel of a lemon, boil it afterwards half an hour, skimming it very well, pour it into a clean tub, and when it is almost cold, fet it to work with yeast spread upon a toast, let it stand five or fix days, stirring it often; then take fuch a calk as will hold the liquor, fire a large match dipped in brimstone, and throw it into the cask, stop it close till the match is extinguished, tun your wine, lay the bung on light till you find it has done working; flop it close and keep it three months, then bottle it off.

To make Quince Wine:

GATHER the quinces when dry and full ripe; take twenty large quinces, wipe them clean with 'a coarfe cloth, and grate them with a large grater or rasp as near the core as you can, but none of the core; boil a gallon of fpring water, throw in your quinces, let it boil foftly about a quarter of an hour; then strain them well into an earthen pan on two pounds of double-refined fugar; pare the peel of two large le-mons, throw in and fqueeze the juice through a fieve, fir it about till it is very cool, then toast a little bit of bread very thin and brown, rub a little yeaft on it, let it stand close covered twenty-four hours, then take out the toast and lemon, put it up in a keg, keep it three months, then bottle it. If you make a twenty gallon cask, let it stand fix months before you bottle it; when you firain your quinces, you are to wring them hard in a coarfe cloth.

To make Couslip or Clary-Wine.

TAKE fix gallons of water, twelve pounds of fugar, the juice of fix lemons, the whites of four eggs heat very well, put all together in a kettle, let it boil half an hour, skim it very well: take a peck of cowstips; if dry ones, half a peck; put them into a tub, with the thin peeling of fix lemons, then pour on the boiling liquor, and flir them about: when almost cold, put in a thin toast baked dry and rubbed with yeast. Let it stand two or three days to work. If you put in before you tun it fix ounces of syrup of citron or lemons, with a quart of Rhenish wine, it will be a great addition; the third day strain it off, and iqueeze the cowflips through a coarse cloth; then strain it through a flanuel bag, and tun it up; lay the bung loofe for two or three days to fee if it works, and if it does not, bung it down tight; let it stand three months, then bottle it.

To make Turnip-Wine.

TAKE a good many turnips, pare, slice, and putthem in a cyder-press, and press out all the juice very well. To every gallon of juice have three pounds of lump-sugar, have a vessel ready, just big enough to hold the juice, put your sugar into a vessel, and also to every gallon of juice half a pint of brandy. Four in the juice, and lay something over the bungfor a week to see if it works. If it does, you must not bung it down till it has done working; then stopit close for three months, and draw it off in anothervessel. When it is sine, bottle it off.

To make Rafberry-Wine.

TAKE some sine rasberries, bruise them with theback of a spoon, then strain them through a stanuelbag into a stone-jar. To each quart of juice put a pound of double-refined sugar, stir it well together, and cover it close; let it stand three days, then pour it off clear. To a quart of juice put two quarts of white-wine, bottle it off; it will be sit to drink in a week. Brandy made thus is a very sine dram, and a much better way than steeping the rasberries.

RULES for BREWING.

CARE must be taken, in the sirst place, to have the malt clean; and after it is ground, it ought to stand sour or sive days.

For strong October, five quarters of malt to three hogsheads, and twenty-sour pounds of hops. This will afterwards make two hogsheads of good keeping

fmall-beer, allowing five pounds of hops to it.

For middling beer, a quarter of malt makes a hogf-head of ale, and one of fmall beer; or it will make three hogfheads of good fmall beer, allowing eight pounds of hops. This will keep all the year. Or it will make twenty gallons of ftrong ale, and two hogfheads of fmall beer that will keep all the year.

If you intend your ale to keep a great while, allow a pound of hops to every bushel; if to keep six months, five pounds to a hogshead, and the softest

and clearest water you can get.

Observe the day before to have all your vessels very clean, and never use your tubs for any other use ex-

cept to make wines.

Let your cask be very clean the day before with boiling water; and if your bung is big enough, scrub them well with a little birch-broom or brush; but if they be very bad, take out the heads, and let them be scrubbed clean with a hand-brush, fand, and fullersearth. Put on the head again, and scald them well, throw into the barrel a piece of unstacked lime, and

stop the bung close.

The first copper of water, when it boils, pour into your mash-tub, and let it be cool enough to see your face in, then put in your malt, and let it be well mashed, have a copper of water boiling in the mean time, and when your malt is well mashed, fill your mashingtub, stir it well again, and cover it over with the sacks. Let it stand three hours, set a broad stillow tub under the cock, let it run very fostly; and if it is thick throw it up again till it runs sine; then throw a handful of hops in the under tub, let the mash run into it, and fill your tubs till all is run off. Have water boiling in

the copper, and lay as much more on as you have occafion for, allowing one third for boiling and wafte. Let that stand an hour, boiling more water to fill the mush-tub for small beer, let the fire down a little, and put it into tubs enough to fill your mash. Let the second mash be run off, and fill your copper with the first wort; put in part of your hops and make it beil quick. About an hour is long enough, when it is half boiled, throw in a handful of falt. Have a clean white wand and dip it into the copper, and if the wort feels clammy it is boiled enough, then flacken your fire, and take off your wort. Have ready a large tub. put two sticks across, and fet your straining basket over the tub on the sticks, and strain your wort through it. Put your other wort on to boil with the rest of the hops; let your mash be covered again with water, and thin your wort that is cooled in as many things as you can; for the thinner it lies, and the quicker it cools the better. When quite cool, put it into the tunning-tub. Throw a handful of falt into every boil. When the mash, has stood an hour, draw it off, then fill your mash with cold water, take off the wort in the copperand order it as before. When cool, add to it the first in the tub; so foon as you empty, one copper; fill the other, so boil your small-beer well. Let the last mash run off, and when both are boiled with fresh hops, order them as the two first boilings, when cool empty. the mash tub, and put the small-beer to work there. When cool enough work it, fet a wooden bowl full of yeast in the beer, and it will work over, with a little of the beer in the boil. Stir your tun up every twelvehours, let it stand two days, then turn it, taking off the yeast. Fill your vessels sull, and save some to fill vour barrels, let it stand till it has done working, then lay on your bung lightly for a fortnight, after that stop it as close as you can. Mind you have a vent-peg at the top of the vessel, in warm weather, open it, and it your drink hiffes, as it often will, loofen till it has done, then stop it close again. If you can boil your ale in one boiling it is best, if your copper will allow of it; if not, boil it as conveniency ferves.

When you come to draw your beer, and find it is, not fine, draw off a gallon, and fet it on the fire, with two ounces of ifinglass cut finall and beat. Dissolve it in the beer over the fire, when it is all melted, let, it stands till it is cold, and pour it in at the bung, which must lie loose on till it has done fermenting, then stop it close for a month.

Take great care your casks are not musty, or have any ill taste; if they have, it is a hard thing to sweet-

en them.

You are to wash your casks with cold water before you feald them, and they should lie a day or two soaking, and clean them well, then scald them.

The best Thing for Rope.

MIX two handfuls of bean-flour, and one handful of falt, throw this into a kilderkin of beer, do not flop it close till it has done fermenting, then let it fland a month, and draw it off, but sometimes nothing will cure it:

When a Barrel of Beer has turned Sour.

TO a kilderkin of beer throw in at the bung, a quart of oat-meal, lay the bung on loose two or three days, then stop it down close, and let it stand a month. Some throw in a piece of chalk as big as a turkey's egg, and when it has done working stop it close for a month, then tap it.

BAKING:

To make White-Bread after the London Way

TAKE a bushel of the finest flour well dressed, putit in the kneading trough at one end, take a gallon of
water (which we call liquor) and some yeast, stir it
into the liquor till it looks of a good brown colour and
begins to curdle, strain and mix it with your flour till
it is about the thickness of a feed-cake; then cover it
with the lid of the trough, and let it stand three hours,
and as soon as you see it begin to fall, take a gallon
more of liquor, weigh three quarters of a pound of
falt, and with your hand mix it well with the water,
strain it, and with the liquor make your dough of a

moderate thickness, fit to make up into loaves, therecover it again with the lid, and let it stand three hours more. In the mean time, put the wood into the oven and heat it. It will take two hours heating. Whenyour spunge has stood its proper time, clear the oven, and begin to make your bread. Set it in the oven, and close it up, and three hours will bake it. When once it is in, you must not open the oven till the bread is baked; and observe in summer that your water be milk-warm, and in winter as hot as you can bear your fingers in it.

Note. As to the quantity of liquor your dough will take, experience will teach you in two or three times making, for all flour does not want the fame quantity of liquor; and if you make any quantity it

will raife up the lid and run over.

To make French Bread.

TAKE three quarts of water, and one of milk, in . winterscalding hot, in summer a littlemore than milkwarm. Season it well with falt, then take a pint and : a half of good ale-yeast not bitter, lay it in a gallon : of water the night before, pour it off the water, stir in your yeast into the milk and water, then with your hand break in a little more than a quarter of a pound of butter, work it well till it is dissolved, then beat up . two eggs in a bason, and stir them in, have about a peck and a half of flour, mix it with your liquor; in winter make your dough pretty stiff, in fummer more flack, fo that you may use a little more or less flour, according to the stiffness of your dough; mix it well, but the less you work the better. Make it into rolls, and have a very quick oven. When they have lain about a quarter of an hour turn them on the other fide, let them lie about a quarter longer, take them out and chipall your French bread with a knife, which is better than rasping it, and make it look spungy and of a fine yellow, whereas the rasping takes off all that fine colour, and makes it look two fmooth You maft. ffir your liquor into the flour as you do for pie-crust. After your dough is made cover it with a cloth, and let it lie to rife while the oven is heating.

To make Muffins and Oat-Cakes.

TO a bushel of Hertfordshire white slour, take apint and a half of good ale-yeast, from pale-malt, if you can get it, because it is whitest, let the veast lie in water all night, the next day pour off the water clear, make two gallons of water just milk-warm, not to scald your yeast, and two ounces of falt; mix your water, yeast, and falt well together for about a quarter of an hour, then strain it and mix up your doughras light as possible, and let it lie in your trough an hourto rise, then with your hand roll it, and pull it into little pieces-about as big as a large walnut, roll them with your hand like a ball, lay them on your table,. and as fast as you do them lay a piece of flannel over tilem, and be fure to keep your dough covered with flannel; and when you have rolled out all your dough. begin to bake the first, and by that time they will be spread out in the right form; lay them on your iron; as one fide begins to change colour turn to the other, take great care they do not burn, or be too much difcoloured, but that you will be a judge of in two or three makings. Take care the middle of the iron is not too hot, as it is apt to be : but then you may but a brick-bat or two in the middle of the fire to flacken the heat: The thing you bake on must be made thus :

Build a place as if you were going to fet a copper, and in the stead of a copper, a piece of iron all over the top fixed in form just the same as the bottom of: an iron pot, and make your fire underneath with coal as in a copper.. Observe, mustins are made the same. way, only this, when you pull them to pieces roll. them in a good deal of flour, and with a rolling-pin. roll them thin, cover them with a pièce of flannel. and they will rife to a proper thickness, and if you find them too big or too little, you must roll dough accordingly. These must not be the least discoloured. When you eat them, toall them crisp on both sides, then with your hand pull them open, and they will be like a honey-comb, lay in as much butter as you intend to use, then clap them together again, and set it by the When you think the butter is melted turn them, that both sides may be buttered alike, but do not touch

them with a knife, either to spread or cut them open, if you do they will be as heavy as lead, only when they are buttered and done, you may cut them across with a knife.

Note, Some flour will foak, up a quart or three pints more water than other flour, then you must add more water, or shake in more flour in making up, for the dough must be as light as possible.

A Receipt for making Bread without Barm by the help of a Leaven.

TAKE a lump of dough about two pounds of your last making, which has been raised by barm, keep it by you in a wooden veffel, and cover it well with flour. This is your leaven, then the night before you intend to bake, put the faid leaven to a peck of flour, and work them well together with warm water. Let it lie in a dry wooden vessel, well covered with a linen cloth: and a blanket; and keep it in a warm place. This dough kept warm will rife again next morning, and will be fufficient to mix with two or three buffiels of flour, being worked up with warm water, and a little falt. When it is well worked up, and thoroughly mixed with all the flour, let it be well covered with the linen and blanket, until you find it rife, then knead it well, and work it up into bricks or loaves, making the loaves broad, and not fo thick and high as is frequently done, by which means the bread will be better baked. Then bake your bread.

Always keep by you two or more pounds of the dough of your last baking well covered with flour, to make leaven to ferve from one baking day to another; the more leaven is put to the flour, the lighter and spungier the bread will be. The fresher the leaven, the

bread will be the less four.

From the Dublin Society.

A Method to preferve a Large Stock of Yeaft, which will keep and be of use for several Months either to make Bread or Cakes.

WHEN you have yeast in plenty, take a quantity of it, flir and work it well with a whifk until it becomes liquid and thin, then get a large wooden I lat-

ter, cooler, or tub, clean and dry, and with a fost brush lay a thin layer of the yeast on the tub, and turn the mouth downwards that no dust may fall upon it but so that the air may get under to dry it. When that coat is very dry, then lay on another till you have a fufficient quantity, even two or three inches thick, to ferve for feveral months, always taking care the yeast in the tub be very dry before you lay more on: When you have occasion to use this yeast cut a piece off, and lay it in warm water; stir it together, and it will be fit for use. If it is for brewing, take a large handful of birch tied together, and dip it into the yeast and hang it up to dry; take great care no dust comes to it, and fo you may do as many as you pleafe. When your beer is fit to fet to work, throw in one of these, and it will make it work as well as if you had fresh yeast.

You must whip it about in the wort, and then let it lie; when the vat works well, take out the broom, and dry it again, and it will do for the next brewing.

Note. In the building of your oven for baking, observe you make it round, low roofed, and a little mouth; then it will take lefs fire, and keep in the heat better than a long oven and high roofed, and will bake the bread better.

H A P. XVIII.

JARRING CHERRIES, and PRESERVES, &c.

To jar Cherries Lady North's Way.

AKE twelve pounds of cherries, stone them, put them in your preserving pan, with three pounds of double-refined fugar and a quart of water; then fet them on the fire till they are scalding hot, take them off a little while, and fet on the fire again. Boil them till they are tender, then sprinkle them with half a pound of double refined fugar pounded, and tking

them clean. Put them all together in a China bowl, let them stand in a fyrup three days; drain them through a fieve, take them out one by one, with the holes downwards on a wicker fieve, then set them in a stove to dry, and as they dry turn them upon clean seeves. When they are dry enough, put a clean white sheet of paper in a preserving pan, then put all the cherries in with another clean white sheet of paper on the top of them; cover them close with a clo h, and set them over a cool fire till they sweat. Take them off the fire, then let them stand till they are cold, and put them in boxes or jars to keep.

To dry Cherries.

TO four pounds of cherries put one pound of sugar, and just put as much water to the sugar as will wet it; when it is melted, make it boil; stone your cherries, put them in, and make them boil; skim them two or three times, take them off, and let them stand in the syrup two or three days, then boil your syrup and put to them again, but do not boil your cherries any more. Let them stand three or four days longer, then take them out, lay them in sieves to dry, and lay them in the sun, or in a slow oven to dry; when dry, lay them in rows in papers, and so a row of cherries; and a row of white paper in boxes.

- To preserve Cherries with the Leaves and Stalks green.

FIRS I dip the stalks and leaves in the best vinegar boiling hot, stick the sprig upright in a sieve till they are dry; in the mean time boil some double-refined sugar to syrup, and dip the cherries, stalks and leaves, in the syrup, and just let them scald; lay them on a sieve, and boil the sugar to a candy height, then dip the cherries, stalks, leaves, and all; then stick the branches in sieves, and dry them as you do other sweetmeats. They look very pretty at candle light in a dessert.

To make Orange Marmalade.

TAKE the clearest Seville oranges, and cut them in two; take out all the pulp and juice into a pan, and pick all the skins and seeds out; boil the rinds in hard

water till they are quite tender, and change the water three times while they are boiling, and then pound them in a mortar, and put in the juice and pulp; put them in a preferving pan, with double their weight of loaf-fugar, fet it over a flow fire, boil it gently forty minutes, put it into pots. Cover it with brandypaper and tie it down close.

To make White Marmalade.

PARE and core the quinces as fast as you can, then take to a pound of quinces (being cut to pieces, less than half quarters) three quarters of a pound of double-refined sugar beat small, then throw half the sugar on the raw quinces, set it on a slow fire till the sugar is melted, and the quinces are tender; then put in the rest of the sugar, and boil it up as sast as you can. When it is almost enough, put in some jelly and boil it apace; then put it up, and when it is quite cold, cover it with white paper.

To make Red Marmalade.

TAKE full ripe quinces, pare and cut them in quarters, and core them; put them in a fauce pan, cover with the parings, fill the fauce-pan nearly full of springwater, cover it close, and stew them gently till they are quite soft, and a deep pink colour; then pick out the quinces from the parings, and beat them to a pulp in a mortar; take their weight in loaf-sugar, put in as much of the water they were boiled in as will dissolve it, and boil and skim it well; put in your quinces and boil them gently three quarters of an hour; keep stirring them all the time, or it will stick to the pan and burn; put it into slat pots, and when cold tie it down close.

To preserve Oranges whole.

TAKE the best Bermudas or Sevilleoranges you can get, and pare them with a pen knife very thin, and lay your oranges in water three or four days, shifting them every day; then put them in a kettle with fair water, and put a board on them to keep them down in the water, and have a skillet on the sire with water, that may be ready to supply the kettle with boiling

water; as it wastes it must be filled up three or four times, while the oranges are doing, for they will take up seven or eight hours boiling; they must be boiled till a white straw will run through them, then take them out, and scoop the seeds out of them, very carefully, by making a little hole in the top, and weighthem. To every pound of oranges put a pound and three quarters of double refined tugar, beat well and sisted through a clean lawn sieve, fill your oranges with sugar, and strew some on them. Let them lie a

little while, and make your jelly thus.

Take two dozen of pippins or John-apples, and flice-them into water, and when they are boiled tender frainthe liquor from the pulp, and to every pound of oranges you must have a pint and a half of this liquor and put to it three quarters of the sugar you lest in filling the oranges, set it on the fire, and let it boil, skim it well, and put it into a clean earthen pan till its is cold, then put it into your skillet; put in your oranges; with a small bodkin job your oranges as they are boiling to let the syrup into them, strew on the rest of your sugar whilst they are boiling, and when they look clear take them up and put them in your glasses, put one in a glass just fit for them, and boil the syrup till it is almost a jelly, then fill up your glasses. When they are cold paper them up, and keep them in a dryplace.

Or thus: Cut a hole out of the stalk end of your orange, as big as a fixpence, scoop out all the pulp very clean, tie them fingly in muslin, and lay them two days in fpring-water; change the water twice a day, and boil them in the muslin till tender; le careful you keep them covered with water, weigh the oranges before you focop them: to every pound add two pounds of double-refined fugar, and a pint of water; boil the fugar and water with the orange juice to a fyrup, skim it well, let it stand till it is cold, take the oranges out of the muttin, and put them in, and boil them till they are quite clear, and put them by till cold; then pare and core some green pippins, and boil them in water till it is very strong of the pippin; do not ffir them, put them down gently with the back of a spoon, and strain the liquor. through a jelly-bag, till it is clear. Put to every pint of liquor a pound of double-refined sugar, and the juice of a lemon, strained as clear as you can; boil it to a strong jelly; drain the oranges out of your syrup, and put them in glass or white stone jars, of the size of the orange, and pour the jelly on them. Cover them with brandy papers, and tie them over with a bladder. You may do lemons in the same manner.

Quinces whole.

TAKE your quinces and pare them; cut them in quarters, or leave them whole, which you pleafe. Put them into a fauce-pan, and cover them with hard water; lay your parings over them, to keep them under water; cover your fauce-pan close, that no steam can come out; set them over a flow fire till they are soft and a fine pink colour; then let them stand till cold. Make a syrup of double-refined sugar, with as much water as will wet it; boil and skim it well. Put in your quinces, let them boil ten minutes; take them off, and let them stand three hours; then boil them till the syrup is thick, and the quinces clear; then put them in deep jars, and when cold put brandy paper over them, and tie them down close.

To make Conserve of Red Roses, or any other Flowers.

TAKE rose-buds, or any other flowers, and pick them; cut off the white part from the red, and put the red flowers, and fift them through a sieve, to take out the seeds; then weigh them, and to every pound of flowers take two pounds and a half of loaf sugar; beat the flowers pretty sine in a stone mortar, then by degrees put the sugar to them, and beat it very well, till it is well incorporated together; then put it into gallipots, tie it over with paper, over that a leather, and it will keep seven years.

To make Conferve of Hips.

GATHER hips before they grow foft, cut off the heads and stalks, slit them in halves, take out all the feeds and white that is in them very clean, then put them in an earthen pan, and stir them every day, or they will grow mouldy. Let them stand till they

are fost enought to rub them through a coarse hairsieve; as the pulp comes take it off the sieve; they
are a dry berry, and will require pains to rub them
through. Then add its weight in sugar, mix them
well together without boiling, and keep it in deep
gallipots for use.

To make Syrup of Roses

INFUSE three pounds of damask rose-leaves in a gallon of warm water, in a well-glazed earthen pot, with a narrow mouth, for eight hours, which stop so close that none of the virtue may exhale. When they have insused so long, heat the water again, squeeze them out, and put in three pounds more of rose-leaves to insuse, for eight hours more; then press them out very hard; then to every quart of this insussion add sour pounds of sine sugar, and boil it to a syrup.

To make Syrup of Citron.

PARE and flice your citrons thin, lay them in a bason, with layers of fine sugar. The next day pour off the siquor into a glass, skim it, and clarify it over a gentle fire.

To make Syrup of Clove Giliforvers.

CLIP your gilliflowers, sprinkle them with fair water, put them into an earthen pot, stop it up very close, set it in a kettle of water, and let it boil for two hours; then strain out the juice, put it into a skillet, set it on the fire, keep it stirring till the sugar is all melted, do not let it boil; then set it by to cool, and put it into bottles.

To make Syrup of Peach-Bioffoms.

INFUSE peach-blossoms in hot water, as much as will handsomely cover them. Let them stand in balneo, or in fand, for twenty-four hours covered close; then strain the slowers from the liquor and put in fresh slowers. Let them stand to insuse as before, then strain them out, and to the liquor put fresh peach blossoms the third time, and, if you please, a sourch time. Then to every pound of your insusion add two pounds

of double-refined fugar; and fetting it in fand, or balneo, make a fyrup, which keep for use.

To make Syrup of Quinces.

ces should check the boiling of the sugar too much, give the syrup some bottles, and when cold, put it into the bottles.

To preserve Apricots.

TAKE your apricots, stone and pare them thin, and take their weight in double-refined sugar, beaten and sisted; put your apricots in a silver cup or tankard, cover them over with sugar, and let them stand so all night. The next day put them in a preserving pan, set them on a gentle fire, and let them simmer a little while, then let them boil till tender and clear, taking them off sometimes to turn and skim. Keep them under the liquoras they are doing, and with a small clean bodkin, or great needle, job them, that the syrup may penetrate into them. When they are enough, take them up, and put them in glasses. Boil and skim your syrup; and when it is cold put in your apricots. Put brandy paper over, and tie them close.

To preserve Damsons whole.

YOU must take some damsons and cut them in pieces, put them in a skillet over the fire, with as much water as will cover the n. When they are boiled, and the liquor pretty strong, strain it out. Add for every pound of the damsons wiped clean, a pound of single-refined sugar, put the third part of your sugar into the liquor, set it over the sire, and when it simmers, put in the damsons. Let them have one good boil, and take them off for half an hour, covered up close; then set them on again, and let them simmer over the sire after turning them; then take them out and put them in a bason, strew all the sugar that was lest on them,

and pour the hot liquor over them. Cover them up, and let them stand till next day, then boil them up again till they are enough. Take them up, and put them in pots; boil the liquor till it jellies, and pour it on them when it is almost cold; so paper them up.

To candy any Sort of Flowers.

TAKE the best treble refined sugar, break it into humps, and dip it piece by piece into water, put them into a vessel of silver, and melt them over the sire; when it just boils, strain it, and set it on the sire again and let it boil till it draws in hairs, which you may perceive by holding up your spoon, then put in the slowers, and set them in cups or glasses. When it is of a hard candy, break it in lumps, and lay it as high as you please. Dry it in a stove, or in the sun, and it will look like sugar-candy.

To preserve Gooseberries whole without stoning.

TAKE the largest preserving gooseberries, and pick off the black eye, but not the stalk, then fet them over the fire on a pot of water to feald, cover them very close, but not boil or break, and when they are tender take them up intocold water, then take a pound and a half of double-refined fugar, to a pound of goofeberries, and clarify the fugar with water, a pint to a pound of fugar, and when your fyrup is cold, put the gooseberries fingle in your preserving pan, put the " furup to them and fet them on a gentie fire, let them boil, but not too fast, lest they break, and when they have boiled, and you perceive that the fugar has entered them, take them off, cover them with white paper, and fet them by till the next day. Then take them out of the fyrup, and boil the fyrup till it begins to be ropy, skim it, and put it to them again, then fet them on a gentle fire, and let them fimmer gently, till you perceive the fyrup will tope, then take them off, fet them by till they are cold, cover them with paper, then boil some gooseberries in fair water, and when the liquor is strong enough, strain it out. Let it stand to settle, and to every pint take a pound of double-refined fugar, then make a jelly of it, put the gooseberries in glasses when they are cold; cover them with the jelly the next day, paper them wet, and then half dry the paper that goes in the infide, it closes down better, and then put white paper over the glass. Set in your stove, or a dry place.

To preferve White Walnuts.

FIRST pare your walnuts till the white appears, and nothing else. You must be very careful in the doing of them, that they do not turn black, and as fast as you do them, throw them into salt and water, and let them lie till your fugar is ready. Take three pounds of good loaf-fugar, put it into your preferving-pan, set it over a charcoal fire, and put as much water as will just wet the fugar. Let it boil, then have ready ten or a dozen whites of eggs strained and beat up to froth; cover your fugar with froth as it boils and skim it; then boil it, and skim it till it is as clear as crystal, then throw in your walnuts; just give them a boil till they are tender, then take them out, and day them in a diffi to cool; when cool put them in your preferving pan, and when the fugar is as warm as milk, pour it over them; when quite cold paper them down.

Thus clear your fugar for all preserves, apricots,

peaches, gooseberries, currants, &c.

To preserve Walnuts green.

WIPE them very clean, and lay them in strong salt and water twenty sour hours; then take them out, and wipe them very clean, have ready a skillet of water boiling, throw them in, let them boil a minute, and take them out. Lay them on a coarse cloth, and boil your sugar as above; then just give your walnuts a scald in the sugar, take them up, and lay them to cool. Put them in your preserving pot, and pour on your syrup as above.

To preserve the large Green Plums.

FIRST dip the stalks and leaves in boiling vinegar; when they are dry, have your fyrup ready, and first give them a scald, and very carefully with a pin take off the skin: boil your sugar to a candy height, and dip in your plums, hang them by the stalk to dry and they will look finely transparent, and by hanging

R

that way to dry, will have a clear drop at the top. You must take great care to clear your sugar nicely.

To preserve Peaches.

TAKE the largest peaches you can get, not over ripe, rub off the lint with a cloth, and run them down the seam with a pin tkin deep; cover them with French brandy, tie a bladder over them, and let them stand a week. Make a strong syrup, and boil and skim it well; take the peaches out of the brandy, and put them in and boil them till they look clear; then take them out, and put them in glasses, mix the syrup with the brandy, and when cold pour it over your peaches. Tie them close down with a bladder and leather over it.

To make Quince Cakes.

YOU must let a pint of the syrup of quinces, with a quart or two of rasberries, be boiled and clarified over a clear gentle fire, taking care that it be well skimmed from time to time; then add a pound and a half of sugar, cause as much more to be brought to a candy height, and poured in hot. Let the whole be continually stirred about till it is almost cold, then spread it on plates, and cut it out into cakes.

CHAP. XIX.

To make Anchovies, Vermicelli, Catchup, Vinegar; and to keep Artichokes, French Beans, &c.

To make Anchovies.

a quarter of a pound of bay-falt, four pounds of falt-petre, two ounces of fal-prunella, two penny-worth of cochineal; pound all in a mortar, put them into a flone-pot, a row of fprats, a layer of your compound, and so on to the top alternately. Press them

hard down, cover them close, let them stand fix months, and they will be fit for use. Observe that your sprats be very fresh, and do not wash or wipe them, but just take them as they come out of the water.

To pickle Smelts, where you have plenty.

TAKE a quarter of a peck of fmelts, half an ounce of pepper, half an ounce of nutmeg, a quarter of an ounce of mace, half an ounce of falt petre, a quarter of a pound of common falt, beat all very fine, wash and clean the smelts, gut them, then lay them in rows in a jar, and between every layer of finelts strew the seasoning with four or five bay-leaves, then boil red wine, and pour over them enough to cover them. Cover them with a plate, and when cold tie them down close. They exceed anchovies.

To make Vermicelli.

MIX yolks of eggs and flour together in a pretty fiiff paste, so as you can work it up cleverly, and roll it as thin as it is possible to roll the paste. Let it dry in the fun; when it is quite dry, with a very fliarp. knife cut it as thin as possible, and keep it in a dry. place. It will run up like little worms, as vermicelli does; though the best way is to run it through a coarse sieve, whilst the paste is soft. If you want some to be made in haste, dry it by the fire, and cut it small. It will dry by the fire in a quarter of an hour. This far exceeds what comes from abroad, being fresher.

To make Catchup.

TAKE the largest slaps of mushrooms gathered dry, and bruife them; put some at the bottom of an earthen pan; strew some salt over, then mushrooms, then falt, till you have done. Put in half an ounce of cloves and mace, and the like of all-spice. Let them stand fix days, ftir them up every day, then fend them to the oven, and bake them gently for four hours. Take them out, and strain the liquor through a cloth, or fine fieve. To every gallon of liquor add a quart of red wine. If not falt enough, add a little more, a race or two of ginger cut small, boil it till one quart

R 2

is wasted: strain it into a pan, and let it be cold. Pour it from the settling; bottle it, and cork it tight.

Another Way to make Catchup.

TAKE the large flaps, and falt them as above; boil the liquor, stran it through a little flannel bag; to a quart of that liquor put a quart of stale beer, a large stick of horse-radish cut in little slips, sive or six bay-leaves, an onion stuck with twenty or thirty cloves, a quarter of an ounce of mace, a quarter of an ounce of nutmegs beat, a quarter of an ounce of black and white pepper, a quarter of an ounce of all-spice, and four or sive races of ginger. Cover it close, and let it simmer very softly till about one third is wasted; then strain it through a slannel bag; when it is cold bottle it in pint bottles, cork it close, and it will keep a great while. The other receipt you have in the chapter for Sea.

Artichokes to keep all the Year.

BOIL as many artichokes as you intend to keep; boil fem fo Wjust the leaves will come out; then pull off the leaves and choke, cut them from the firings, lay them on a tin-plate, and put them in an oven where tarts are drawn; let them stand till the oven is heated again, take them out before the wood is put in, and set them in again, after the tarts are drawn; fo do till they are as dry as a board, then put them in a paper bag, and hang them in a dry place. You thould lay them in warm water, three or four hours before you use them, shifting the water often. Let the last water be boiling hot. They will be very tender, and eat as fine as fresh ones. You need not dry all your bottoms at once, as the leaves are good to eat. fo boil a dozen at a time, and fave the bottoms for this use.

To keep French Beans all the Year.

TAKE fine young beans, gather them on a very fine day, have a large stone jat ready, clean and dry, lay a layer of salt at the bottom, and then a layer of beans, then salt, and then beans, and so on till the

jar is full; cover them with fult, tie a coarse cloth over them, and a board on that, and then a weight to keep it close from all air; set them in a dry cellar, and when you use them cover them close again; wash them you took out very clean, and let them lie in soft water twenty four hours, shifting the water often; when you boil them do not put any salt in the water. The best way of dressing them is, boil them with just the white heart of a small cabbage, then drain them, chop the cabbage, and put both into a sauce-pan with a piece of butter as big as an egg, rolled in slour, shake a little pepper, and put in a quarter of a pint of good gravy, let them sew ten minutes, and then dish them up for a side-dish. A pint of beans to the cabbage. You may do more or less, just as you please.

To-keep Green Peas till Christmas.

TAKE fine young peas, shell them, throw them into boiling water with some falt in it, let them boil five or fix minutes, throw them into a cullender to drain; then lay a cloth four or five times double on a table, and spread them on; dry them very well, and have your bottles ready, fill them and cover them with mutton-fat dried; when it is a little cool, fill the necks almost to the top, cork them, tie a bladder and a lath over them, and fet them in a cool dry place. When you use them, boil your water, put in a little salt, forne fugar, and a piece of butter; when they are boiled enough, throw them into a fieve to drain; then put them into a fauce pan, with a good piece of buter, keep shaking it round all the time till the butter is melted, then turn them into a dish, and fend them to table.

Another Way to preserve Green Peas.

GATHER your peas on a very dry day, when they are neither old, nor too young, shell them and have ready some quart bottles with little mouths, being well dried; fill the bottles and cork them well, have ready a piphin of rosin melted, into which dip the necks of the bottles, and set them in a very dry place that is cool.

To keep Green Goofeberries till Christmas.

PICK your large green gooseberries on a dry day, have ready your bottles clean and dry, fill the bottles and cork them, fet them in a kettle of water up to the neck, let the water boil very fostly till you find the gooseberries are coddled, take them out and put in the rest of the bottles till all are done; then have ready some rosin melted in a pipkin, dip the necks of the bottles in, and that will keep all air from coming at the cork, keep them in a cold dry place where no damp is, and they will bake as red as a cherry. You may keep them without scalding, but then the skims will not be so tender, nor bake so since.

To keep Red Goofeberries.

PICK them when full ripe; to each quart of goofeberries put a quarter of a pound of Lisbon sugar, and to each quarter of a pound of sugar put a quarter of a pint of water; let it boil, then put in your goofeberries, and let them boil softly two or three minutes, then pour them into little stone jars; when cold cover them up, and keep them for use; they make sine pies, with little trouble. You may press them through a cullender; to a quart of pulp put half a pound of sine Lisbon sugar, keep stirring over the sire till both be well mixed and boiled, and pour it into a stonejar: when cold cover it with white paper, and it makes, very pretty tarts or puss.

To keep Walnuts all the Year.

TAKE a large jar, a layer of fea-fand at the bottom, then a layer of walnuts, then fand, then the nuts, and fo on till the juris full; and be fure they donot touch each other in any of the layers. When you would use them, lay them in warm water for an hour, shift the water as it cools; then rub them dry, and they will peel well and eat sweet. I emons will keep thus covered better than any other way.

Another Way to keep Lemms.

TAKE the fine large fruit that are quite found and good, and take a fine packthread about a quarter of a yard long, run it through the hard nib at the end of

the lemon; then tie the string together, and hang it on a little hook in an airy dry place; so do as many as you please, but be sure they do not touch one another, nor any thing else, but hang as high as you can. Thus you may keep pears, &c. only tying the string to the stalk.

To keep White Bullice, Pear-Plums, or Damfons, Sc. for Tarts or Pies.

GATHER them when full grown, and just as they, begin to turn. Fick all the largest out, fave twothirds of the fruit, the other third put as much water to as you think will cover the rest. Let them boil and fkim them; when the fruit is boiled very fost, then strain it through a coarse sieve; and to every quart of this liquor put a pound and a half of fugar, boil it and skim it very well; then throw in your - fruit, just give them a scald; take them off the fire, and when cold put them into bottles with wide mouths; gour your fyrup over them, lay a piece of white paper over them, and cover them with oil. Be fure to take the oil well off when you use them, and do not put them in larger bottles than you think you shall make use of at a time, because all those forts of fruits fpoil with the air.

To make Vinegar.

TO every gallon of water put a pound of coarse Lisbon fugar, let it boil, and keep skimming it aslong as the scum rifes; then pour it into tubs, and when it is as cold as beer to work, toaft a good toaft, and rub it over with yeast. Let it work twenty-four hours; then have ready a vessel-iron-hooped, and well-painted. fixed in a place where the fun has full power, and fix it so as not to have any occasion to move it. When you draw it off, then fill your vessels, lay atile on the bung to keep the dust out. Make it in March, and it will be fit to use in June or July. Draw it off into little stone bottles the latter end of June or beginning of July, let it stand till you want to use it, and it will never foul any more; but when you go to draw it off, and you find it not four enough, let it stand a month longer before you draw it off. For pickles to

R 4

go abroad use this vinegar alone; but in England you will be obliged when you pickle, to put one half cold spring-water to it, and then it will be full four with this vinegar. You need not boil unless you please, for almost any fort of pickles; it will keep them quite good. It will keep walnuts very fine without boiling, even to go to the Indies; but then do not put water to it. For green pickles you may pour it scalding hot on two or three times. All other forts of pickles you need not boil it. Mushrooms only wash them clean, dry them, put them into little bottles with a nutmeg just scalded in vinegar, and sliced (whilst it is hot) very thin, and a few blades of mace; then fill up the bottle with the cold vinegar and spring-water, pour the mutton fat fried over it, and tie a bladder and leather over the top. These mustrooms will not be so white, but as finely tasted as if they were just gathered; and a spoonful of this pickle will give fauce a fine flivour.

White walnuts, fuckers and onions, and all white pickles, do in the same manner, after they are ready

for the pickles.

To fry Smelts.

Let your finelts be fresh caught, wipe them very dry with a cloth, beat up yolks of eggs and rub over them, strew crumbs of bread on, have some clear dripping boiling in a frying-pan, and fry them quick of a sine gold colour. Put them on a plate to drain, and lay them in your dish. Garnish with fried parfley, with plain butter in a cup.

To drefs White-Bait.

. TAKE white-bait fresh caught, and put them in a cloth with a handful of flour, and shake them about till they are separated and quite dry; have some hog's lard boiling quick, fry them two minutes, drain them, and dish up with plain butter and soy.

To roast a Pound of Butter.

LAY it in falt and water two or three hours, then fpit it, and rub it all over with crumbs of bread, with a little grated nutmeg, lay it to the fire, and as it

roafts, baste it with the yolks of two eggs, and then with crumbs of bread all the time it is roasting: but have ready a pint of oysters stewed in their own liquor, and lay in the dish under the butter, brown the ontside, and lay it on your oysters. Your sire must be very slow.

6 5 5 6 6 5 6

CHAP. XX.

DISTILLING.

To diftil Walnut-Water.

AKE a peck of fine green walnuts, bruife them well in a large mortar, put them in a pan, with a handful of balm bruifed, put two quarts of good French brandy to them, cover them close, and let them lie three days: the next day distill them in a cold still; from this quantity draw three quarts, which you may do in a day.

How to use this Ordinary Still.

YOU must lay the plate, then wood ashes thick at the bottom, then the iron pan, which you are to fill with your walnuts and liquor, then put on the head of the still, make a pretty brisk fire till the still begins to drop, then slacken it so as just to have enough to keep the still at work. Mind all the time to keep a wet cloth all over the head of the still all the time it is at work, and always observe not to let the still work longer than the liquor is good, and take great care you do not burn the still, and thus you may distil what you please. If you draw the still too sar it will burn, and give your liquor a bad tasse.

R. 5

To make Treacle-Water.

TAKE the juice of green walnut four pounds, of rue, carduus, marygold, and balm, of each three pounds, roots of butter bur half a pound, roots of burdock one pound, angelica and mafter wort, of each half a pound, leaves of fcordium fix handfuls, Venice treacle and mithridate, of each half a pound, old Canary wine two pounds, white wine vinegar fix pounds, jnice of lemon fix pounds; and diffil this in an alembic.

To make Black Cherry Water.

TAKE fix pounds of black cherries, and bruifethem fmall, then put to them the tops of rofemary, fweet marjoram, spearmint, angelica, balm, marygoldflowers, of each a handful, dried violets one ounce, anise-seeds and sweet fennel feeds, of each half an ounce bruised, cut the herbs small, mix all together, and distil them off in a cold still.

To make Hysterical Water.

TAKE betony, roots of lovage, feeds of wild parfnips, of each two ounces, roots of fingle piony fourounces, of milletoe of the oak three ounces, myrrh a
quarter of an ounce, castor half an ounce; beat all
these together, and add to them a quarter of a poundof dried millet edes; pour on these three quarts of
mugwort water, and two quarts of brandy, let them
thand in a close vessel eight days, then distil it in a,
cold still pasted up. You may draw off nine pints of
water, and sweeten it to your taste. Mix all togetier, and bottle it up.

To distil Red Rose Buds.

WET your roses in fair water, sour gallons of roseswill take near two gallons of water, then still them in a cold still; take the same stilled water, and put into it as many fresh roses as it will wet, then still them again.

Mint, balm, parsley, and penny-royal water, diffil.

the fame way.

To make Plague-Water.

Roots. Flowers. Seeds. Angelica, Wormwood, Hart's tongue, Dragon, Succory, Horehound. Maywort, Hyfop, Fennel, Mint, Agrimony, Melilot. Rue, Fennel, St. John's wort, Cowflips, Carduus. Comfrey, Origany, Poppies, Fevervew, Winter-favoury, Plaintain, Red rose leaves, Broad thyme, Setfoyl, Wood-forrel, Rosemary, Vocvain; Pellitory of the wall, Pimpernell, Maidenhair, Heart's ease. Sage, Motherwort,. Centaury, Fumatory, Cowage, Sea-drink, a good Coltsfoot, Golden-rod, handful of each of Scabious, Gromwell, the aforefaid things Borrage, Dill, Gentian-root, Saxafrage, Dock-root, Betony, Butter-bur-root, Liverwort, Piony-root, Germander, Bay-berries, Juniper-berries of each of these a. pound.

One ounce of nutmegs, one ounce of cloves, and half an ounce of mace; pick the herbs and flowers, and flired them a little. Cut the roots, bruife the berries, and pound the fpices fine, take a peck of greenwalnuts, and chop them finall, mix all these together, and lay them to steep in sack lees, or any white wine lees, if not in good spirits; but wine lees are best. Let them lie a week, or better, be sure to stir them once a day with a stick, and keep them close covered, then still them in an alembic with a flow sire, and take care your still does not burn. The sirst, second, and third running is good, and some of the fourth. Let them stand till cold, then put them together.

To make Surfeit-Water.

YOU must take scurvy-grass, brook-lime, watercresses, Roman wormwood, rue, mint, balm, sage, clivers, of each one handful; green merery two handfuls; poppies, if fresh half a peck, if dry a quarter of a peck; cochineal, fix penny-worth, faffron, fix penny-worth; anife-feeds, carraway-feeds, corianderfeeds, cardamoni-feeds, of each an ounce; liquorice. two ounces scraped, figs split a pound, raisins of the fun stoned a pound, juniper berries an ounce bruised, nutmeg an ounce beat, made an ounce bruifed, fweet feunel-feeds an ounce bruiled, a few flowers of rofemary, marygold and fage flowers; put those into a large stone-jar, and put to them three gallons of French. brandy, cover it close, and let it stand near the firefor three weeks. Stir it three times a week, and be. fure to keep it close stopped, and then strain it off; bottle your liquor, and pour on the ingredients a gal-Ion more of French brandy. Let it stand a week, firring it once a day, then distil it in a cold still, and this will make a fine white furfeit-water.

You may make this water at any time of the year, if you live in London, because the ingredients are always to be had either green or dry; but it is the

best made in summer.

To make Milk. Water.

TAKE two good handfuls of worm-wood, as much carduus, as much rue, four handfuls of mint, as much balm, half as much angelica, cut these a little, put them into a cold still, and put to them three quarts of milk. Let your fire be quick till your still drops, and then stacken your fire. You may draw off two quarts. The first quart will keep all the year.

How to distil vinegar you have in the chapter of

Pickles.

CHAP. XXI.

HOW TO MARKET,

And the Seasons of the Year for Butchers Meat, Poultry, Fish, Herbs, Roots, &c. and Fruit.

Pieces in a Bullock.

HE head, tongue, palate; the entrails are the fweetbreads, kidneys, skirts, and tripe; there is the double, the roll, and the reed-tripe.

The Fore-Quarter.

FIRST is the haunch; which includes the clod, marrow-bone, shin, and the slicking-piece, that is the neck-end. The next is the leg of mutton piece, which has part of the blade bone; then the chuck, the brisket, the fore ribs, and middle rib, which is called the chuck rib.

The Hind-Quarter.

FIRST firloin and rump, the thin and thick flank, the veiny-piece, then the ifch-bone, or chuck-bone, buttock, and leg.

In a Sheep.

THE head and pluck; which includes the liver, lights, heart, fweetbreads, and melt.

The Fore-Quarter.

THE neck, breaft, and shoulder.

The Hind-Quarter.

THE leg and loin. The two loins together is called a chine of mutton, which is a fine joint when it is the little fat mutton.

In a Calf.

THE head and inwards are pluck; which contains the heart, liver, Eghts, nut, and melt, and what they call the skirts (which eat finely broiled), the throat-sweetbread, and the wind-pipe-sweetbread, which is the finest.

The fore-quarter is the floudder, neck, and break.

The hind quarter is the leg, which contains the knuckle and fillet, then the loin.

In House-Lamb.

THE head and pluck, that is the liver, lights, heart, nut, and melt. Then there is the fry, which is the fweet-breads, lamb-stones, and skirts, with some of the liver.

The fore-quarter is the shoulder, neck, and breast

together.

The hind-quarter is the leg and loin. This is in

high feason at Christmas, but lasts all the year.

Grass-lamb comes in in April or May, according to the season of the year, and holds good till the middle of August.

In a Hog.

THE head and inwards; and that is the haslet, which is the liver and crow, kidney and skirts. It is mixed with a great deal of sage and sweet herbs, pepper, salt, and spice, so rolled in the cauland roassed: then there are the chitterlins and the guts, which are cleaned for sausages.

The fore-quarter is the fore-loin and spring; if a

large hog, you may cut a spare-rib off.

The hind-quarter only a leg and loin.

A Bacon Hog.

THIS is cut different, because of making hams, bacon, and pickled pork. Here you have fine spareribs, chines, and grilkins, and fat for hog's-lard. The liver and crow is much admired tried with bacon; the feet and ears are both equally good soused.

Pork comes in season at Bartholomew-tide, and

holds good till Lady-day.

How to chuse BUTCHERS MEAT.

To chase Lamb.

IN a fore-quarter of lamb mind the neck vein; if it be an azure blue it is new and good, but if greenish or yestowish, it is near tainting, if not tainted already. In the hinder-quarter, finell under the kidney, and

try the knuckle; if you meet with a faint scent, and the knuckle be limber, it is stale killed. For alamb's head, mind the eyes; if they be sunk or wrinkled it is stale; if plump and lively, it is new and sweet.

Veal ..

IF the bloody vein in the shoulder looks blue, or a bright red, it is new killed; but if blackish, greenish, or yellowish, it is flabby and stale. If wrapped in wet cloths, smell whether it be musty or not. The loin first taints under the kidney, and the slesh, if stale

killed, will be foft and flimy.

The breast and neck taint first at the upper end, and you will perceive some dusky, yellowish, or greenish appearance; the sweetbread on the breast will be clammy, otherwise it is fresh and good. The leg is known to be new by the stiffness of the joint; if limber, and the stesh seems clammy, and has green or yellowish specks, it is stale. The head is known as the lamb's. The stesh of a bull-cast is more red and firm than that of a cow-cast, and the sat more hard and curdled.

Mutton ..

IF the muton be young, the flesh will pinch tender; if old, it will wrinkle and remain so; if young, the fat will easily part from the lean; if old, it will slick by strings and skins; if ram-mutton, the fat feels spungy, the slesh close-grained and tough, not rising again, when dented with your singer; if ewe-mutton, the slesh is paler than wedder-mutton, a closer grain, and easily parting. If there be a rot, the slesh will be palish, and the fat a faint whitish inclining to yellow, and the slesh will be loose at the bone. If you squeeze it hard, some drops of water will stand up like sweat: as to the newness and staleness, the same is to be observed as by lamb.

Beef.

IF it be right ox beef, it will have an open grain; if young, a tender and oily smoothness; if rough and spungy, it is old, or inclining to be so, except neek, brisket, and such parts as are very sibrous, which

in young meat will be more tough than in other parts. A carnation pleafant colour betokens good spending meat, the fuet a curious white: yellowish is not fo goods

Cow-beef is less bound and closer grained than the ox, the fat whiter, but the lean fomewhat paler; if young, the dent you make with your finger will rife

in a little time.

Bull-beef is of a close grain, deep dusky red, toughin pinching, the fat & nny, hard, and has a rammish, rank smell; and for newness and staleness, this sless: bought fresh, has but few figns; the more material is its clamminess, and the rest your smell will inform you. If it he bruifed, those places will look more dusky or blackish than the rest.

Pork.

IF it be young, the lean will break in pinching between your fingers, and if you nip the skin with your nails, it will make a dent; also if the fat be soft and pulpy, in a manner like lard; if the lean be tough, and the fat flabby and spungy, feeling rough, it is old; especial'y if the rind be stubborn, and you cannot nip it with your nails.

If a boar, though young, or of a hog gelded at full growth, the flesh will be hard, tough, reddish, and rammish of smell . the fat skinny and hard; the skin very thick and tough, and pinched up, will immedia-

ately fall again.

As for old and new killed, try the legs, hands and fprings, by putting your finger under the bone that comes out; for if it be tainted, you will there find it by finelling your finger; besides, the skin will be fweaty and clammy when stale, but cool and smooth when new.

If you find little kernels in the far of the pork, like hail-flot, if many, it is meafly, and dangerous to be

eaten ...

How to chuse Brawn, Venison, Westishalia Hams, &c.

BRAWN is known to be old or young by the extraordinary or moderate thickness of the rind; the thick is old, the moderate is young. If the rind and fat be very tender, it is not boar-brawn, but barrow or fow.

Venison.

TRY the haunches or shoulders under the bones that come out, with your singer or knife, and as the scent is sweet or rank, it is new or stale; and the like of the sides in the most sleshy parts; if tainted, they will look greenish in some places, or more than ordinary black. Look on the hoofs, and if the clefts are very wide and rough, it is old; if close and smooth it is young.

The Season for Venison.

THE buck venison begins in May, and is in high feason till All-Hallows-day; the doe is in season from Michaelmas to the end of December, or sometimes to the end of January.

Westphalia Hams, and English Bacon.

PUT a knife under the bone that sticks out of the ham, and if it comes out in a manner clean, and has a curious flavour, it is sweet and good; if much

smeared and dulled, it is tainted or rufty.

English gammons are tried the same way; and for other parts try the sat, if it be white, oily in feeling, does not break or crumble, good; but if the contrary, and the lean has some little streaks of yellow, it is rusty, or will soon be so.

To chuse Butter, Cheese, and Eggs.

WHEN you buy butter, trust not to that which will be given you to taste, but try in the middle, and if your smell and taste be good, you cannot be deceived.

Cheefe is to be chosen by its moist and smooth coat, if old cheefe be rough coated, rugged or dry at top, beware of little worms or mites, if it be over-full of holes, moist or spungy, is subject to maggots. If any soft or, perished place appear on the outside, try how deep it goes, for the greater part may be hid within.

Eggs hold the great end to your tongue, if it feels warm, be fure it is new, if cold, it is bad, and fo in

proportion to the heat and cold, so is the goodness of the egg. Another way to know a good egg is to put the egg into a pan of cold water, the fresher the egg the sooner it will fall to the bottom, if rotten, it will swim at the top. This is also a sure way not to be deceived. As to the keeping of them, pitch them all with the small end downwards in sine wood-asses, turning them once a week end-ways, and they will keep some months.

Poultry in Season.

JANUARY. Hen-turkeys, capons, pullets with eggs, fowls, chickens, hares, all forts of wild fowl,

tame rabbits, and tame pidgeons.

February. Turkies, and pullets with eggs, capons, fowls, finall chickens, hares, all forts of wild-fowl, (which in this month begin to decline) tame and wild pigeons, tame rabbits, green geefe, young ducklings, and turkey poults.

March. This mouth the same as the preceding month; and in this month wild-fowl goes quite out.

April. Pullets, spring-fowls, chickens, pigeons, young wild rabbits, leverets, young geese, ducklings, and turkey poults.

May, and June. The fame.

July. The fame; with young partridges, pheafants, and wild ducks, called flappers or moulters.

August. The same.

September, October, November, and December.— In these months all forts of fowl both wild and tame, are in season, and in the three last is the full season of all manner of wild-sowl.

HOW TO CHUSE POULTRY.

To know whether a Capon is a true one, young or eld, new or stale.

IF he be young his fours are flort, and his legs fmooth; if a true capon, a fat vein on the fide of his breast, the comb pale, and a thick belly and rump, if new, he will have a close hard vent, if stale, a loose upon vent.

A Cock or Hen Turkey, Turkey-Poults.

IF the cock be young, his legs will be black and fmooth, and his fours fhort; if stale, his eyes will be sunk in his head, and the feet dry; if new, the eyes lively and feet limber. Observe the like by the hen; and moreover, if she be with eggs, she will have a soft open vent; if not, a hard close vent. Turkey poults are known the same way, and their age cannot deceive you.

A Cock, Hen, &c.

IF young, his fours are flort and dubbed; but take particular notice they are not pared nor foraped; if old, he will have an open vent; but if new, a close hard vent: and so of a hen, for newness or staleness: if old, her legs and comb are rough; if young, smooth.

A Tame Goofe, Wild Goofe, and Bran Goofe.

IF the bill be yellowish, and she has but few hairs, she is young; but if sull of hairs, and the bill and foot red, she is old; if new, limber-footed; if stale, dry-footed. And so of a wild goose, and bran goose.

Wild and Tame Ducks.

THE duck, when fat, is hard and thick on the belly, but if not, thin and lean, if new, limber-footed; if stale, dry-footed. A true wild duck has a reddish foot, smaller than the tame one.

Goodwets, Marle, Knots, Ruffs, Gull, Dotterells, and Wheat-Ears.

IF these be old, their legs will be rough, if young, smooth, if fat, a fat rump, if new, limber-sooted; if stale, dry-sooted.

Pheafast, Cock and Hen.

THE cock, when young, has dubbed spurs, when old, sharp small spurs, if new, a fat vent, and if stale, an open slabby one. The hen, if young, has smooth eggs, and her slesh of a curious grain; if with eggs, she will have a soft open vent, and if not, a close one. For newness or staleness, as the cock,

Heath and Pheafant Poults.

IF new, they will be stiff and white in the vent, and the feet limber; if fat, they will have a hard vent; if stale, dry sooted and limber: and if touched, they will peel.

Heath, Cock and Hen.

IF young, they have smooth legs and bills; and if old, rough. For the rest, they are known as the foregoing.

Partridge, Cock and Hen.

THE bill white, and the legs bluish, shew age; for if young, the bill is black and the legs yellowish; if new, a fast vent; if stale, a green and open one.—
If their crops be full and they have fed on green wheat, they may taint there; and for this smed-in their mouth.

Woodcock and Snipe.

THE woodcock, if fat, is thick and hard; if new, limber-footed; when stale, dry-footed; or if their noses are snotty, and their throats muddy and they are naught. A snipe if fat has a fat vein in the side under the wing, and in the vent scels thick; for the rest, like the woodcock.

Doves and Pigeons.

TO know the turtle-dove, look for the bluish ring round his neck, and the rest mostly white: the stock-dove is bigger; and the ring-dove is less than the stock-dove. The dove house pigeous, when old, are red-legged; if new and sat they will feel sul and sat in the vent, and are limber-stooted; but if stale, a stabby and green vent

And so green or grey plover, sieldfare, blackbird,

thrush, larks, &c.

Of Hare, Leveret, or Rabbit.

HARE will be whitish and stiff, if new and clean killed; if stale, the stesh blackish, in most parts the body limber; if the cleft in her lips spread very much, and her claws wide and ragged, she is old, and the contrary young; if the hare be young, the ears will

tear like a piece of brown paper; if old, dry and tough. To know a true leveret, feel on the fore-leg near the foot, and if there be a small bone or knob it is right, if not, it is a hare: for the rest observe as in a hare.—A rabbit, if stale, will be limber and flimy; if new, white and fliff; if old, her claws are very long and rough, the wool mottled with grey hairs; if young, the claws and wool fmooth.

FISH IN SEASON.

Candlemas Quarter.

LOBSTERS, crabs, craw-fifth, river craw-fifth, guard-fift, mackerel, bream, barbel, roach, flied or alloc, lamprey or lamper-eels, dace, bleak, prawns, and horfe-mackerel.

The cels that are taken in running water, are better than pond-eels; of these the silver ones are most esteemed.

Midsummer Quarter.

TURBOTS and trouts, foals, grigs, and fliafflings and glout, tenes, falmon, dolphin, flying fifth, Theep head, tollis, both land and fea, sturgeon, feale, - chubb, lobsters and crabs.

Sturgeon is a fish commonly found in the northern feas; but now and then we find them in our great rivers, the Thames, the Severn, and the Tyne .-This fish is of a very large fize, and will sometimes measure eighteen feet in length. They are much esteemed when fresh, cut in pieces, roasted, baked, or pickled for cold treats. The cavier is esteemed a dainty, which is a spawn of this sish. The latter end of this quarter come fmelts.

Michaelmas Quarter.

·COD and haddock, coal-fifth, white and pouring hake, lyng, tusk and mullet red and grey, weaver, gurnet, rocket, herrings, sprats, foals and flounders, plaife, dabs and fineare dabs, eels, shars, scate, thornback and homlyn kinfon, oy fters and fcollops, falmon, fea-perch and carp, pike, tench, and fea-tench.

Scate-maides are black and thornback maides white. Grey bass comes with the mullet.

In this quarter are fine fmelts, and hold till after Christmas.

There are two forts of mullets; the fea-mullet and river-mullet; both equally good.

Christmas Quarter.

DOREY, brile, gudgeons, gollin, finelts, crouch, perch, anchovy and loach, fcollop and wilks, periwinkles, cockles, muscles, geare, bearbet and hollebet.

HOW TO CHUSE FISH.

To chuse Salmon, Pike, Trout, Carp, Tench, Grailing, Barbe Chub, Ruff Eel, Whiting, Smelt, Chad, &c.

ALL these are known to be new or stale by the colour of their gills, their eafiness or hardness to open, the hanging or keeping up their fins, the standing out or finking of their eyes, &c. and by fmelling their gills.

Turbot.

. HE is chosen by his thickness and plumpness; and if his belly be of cream colour, he must spend well; but if thin and his belly of a bluish white, he will eat very loofe.

Cod and Codling.

CHUSE him by his thickness towards his head, and the whiteness of his flesh when it is cut : and so of a codling.

Lyng.

FOR dried lyng, chuse that which is thickest in the poll, and the field of the brightest yellow.

Scate and Thornback.

THESE are chosen by their thickness, and the shefcate is the fweetest, especially if large.

Soals.

THESE are chosen by their thickness and stiffness; when their bellies are of a cream-colour, they fpend the firmer.

. Sturgeon.

TF it cuts without crumbling, and the veins and gristles give a true blue where they appear, and the flesh a persect white, then conclude it to be good.

Fresh Herrings and Mackerel.

IF their gills are of a very shining redness, their eyes stand full, and the fish is stiff, then they are new; but if dusky and faded, or finking and wrinkled, and tails limber, they are stale.

Lobfters.

CHUSE them by their weight; the heaviest are best, if no water be in them; if new, the tail willpull smart, like a spring; if full, the middle of the tail will be full of hard or reddish-skinned meat. A cock lobster is known by the parrow back-part of the tail, and the two uppermost fins within his tail are stiff and hard, but the hen is fost, and the back of her tail broader.

Prawns, Shrimps, and Craw-fish.

THE two first, if stale, will be limber, and cast a kind of flimy fmell, their colour fading, and they flimy: the latter will be limber in their claws and joints, their red colour turn blackish and dusky, and will have an ill smell under their throats; otherwise all of them are good.

Plaise and Flounders.

IF they are stiff, and their eyes be not funk or look dull, they are new; the contrary when stale. The best fort of plaise look blueish on their belly.

Pickled Salmon.

IF the flesh feels oily, and the scales are stiff and shining, and it comes in flakes, and parts without crumbling, then it is new and good, and not other-

Pickled and Red Herrings.

FOR the first, open the back to the bone, and if the flesh be white, fleaky, and oily, and the bone white, or a bright red, they are good. If red herrings carry a good glofs, part well from the bone, and fmell well, then conclude them to be good.

FRUITS AND GARDEN-STUFF

THROUGHOUT THE YEAR.

January .- Fruits yet lasting, are,

SOME grapes, the Kentish russet, golden, French, kirton, and Dutch pippins, John-apples, winter-queenings, the marygold, and Harvey-apples, ponwater, golden-dorset, renueting, love's-pearmain, and the winter-pearmain; winter-burgamot, winter-bon chretien, winter-mask, winter-Norwich, and great furrein pears. All garden things much the same as in December.

February .- Fruits yet lasting.

THE same as in January, except the golden-pippin and pom-water; also the pomeroy, and the winter-peppering and dagobent pear.

March. - Fruits yet lasting.

THE golden ducket-dancet, pippins, rennetings, love's-pearmain and John-apples. The latter bon-chretien, and double bloffom pear.

April. - Fruits yet lasting.

YOU have now in the kitchen-garden and orchard, autumn carrots; winter-spinach, sprouts of cabbage and cauliflowers, turnip-tops, asparagus, young radishes, Dutch brown lettuce and cresses, burnet, young onions, scallions, leeks, and early kidney-beans. On hot-beds, purstain, cucumbers, and mushrooms. Some cherries, green apricots, and gooseberries for tarts.

Pippins, deuxans, Westbury apple, russeting, gillistower, the latter bon chretien, oak pear, &c.

. May .-- The Product of the Kitchen and Fruit Garden.

ASPARAGUS, cauliflowers, imperial, Silesia, royal and cabbage lettuces, burnet, purstain, cucumbers, nasturtium flowers, peas and beans sown in October, artichokes, scarlet-strawberries, and kidney beans. Upon the hot-beds, May cherries, May-dukes. On walls, green apricots, and gooseberries.

Pippins, devans, or John Apple, Westbury apples, .

russeting, gillistower apples, the coolin, &c.

The great karvile winter bonchretien, black Worcester pear, surrein, and double blossom pear. Now is, the proper time to distil herbs, which are in their greatest perfection.

June. - The product of the Kitchen and Fruit Garden.

. ASPARAGUS, garden beans and peas, kidneybeans, cauliflowers, artichokes, Batterfea and Dutch cabbage, melons on the first ridges, young onions, carrots, and parinips fown in February, purflain, borage, burnet, the flowers of nastertium, the Dutch brown, the imperial, the royal, the Silesia, and cross lettuces, some blanched endiverand cucumbers, and. all.forts of pot-herbs.

Green gooseberries, strawberries, some rasberries, currants white and black, duke-cherries, red-hearts, the Flemish and carnation-cherries, codlins, januatings, and the masculine apricot. And in the forcingframes all the forward kind of grapes.

July .- The Product of the Kitchen and Fruit Garden.

RONCIVAL and winged peas, garden and kidneybeans, cauliflowers, cabbages, artichokes, and their fmall fuckers, all forts of kitchen and aromatic herbs ... Sallads, as cabbage-lettuce, purslain, burnet, young onions, cucumbers, blanched endive, carrots, turnips, beets, nastertium-flowers, musk-melons, wood-ftrawberries, currants, goofeberries, rasberries, red and white januatings, the Margaret apple, the primat-ruffet, summer-green chissel and pearl pears, the carnation morella, great bearer, morocco, origeat, and beggareaux cherries. The nutmeg, Isabella, Persian, Newington, violet, muscal, and Rambouillet peaches. Nectarines; the primodial, myrobalent red, blue, amber, damask pear; apricot, and cinnamon plums, also the king's, and lady Elizabeth's plums, &c. some figs and grapes. Walnuts in high feafou to pickle, and rock-samphire. The fruit yet lasting of the last year is, the deuxans and winter-ruffeting.

August .- The Product of the Kitchen and Fruit Garden.

CABBAGES and their sprouts, cauliflowers, articholtes, cabbage-lettuce, beets, carrots, potatoes, turnips, some beans, peas, kidney beans, and all forts of kitchen herbs, radishes, horse-radish, cucumbers, cresses, some tarragon, onions, garlic, rocamboles, me-

logs, and cucumbers for pickling.

Goofeberries, rasberries, currants, grapes, sigs, mulberries, and silberts; apples, the Windsor sovereign, orange burgamot slipper, red Catharine, king Catharine, penny-prushan, summer poppening, segar, and louding pears. Crown, Bourdeaux, lavur, disput, savoy, and wallacotta peaches, the muroy, tawny, ted, Roman, little green cluster, and yellow nectarines.

Imperial blue dates, yellow late pear, black pear, white nutmeg late pear, great Antony, or Turkey and

Jane plums.

Cluster muscadin, and cornelian grapes.

September.—The Product of the Kitchen and Fruit
Gurden.

GARDEN and fome kidney-beans, roncival peas, artichokes, radiflies, cauliflowers, cabbage-lettuce, creffes, chervile, onions, terragon, burnet, celery, endive, mufhrooms, carrots, turnips, fkirrets, beets, feorzonera, horfe-radifly, garlick, shalots, rocambole, cabbage and their fprouts, with favoys, which are better, when more sweetened with the frost.

Peaches, grapes, figs, pears, plums, walnuts, filberts, almonds, quinces, melons, and cucumbers.

October.—The Product of the Kitchen and Fruit Garden.

some cauliflowers, artichokes, peas, beans, cucumbers, and melons; also July sown kidney beans, turnips, carrots, parsnips, potatoes, skirrets, scorzonera, beets, onions, gurlick, shalots, rocambole, chardones, cresses, chervile, mustard, radish, rape, spinach, lettuce small and cabbaged, burnet, terragon, blanched celery and endive, late peaches and plums, grapes, and say. Mulberries, silberts, and walnuts. The bullace, pines, and arbutus; and great variety of apples and pears. Nevember .- The Product of the Kitchen and Fruit Garden.

CAULIFLOWERS in the green-house, and some artichokes, carrots, parsnips, turnips, beets, skirrets, scorzonera, horse-raddish, potatoes, onions, garlick, shalots, rocambole, celery, parsley, forrel, thyme, savoury, sweet marjoram dry, and clary cabbages, and their sprouts, savoy-cabbage, spinach, late cucumbers. Hot herbs on the hot-bed, burnet, cabbage, lettuce, endive blanched; several forts of apples and pears.

Some bullaces, medlars, arbu'us, walnuts, hazel-

nuts, and chesnuts.

December .- The Product of the Kitchen and Fruit Garden.

MANY forts of cabbages and favoys, spinach, and some cauliflowers in the conservatory, and artichokes in fand. Roots we have as in the last month. Small herbs on the hot-beds for fallads; also mint, terragon, and cabbage-lettuce preserved under glasses; chervile, celery, and endive blanched. Sage, thyme, favoury, beet-leaves, tops of young beets, parfley, forrel, fpinach, leeks, and sweet marjoram, marigold flowers, and mint dried. Asparagus on the hot-bed, and cucumbers on the plants fown in July and August, and plenty of pears and apples.

CHAP. XXII.

A certain Cure for the Bise of a Mad Log.

ET the patient be blooded at the arm nine or ten ounces. Take of the herb called in Latin lielen cinereus terrestris, in English, ash-coloured ground liverwort, cleaned, dried, and powdered, two drachms. Mix these well together, and divide the powder into four doles, one of which must be taken every morning fasting, for four mornings fuccessively, in half a pint of

cow's milk warm. After these four doses are taken, the patient must go into the cold bath or a cold spring or river, every morning fasting for a month. He must be dipped all over, but not to stay in (with his head above water) longer than half a minute, if the water be very cold. After this he must go in three times, a week for a fortnight longer.

N. B. The lichen is a very common herb, and grows generally in fandy and barren foils all over England. The right time to gather it is in the months

of October and November. D. Mead.

Another for the Bite of a Mad Dog.

FOR the bite of a mad dog, for either man or beaft, take fix ounces of rue clean picked and bruifed, four ounces of Venice treacle, and four ounces of filed pewter or fcraped tin. Boil these in two quarts of the best ale, in a pan covered close, over a gentle fire, for the space of an hour; then strain the ingredients from the liquor. Give eight or nine spoonfuls of it warm to a man, or a woman, three mornings fasting. Eight or nine spoonfuls is sufficient for the strongest; a lesser quantity to those younger, or of a weaker constitution, as you may judge of their strength. Ten or twelve spoonfuls for a horse or a bullock; three, four, or five, to a sheep, hog, or dog. This must be given within nine days after the bite; it seldom fails in man or beast. If you hind some of the ingredients on the wound, it will be so much the better.

Receipt against the Plague.

TAKE of rue, fage, mint, rosemary, wormwood, and lavender, a handful of each; infuse them together in a gallon of white wine vinegar, put the whole into a stone pot closely covered up, upon warm woodashes, for four days, after which draw off (or strain through sine slannel) the liquid, and put it into bottles well corked; and into every quart bottle put a quarter of an ounce of camphor. With this preparation wash your mouth, and rub your loins and your temples every day, snuff a little up your notirils when you go into the air, and carry about you a bit of spungedipped in the same, in order to smell to upon all occa-

fions, especially when you are near any place or perfon that is infected. They write that four malefactors (who had robbed the infected honses, and murdered the people during the course of the plague) owned, when they came to the gallows, that they had preserved themselves from the contagion by using the above medicine only, and that they went the whole time from house to house without any fear of the distemper.

How to keep clear from Bugs.

FIRST take out of your room all filver and gold lace, then fet the chairs about the room, shut up your windows and doors, tack a blanket over each window, and before the chimney, and over the doors of the room, fet open all clofets and cupboard doors, all your drawers and boxes, hang the rest of your bedding on the chair-backs, lay the feather-bed on a table, then fet a large broad earthen-pan in the middle of the room, and in that fet a chafing-dish that stands on feet, full of charcoal well lighted. If your room is very bad, a pound of rolled brimstone; if only a few, half a pound. Lay it on the charcoal, and get out of the room as quick as possely you can, or it will take away your breath. Shut your door close, with the blanket over it, and be fure to fet it so as nothing can catch fire. If you have any India pepper, throw it in with the brimftone. You must take great care to have the door open whilst you lay in the brimstone, that you may get out as foon as possible. Do not open the door until fix hours, and then you must be very careful how you go in to open the windows; therefore let the door stand open an hour before you open the windows. Then brush and sweep your room very clean, wash it well with boiling lee or boiling water with a little unstäcked lime in it, get a pint of spirits of wine, a pint of spirits of turpentine, and an ounce of camphor, shake all well together, and with a bunch of feathers-wash your bedstead very well, and sprinkle the rest over the scather-bed, and about the wain-Scot and room.

If you find great fwarms about the room, and some not dead, do this over again and you will be quite clear. Every spring and fall, wash your bed-slead with half a pint, and you will never have a bug; but if you find any come in with new goods or boxes, &c. only wash your bedstead, and sprinkle all over your bedding and bed, and you will be clear; but be sure to do it as soon as you find one. If your room is very bad, it will be well to paint the room after the brimstone is burnt in it.

This never fails, if rightly done.

An offectual Way to clear your Bedflead of Bugs.

TAKE quickfilver, and mix it well in a mortar with the white of an egg till the quickfilver is all well mixt, and there is no blubbers, then beat up some white of an egg very fine and mix with the quickfilver till it is like a fine ointment, then with a feather anoint the bedstead all over in every creek and corner, and about the lacing and binding, where you think there is any. Do this two or three times; it is a certain cure, and will not spoil any thing.

DIRECTIONS to the HOUSE-MAID.

ALWAYS when you sweep a room throw a littlewet sand all over it, and that will gather up all the flew and dust, prevent it from rising, clean the boards, and save the bedding, pictures, and all other surniture, from dust and dirt.

ADDITIONS,

First printed in the Firth Edition, and now enlarged and improved.

To drefs a Turile the West India Way.

AKE the turtle out of the water the night before L you drefs it, and lay it on its back, in the morning cut its head off, and hang it up by its hind-finsfor it to bleed till the blood is all out, then cut the callapee, which is the belly, round, and raife it up; cut as much meat to it as you can, throw it into fpring-water with a little falt, cut the fins off, and sc. ld them with the head; tobe off all the scales, cut all the white meat out, and throw it into fpring-water and falt, the guts and lungs must be cut out, wash the lungs very clean from blood, then take the guts and maw, and flit them open, wash them very clean, and put them on to boil in a large pot of water, and boil them till they are tender, then take off the infide fkin, and cut them in pieces of two or three inches long; have ready a good yeal broth made as follows; take one large, or two Imall knuckles of veal, and put them on in three gallons of water, let it boil, fkim it well, feafon with turnips, onions, carrots, and celery, and a good large bundle of fweet herbs, boil it till it is half wasted, then strain it off. Take the fins, and put them in affiew-pan, cover them with real broth, feafon with an onion chopped fine, all forts of fweet herbs chopped very fine, half an ounce of cloves and mace, half a nutineg beautyery fine, stew it very gently till tender; then take the fins out; and put in a pint of Maderra wine, and flewit for fifteen minutes, beat up the whites of fix eggs with the juice of two lemons; put the liquor in and boil it up, run it through a flannel bag. Make it hot, wath the fins very clean, and put them in. Take a piece of butter and put at the bottom of a stew pan, pur your white meat in and fweat it gently till it is almost tender. Take the lungs-

and heart, and cover them with veal broth, with an onion, herbs, and spice, as for the fins, stew them till tender, take out the lungs, strain the liquor off, thicken it, and put in a bottle of Madeira wine, feason with Cayenne pepper, and falt pretty high; put in the lungs, and white neat, flew them up gently for fifteen minutes, have fome force-meat balls made out of the white part instead of yeal, as for Scotch collops, if any eggs, feald them; if not, take twelve hard yolks of eggs, made into egg-balls; have your calapath or deep shell done round the edges with paste, season it in the infide with Cayenne pepper and fait, and a little Madeira wine, bake it half an hour, then put in the lungs and white meat, force-meat, and eggs, over, and bake it half an hour. Take the bones, and three quarts of yeal broth, feasoned with an onion, a bundle of sweet herbs, two blades of mace, stew it an hour, strain it through a fieve, thicken it with flour and butter, put in half a pint of Madeira wine, flew it half an hour, season with Cayenne pepper and falt to your liking: this is the foup. Take the callapee, run your knife between the meat and stiell, and fill it full of force-meat, feafon it all over with fweet herbs chopped fine, a shalot chopped, Cavenne pepper and falt, and a little M deira wine, put a paste round the edge, and bake it an hour and a half. Take the guts and maw, put them in a stew-pan, with a little broth, a bundle of sweet herbs, two blades of mace beat fine, thicken with a little butter rolled in flour. Rew them gently for h If an hour, feafon with Cayenne pepper and falt, beat up the volks of two eggs in half a pint of cream, put it in, and keep stirring it one way till it boils up; then dish them up as follows:

Calapee.
Fricasee. Soup. Fins.
Callapash.

The fins eat fine when cold put by in the liquor.

Another Way to drefs a Turile.

KILL your turtle as before, then cut the belly-shell clean off, cut off the fins, take all the white meat out, and put it into spring water, take the guts and lungs out; do the guts as before: wash the lungs well, scald

the fins, head, and belly-shell; take a faw, and faw the shell all round about two inches deep, scald it, and take the shell off, cut it in pieces. Take the shells, ins, and head, and put them in a pot, cover them with veal-broth; feafon with two large onions chopped fine, all forts of sweet herbs chopped fine, half an ounce of cloves and mace, a whole nutneg, flew them till tender; take out all the meat, and strain the liquor through a fieve, cut the fins in two or three pieces; take all the brawn from the bones, cut it in pieces about two inches square; take the white meat, put some butter at the bottom of the stew-pan, put your meat in, and sweat it gently over a flow fire tillalmost done; take it out of the liquor, and cut it in pieces about the bigness of a goose's egg; take the lungs and heart, and cover them with veal-broth; feason with an onion, sweet herbs, and a little beat spice (always observe to boil the liver by itself); slew it till tender, take the lungs out, and cut them in pieces; strain off the lighter through a sieve: take a pound of butter and put it in a large stew-pan, big enough to hold all the turtle, and melt it; put half a pound of flour in, and stir it till it is smooth; put in the liquor, and keep stirring it till it is well mixed, if lumpy strain it through a sieve; put in your meat of all forts, a great many force-meat balls and eggballs, and put in three pints of Madeira wine; feafon with pepper and falt, and Cayenne pepper pretty high; flew it three quarters of an hour, add the juice of two lemons; have your deep shell baked, put some into' the shells, and bake it or brown it with a hot iron, and ferve the rest in tureens:

N. B. This is for a turtle of fixty pounds weight.

To make a Mock Turtle.

TAKE a large calf's head with the skin on, well scalded and cleaned, boil it three quarters of an hour; take it out, and slit it down the face, take all the skin and meat from the bones as clean as possible, be careful you do not break off the ears; lay it on a dresser, and fill the ears full of force-meat, tie them round with a cloth; take out the eyes, and pick all the meat from

5 5

the bones, put it in a large stew-pan with the best and; fattest parts of another head without the skin, boiled as long as the above, and three quarts of yeal gravy: lay the skin on the meat, with the slesh side up, and cover the pan close, and let it stew one hour over a moderate fire; put in three sweet-breads cut in pieces. two ounces of truffles and morels, four artichoke bottoms, boiled and cut in four pieces each, an anchovy boned and chopt small, season it pretty high with falt and Cayenne pepper, put in half a lemon, three pints of Madeira wine, two spoonfuls of catchup, one of lemon pickle, half a pint of pickle or fresh mustirooms, a quarter of a pound of butter rolled in flour. and let it all flew half an hour longer; take the yolks of four eggs boiled hard, and the brains of both heads boiled, cut the brains in pieces of the fize of a nutmeg, make a rich force-meat, and roll it up in a veal caul, and then in a cloth, and boil it an hour; cut it In three parts, the middle piece the largest; put the meat into the dish, and lay the head over it, the skinfide uppermost; put the largest piece of force meat between the ears, the other two flices at the narrow end, opposite each other; put the brains, eggs, mushrooms, &c. over and round it, and pour the liquor hot upon it, and fend it up as quick as possible, as it foon gets cold.

To make Ice-Gream.

PARE and stone twelve ripe apricots, and scald them, beat them fine in a mortar, add to them fix ounces of double refined sugar, and a pint of scalding cream, and work it through a fieve; put it in a tin with a close cover, and set it in a tub of ice broken small, with sour handfuls of salt mixed among the ice. When you see your cream grows thick round the edges of your tin, stir it well, and put it in again till it is quite thick; when the cream is all froze up, take it out of the tin, and put it into the mould you intend to turn it out of; put on the lid and have another tub of salt and ice ready as before; put the mould in the middle, and lay the ice under and over it; let it stand sour hours, and never turn it out till the moment you

want it, then dip the mould in cold spring water, and turn it into a plate. You may do any fort of fruit the same way.

A Turkey, Sc. in Jelly.

BOIL a turkey, or fowl, as white as you can, let it stand till cold, and have ready a jelly made thus: take a fowl, Ikin it, take off-all the fat, do not cut it to pieces, nor break the bones; take four pounds of a leg of veal, without any fator skin, put it into a welltinned fauce-pan, put to it full three quarts of water, fet it on a very clear fire till it begins to simmer; be fore to skim it well, but take great care it does not boil. When it is well skimmed, set it so as it will but just feem to fimmer; put two large blades of mace, half a nutmeg, and twenty corns of white-pepper, a little bit of lemon-peel as big as a fix pence. This will take fix or seven hours doing. When you think it is a stiff jelly, which you will know by taking a little out to 'cool, be fure to fkim off all the fat, if any, and be fure not to stir the meat in the fauce-pan. A quarter of an hour before it is done, throw in a large tea-spoonful of falt, squeeze in the juice of half a fine Seville orange or lemon; when you think it is enough, ftrain it off through a clean fieve, but do not pour it off quite to the bottom, for fear of fettlings. Lay the turkey or fowl in the dish you intend to fend it to the table in, beat up the whites of fix eggs to a froth, and put the liquor to it, then boil it five or fix numutes, and run it through a jerly bag till it is very clear, then pour the liquor over it, let it stand till quite cold; colour some of the jelly in différent colours, and when . it is near cold, with a spoon sprinkle it over in what form or fancy you please, and send it to table. A few nastertium flowers fluck here and there look pretty, if you can get them; but kmon, and all those things, are entirely fancy. This is a very pretty-dish for a cold collation, or a supper.

All forts of birds or fowls may be done this way.

To make Citron.

QUAR TER your melon, and take out all the infide, hen put into the fyrup as much as will cover the

coat; let it boil in the fyrup till the coat is as tender as the inward part, then put them in the pot with as much fyrup as will cover them. Let them frand for two or three days, that the fyrup may penetrate through them, and boil your fyrup to a candy height, with as much mountain wine as will wet your fyrup, clarify it, and then boil it to a candy height: then dip in the quarters, and lay them on a fieve to dry, and fet them before a flow fire, or put them in a flow oven till dry. Observe that your melon is but half ripe, and when they are dry put them in deal boxes in paper.

To candy Cherries or Green Gages.

DIP the stalks and leaves in white-wine vinegar boiling, then scald them in syrup; take them out and boil the syrup to a candy height; dip in the cherries, and hang them to dry with the cherries downwards. Dry them before the fire, or in the sun. Then take the plums, after boiling them in a thin syrup, peel off the skin and candy them, and so hang them up todry.

To take Iron-moulds out of Linen.

TAKE forrel, bruise it well in a mortar, squeeze it through a cloth, bottle it, and keep it for use. Take a little of the above juice, in a silver or tin sauce-pan, boil it over a lamp, as it boils dip in the iron-mould, do not rub it, but only squeeze it. As soon as theiron-mould is out, throw it into cold water.

To make India Pickle.

TO a gallon of vinegar, one pound of garlick, three quarters of a pound of long-pepper, a pint of mustard-seed, one pound of ginger, and two ounces of turmerick; the garlick must be laid in falt three days, then wiped clean and dried in the sun; the long-pepper broke, and the mustard-seed bruised: mix all together in the vinegar; then take two large hard cabbages, and two caulislowers, cut them in quarters, and falt them well; let them lie three days and dry them well in the sun.

N. B. The ginger must lie twenty-four hours in falt and water, then cut small, and laid in falt three

Mays.

To prevent the infection among horned Cattle:

MAKE an issue in the dewlap, put in a peg of black helebore, and rub all the vents both behind; and before with tar.

NECESSARY DIRECTIONS,

Whereby the Reader may easily attain the useful.

ART. OF CARVING.

To cut up a Turkey.

AISE the leg, open the joint, but be fure not to take off the leg; lace down both fides of the breast, and open the pinion of the breast, but do not take it off; raise the merry-thought between the breast-bone and the top; raise the brawn, and turn it outward on both sides, but be careful not to cut it off, nor break it; divide the wing-pinions from the joint next the body, and slick each pinion where the brawn was turned out; cut off the sharp end of the pinion, and the middle piece will fit the place exactly.

A bustard, capon, or pheasant, is cut up in the

same manner...

To rear a Goofe.

CUT off both legs in the manner of shoulders of samb; take off the belly-piece close to the extremity of the breast; lace the goose down both sides of the breast, about half an inch from the sharp bone; divide the pinions and the sless first laced with your knife, which must be raised from the bone; and taken off with the pinion from the body; then cut off the merry thought, and cut another slice from the breast-bone, quite through; lastly, turn up the carcase, cutting it asunder, the back above the loin-bones.

To unbrace a Mallard or Duck.

FIRST, raise the pinions and legs, but cut them not off, then raise the merry-thought from the breast and lace it down both sides with your knife.

To unlace a Coney.

THE back must be turned downward, and the apron divided from the belly; this done, slip in your knile between the kidneys, loosening the sless on each side; then turn the belly, cut the back cross-ways between the wings, draw your knise down both sides of the back-bone, dividing the sides and leg from the back. Observe not to pull the leg too violently from the bone, when you open the side, but with great exactness lay open the sides from the-fcut to the shoulder; and then put the legs together.

To wing a Partridge or Quail.

AFTER having raised the legs and wings, use sale and powdered ginger for sauce.

To allay a Pheafant or Teal.

THIS differs in nothing from the foregoing, but that you must use salt only for sauce:

To dismember a Heron:

CUT off the legs, lace the breaft down each fide, and open the breaft pinion, without cutting it off; raife the merry-thought between the breaft-bone and the top of it; then raife the brawn, turning it outward on both fides: but break it not, nor cut it off; fever the wing pinion from the joint nearest the body, flicking the pinions in the place where the brawn was; remember to cut off the sharp end of the pinion, and supply the place with the middle-piece.

In this manner some people cut up a capon or pheasant, and likewise a bittern, using no sauce but salt.

To thigh a Woodcock.

THE legs and wings must be raised in the manner of a sowl, only open the head for the brains. And so you thigh curiews, plover, or snipe, using no sauce but falt.

To display a Crane.

TAPTER his legs are unfolded, cut off the wings; take them up, and fauce them with powdered ginger, vinegar, falt, and muttard,

To lift a Savan.

SLIT it fairly down the middle of the break, clean through the back, from the neck to the rump; divide it in two parts, neither breaking or tearing the fiesh; then lay the halves in a charger, the flit fides downwards; throw falt upon it, and fet it again on the table. The fauce must be chaldron. served up in saucers.

APPENDIX

Observations on preserving Salt Meat; so as to keep it mellow and fine for three or sour Months; and to preserve Potted Butter.

AKE care when you falt your meat in the fummer, that it be quite cool after it comes from the butcher's; the way is, to lay it on cold bricks for a few hours, and when you falt it, lay it upon an inclining board, to drain off the blood; then falt it afresh, add to every pound of falt half a pound of Lisbon fugar, and turn it in the pickle every day; at the months end it will be fine. The falt which is commonly used hardens and spoils all the meat; the right fort is that called Lowndes's falt; it comes from Nantwich in Cheshire: there is a very fine fort that comes from Malden in Effex, and from Suffolk, which is the reason of that butter being finer than any other; and if every body would make use of that falt in potting butter, we should not have so much bad come to market; observing all the general rules of a dairy. If you keep your meat long in falt, half the quantity of fugar will do; and then bestow loaf-sugar, it will. eat much finer. This pickle cannot be called extravagant, because it will keep a great while; at three or four months end, boil it up; if you have no meat in the pick e, skim it, and when cold, only add a little morefalt and fugar to the next meat you put in, and it will be good a twelvemonth longer.

Take a leg of mutton piece, veiny or thick flankpiece, without any bone, pickled as above, only add to every pound of falt an ounce of falt-petre; after being a month or two in the pickle, take it out and lay it in foft-water a few hours, then roaft it; it eats me. A leg of mutton or shoulder of yeal does the lane. It is a very good thing where a market is at a great distance, and a large family obliged to provide

a great deal of meat.

As to the pickling of hams and tongues, you have the receipt in the foregoing chapters; but use either of these fine salts, and they will be equal to any Bayonne hams, provided your porkling is fine and well fed.

To make Mock Turtle Soup.

TAKE a calf's head, and feald the hair off as you would a pig, and wash it very clean; boil it in a large pot of water half an hour; then cut all the skin off by itfelf, take the tongue out; take the broth made of a knuckle of veal, put in the tongue and skin, with three large onions, half an ounce of cloves and mace and half a nutmeg beat fine, all forts of sweet herbs chopped fine, and three anchovies, stew it till tender, then take out the meat, and cut it in pieces about two inches square, and the tongue in slices; mind to skin the tongue; strain the liquor through a fieve; take half a pound of butter, and put in the stew-pan, melt it, and put in a quarter of a pound of flour, keep it flirring till it is smooth, then put in the liquor; keeping it flirring till all is in, if lumpy strain it through a fieve; then put to your meat a bottle of Madeira wine, season with pepper and salt, and Cayenne pepper pretty high; put in force-meat balls and egg-balls boiled, the juice of two lemons, flew it an hour gently, and then ferve it up in tureens.

N. B. If it is too thick, put some more broth in be-

fore you flew it the last time.

To dress Haddocks after the Spanish Way.

TAKE: a haddock, washed very clean and dried, and boil it nicely; then take a quarter of a pint of oil in a stew-pan, season it with mace, cloves, and nutneg, pepper and salt, two cloves of garlick, some love-apples, when in season, a little vinegar; put in the sish, cover it close, and let it stew half an hour over a slow sire.

Flounders done the same way are very good.

To drefs Haddocks the Forus Way!

TAKE two large fine haddocks, wash them very clean, cut them in slices about three inches thick, and dry them in a cloth; take a gill either of oil or butter in a stew pan, a midding onion cut small, a handful of parsley washed and cut small; let it just boil up in either butter or oil, then put in the fish; season it with beaten mace, pepper, and salt, half a pint of soft water: let it stew softly, till it is thoroughly done; then take the yolks of two eggs, beat up with the juice of a lemon, and just as it is done enough, throw it over, and send it to table.

A Spanish Peas-Soup.

TAKE one pound of Spanish peas, and lay them in water the night before you use them; then take a gallon of water, one quart of fine sweet oil, a head of garlick; cover the pot close, and let it boil till the peas are soft; then season with pepper and salt; then beat the yolk of an egg, and vinegar to your palate; poach some eggs, lay on the dish on sippets, and pour the soup on them. Send it to table.

To make Onion Soup the Spanish Way.

TAKE two large Spanish onions, peel and slice them; let them boil very sofily in half a pint of sweet oil till the onions are very soft; then pour on them three pints of boiling water; season with beaten pepper, salt, a little beaten clove and mace, two spoonfuls of vinegar, a handful of parsiey washed clean, and chopped sine; let it boil sast a quarter of an hour; in the mean time, get some sippets to cover the bottom of the dish, fried quick, not hard; lay them in the dish and cover each sippet with a poached egg; beat up the yolks of two eggs, and throw over them; pour in your soup, and send it to table.

Garlick and forrel done the fame way, eats well.

Milk Soup the Dutch Way.

TAKE a quart of milk, boil it with cinnamon and moist fugar; put sippets in the dish, pour the mist over it, and set it over a charcoal fire to simmer tild

the bread is foft. Take the yolks of two eggs, beat them up, and mix it with a little of the milk, and throw it in; mix it all together, and fend it to table.

Fish Pasties the Italian Way.

TAKE some flour, and knead it with oil; take a flice of salmon, season it with pepper and salt, and dip it into sweet oil, chop an onion and parsley fine and strew over it; lay it in the paste, and double it up in the shape of a slice of salmon; take a piece of white paper, oil it, and lay under the pasty, and bake it; it is best cold, and will keep a month.

Mackarel done the fame way, head and tail together

folded in a pasty, eats fine.

Asparagus dressed the same Way.

TAKE the asparagus, break them in pieces; then boil them soft, and drain the water from them; take a little oil, water, and vinegar, let it boil, season it with pepper and salt, throw in the asparagus, and thicken with yolks of eggs.

Endive done this way is good; the Spaniards add fugar, but that spoils them. Green peas done as above are very good, only add a lettuce cut small, and

two or three onions, and leave out the eggs.

Red Cabbage dreffed after the Dutch Way, good for a cold in the breaft.

TAKE the cabbage, cut it small, and boil it soft, then drain it, and put it in a stew-pan, with a sufficient quantity of oil and butter, a little water and vinegar, and an onion cut small; season it with pepper and salt, and let it summer on a slow sire, till all the liquor is wasted.

Caulistowers dressed the Spanish Way.

BOIL them, but not too much; then drain them, and put them in a flew-pan; to a large cauliflower put a quarter of a pint of fweet oil, two or three cloves of garlick; let them fry till brown; then feafon them with pepper and falt, two or three fpoonfuls of vinegar; cover the pan very close, and let them simmer over a very flow fire an hour.

Carrots and French Beans dreffed the Dutch Way.

SLICE the carrots very thin, and just cover them with water; season them with pepper and falt, cut a good many onions and parsfey small, a piece of butter; let them simmer over a flow fire till done. Do Frenchbeans the same way.

Beans dreffed the German Way.

TAKE a large bunch of onions, peel and flice them, a great quantity of parfley washed and cut small, throw them into a stew-pan, with a pound of butter; season them well with pepper and falt, put in two quarts of beans; cover them close, and let them do till the beans are brown, shaking the pan often. Doi: peas the same-way.

Artichoke Suckers dreffed the Stanish Wayn-

CLEAN and wash them, and cut them in halves; then boil them in water, drain them from the water; and put them into a stew-pan, with a little oil, a little water, and a little vinegar; season them with pepper and falt; stew them a little while, and then thicken them with yolks of eggs.

They make a pretty garnish done thus: clean them and half boil them; then dry them, flour them, and dip them in yolks of eggs, and fry them brown.

To dry Peurs without Sugar.

TAKE the Norwich pears, pare them with a knife, and put them in an earthen pot, and bake them not too foft; put them into a white plate pan, and put dry straw under them, and lay them in an oven after bread is drawn, and every day warm the oven to the degree of heat as when the bread is newly drawn. Within one week they must be dry.

Ginger Tablets.

MELT's pound of loaf-fugar with a little bit of butter over the fire, and put in an ounce of pounded ginger; keep it stirring till it begins to rife into a froth, then pour it into pewter plates and let it stand to cool. The platter must be rubbed with a little oil, and then put them in a china dish, and fend them to table. Garnish with slowers of any kind.

Artichokes preserved the Spanish Way.

TAKE the largest you can get, cut the tops of the leaves off, wash them well and drain them; to every artichoke pour in a large spoonful of oil; season with pepper and salt. Send them to the oven, and bake them. They will keep a year.

N. B. The Italians, French, Portuguese, and Spapiards, have variety of ways of dressing fish, which we have not, viz.

As making fish-foups, .ragoos, pies, &c.

Eor their foups they use no gravy, nor in their sauces, thinking it improper to mix flesh and fish together: but make their fish-soups with fish, viz. either of craw-fish, lobsters, &c. taking only the juice of them.

FOR EXAMPLE.

TAKE your-craw-fish, tie them up in a mussin rag, and boil them; then pressout their juice for the above-said use.

For their Pies.

THEY make some of carp; Jothers of different fish, and some they make like our minced pies, viz. They take a carp, and cut the flesh from the bones, and mince it, adding currants, &c.

Almond Rice.

BLANCH the almonds, and pound them in a marble or wooden mortar, and mix them in a little boiling water; press them as long as there is any milk in the almonds; adding fresh water every time; to every quart of almond juice, a quarter of a pound of rice, and two or three spoonfuls of orange-slower water; mix them all together, and simmer it over a very slow charcoal sire, keep stirring it often; when done, sweeten it to your palate; put it into plates, and throw beaten cinnamon over it.

Sham Chocolate.

TAKE a pint of milk, boil it over a flow fire, with fome whole cinnamon, and sweeten it with Lisbon sugar; beat up the yolks of three eggs, throw all toge-

ther into a chocolate-pot, and mill it one way, or it will turn. Serve it up in chocolate-cups.

Marmalade of Eggs the Jews Way.

TAKE the yolks of twenty-four eggs, beat them for an hour; clarify one pound of the best moist sugar, four spoonfuls of orange-slower-water, one ounce of blanched and pounded almonds; stir all together over a very slow charcoal fire, keeping stirring it all the while one way, till it comes to a consistence; then put it into coffee-cups, and throw a little beaten cinnamon, on the top of the cups.

This marmalade, mixed with pounded almonds, with orange-peel, and citron, are made in cakes of all

fliapes, fuch as birds, fifn, and fruit.

A Cake the Spanish Way,

TAKE twelve eggs, three quarters of a pound of the best moist sugar, mill them in a chocolate-mill, till they are all of a lather; then mix in one pound of flour, half a pound of pounded almonds, two ounces of candied orange-peel, two ounces of citron, sour large spoonfuls of orange-water, half an ounce of cinnamon, and a glass of sack. It is better when baked in a flow oven.

Another Way.

TAKE one pound of flour, one pound of butter, eight eggs, one pint of boiling milk, two or three spoonfuls of ale yeast, or a glass of French brandy; beat all well together; then set it before the fire in a pan, where there is room for it to rise: cover it close with a cloth and flannel, that no air comes to it; when you think it is raised sufficiently, mix half a pound of the best moist sngar, an onnce of cinnamon beat sine; four spoonfuls of orange-slower-water, one onnce of candied orange peel, one onnce of citron, mix all well together and bake it.

To dry plums.

TAKE pear-plums, fair and clear coloured, weigh them, and flit them up the fides; put them into a broad-pan, and fill it full of water, fet them over a very flow fire; take care that the skin does not come off; when they are tender take them up, and to every pound of plums put a pound of segar, strew a little on the bottom of a large silver bason; then lay your plums in, one by one, and strew the remainder of your sugar over them; set them into your stove all night, with a good warm fire the next day; heat them, and set them into your stove again, and let them stand two days more, turning them every day; then take them ont of the syrup, and lay them on glass plates to dry.

To make Sugar of Pearl.

TAKE damask rose-water half a pint, one pound of fine sugar, half an ounce of prepared pearl beat to powder, eight leaves of beaten gold; boil them together according to art; add the pearl and gold leaves when just done, then cast them on a marble.

To make Fruit-Wafers, of Codlins, Plums, &c.

TAKE the pulp of any fruit rubbed through a hairfieve, and to every three ounces of fruit take fix ounces of fugar finely fifted. Dry the fugar very well till
it be very hot; heat the pulp alfo till it be very hot;
then mix it, and fet it over a flow charcoal fire, till it
be almost a boiling, then pour it into glasses or trenchers, and fet it in the stove till you see it will leave
the glasses; but before it begins to candy, turn them
on papers in what form you please. You may colour
them red with clove gilly-slowers steeped in the juice
of lemon.

To make White Wafers.

BEAT the yolk of an egg, and mix it with a quarter of a pint of fair water; then mix half a pound of best flour, and thin it with damask-rose-water till you think it of a proper thickness to bake. Sweeten it to your palate with sine sugar finely sisted.

To make Brown Wafers.

TAKE a quart of ordinary cream, then take the yolks of three or four eggs, and as much fine flour as will make it into a thin batter; fweeten it with three quarters of a pound of fine fugar finely fearced, and

as much pounded cinnamon as will make it taste. Do not mix them till the cream be cold; butter your pans and make them very hot before you bake them.

How to dry Peaches.

TAKE the fairest and ripest peaches, pare them into fair water; take their weight in double-refined sugar, of one half make a very thin syrup; then put in your peaches, boiling them till they look clear, then split and stone them. Boil them till they are very tender, lay them a draining, take the other half of the sugar, and boil it almost to a candy; then put in your peaches, and let them lie all night, then lay them on a glass, and set them in a stove till they are dry. If they are sugared too much wipe them with a wet cloth a little; let the first syrup be very thin, a quart of water to a pound of sugar.

Horv to make Almond Knots.

TAKE two pounds of almonds, and blanch them in hot water; beat them in a mortar, to a very fine paste, with rose-water, do what you can to keep them from oiling. Take a pound of double-refined sugar, fifted through a fine lawn sieve, leave out some to make up your knots, put the rest into a pan upon the fire, till it is scalding hot, and at the same time have your almonds scalding hot in another pan; then mix them together with the whites of three eggs beaten to froth, and let it stand till it is cold, then roll it with some of the sugar you lest out, and lay them in platters of paper. They will not roll into any shape, but lay them as well as you can, and bake them in a cool oven; it must not he hot, neither must they be coloured.

To preserve Apricots.

TAKE your apricots and pare them, then stone what you can whole; then give them a light boiling in a pint of water, or according to your quantity of sruit; then take the weight of your apricots in sugar, and take the liquor which you boil them in and your sugar, and boil it till it comes to a syrup, and give them a light boiling, taking of the scum as it rises.

When the fyrup jellies, it is enough; then take up the apricots, and cover them with the jelly, and puctut paper over them, and lay them down when cold

How to make Almond Milk for a Wash.

TAKE five ounces of bitter almonds, blanch them and beat them in a marble mortar very fine. You may put in a spoonful of fack when you beat them; then take the whites of three new-laid eggs, three pints of spring water, and one pint of sack. Mix them all very well together; then strain it through a fine cloth, and put it into a bottle, and keep it for use. You may put in lemon, or powder of pearl, when you make use of it.

How to make Gooseberry Wafers.

TAKE goofeberries before they are ready for preferving, cut off the black heads, and boil them with as much water as will cover them all, to mash; then pass the liquor and all, as it will run, through a hairfieve, and put some pulp through with a spoon, but not too near. It is to be pulped neither too thick nor too thin; measure it, and to a gill of it take half a pound of double-refined fugar; dry it, put it to your pulp, and let it scald on a flow fire, not to boil at all. Stirit very well, and then will rife a frothy white four which take clear off as it rifes; you must scald and skim it till no four rifes, and it comes clean from the pan-fide, then take it off, and let it cool a little. Have ready sheets of glass very smooth, about the thickness of parchment, which is not very thick. You must spread it on the glasses with a knife, very thin, even, and smooth, then set it on the stove with a slow fire; if you do it in the morning, at night you must cut it into long pieces with a broad case knise, and put your knise clean under it and fold it two or three times over, and lay them in a stove, turning them fometimes till they are pretty dry; but do not keep them too long, for they will loofe their colour. If they do not come clean off your glasses at night, keep them till next morning.

How to make the thin Apricot Chips.

TAKE your apricots or peaches, pare them and ent them very thin into chips, and take three quarters of their weight in fugar, it being finely fearced: then put the fugar and the apricots into a pewter dish, and set them upon coals; and when the fugar is all dissolved, turn them upon the edge of the dish out of the syrup, and so set them by. Keep them turning till they have drank up the syrup; be sure they never boil. They must be warmed in the syrup once every day, and so laid out upon the edge of the dish till the syrup be drank.

To preserve Golden Pippins.

TAKE the rind of an orange, and boil it very tender, lay it in cold water for three days; take two dozen of golden pippins, pare, core, quarter them, and boil them to a strong jelly, and run it through a jelly-bag till it is clear; take the same quantity of pippins, pare them, and take out the cores, put three pounds of loaf sugarin a preserving pan, with three half pints of fpring water; when it boils, skim it well, and put in your pippins with the orange rind, cut in long thin flips, let them boil fatt till the fugar is thick, and will almost candy, then put in three half-pints of pippin jelly, and boil it fast till the jelly is clear; then squeeze in the juice of a lemon, give it a boil, and put them in pots and glasses, with the orangepeel. You may use lemon-peel instead of orange, but then you must only boil it, not soak it.

To preferve Grapes.

GET fome fine grapes, not over ripe, either red or white, but very close, and pick all the specked ones; put them in a jar, with a quarter of a pound of sugar-candy, and fill the jar with common brandy; the them down close, and keep them in a dry cold place. You may do morella cherries the same way.

To preferve Green Codlings.

GATHER your codlings when they are the fize of a walnut, with the stalks, and a leaf or two on; put a handful of vine-leaves into a preferving-pan, then a

layer of codlings, then vine-leaves, and then codlings, till it is full, and vine-leaves pretty thick at top, and fill it with spring-water, cover it close to keep in the ffeam, and fet it on a flow fire till they grow folt; then take them out, and take off the skins with a penknife, and then put them in the same water again with the vine-leaves, which must be quite cold, or it will make them crack; put in a little rock allum, and fet them over a flow fire till they are green; then take them out, and lay them on a fieve to drain. Make a good fyrup, and give them a gentle boil for three days, then put them in small jars, with brandy paper over them, and tie them down tight.

How to make Blackberry Wine.

TAKE your berries when full ripe, put them into a large vessel of wood or stone, with a spicket in it, and pour upon them as much boiling water as will just appear at the top of them; as soon as you can endure your hand in them, bruifethem very well, till all the berries be broke; then let them stand close covered till the berries be well wrought up to the top, which usually is three or four days; then draw off the clear juice into another vessel; and add to every ten quarts of this liquor one pound of sugar, stir it well in, and let it stand to work in another wessel like the first, a week or ten days; then draw it off at the spicket through a jelly-bag, into a large vessel; take four ounces of ifinglass, lay it in steep twelve hours in a pint of white wine; the next morning boil it till it be all dissolved, upon a slow fire; then take a gallon of your blackberry juice, put in the dissolved ifinglass, give it a boil to ether, and put it in hot.

The best way to make Raisin Wine.

TAKE a clean wine or brandy hoghead; take great care it is very sweet and clean, put in two hundred of raifins, falks and all, and then fill the veffel with fine clear spring water; let it stand till you think it has done histing, then throw in two quarts of fine French brandy; put in the bung flightly, and in about three weeks or a month, if you are fure it has done fretting,

T 2

ftop it down close; let it sland fix months, peg it near the top, if you find it very fine and good, fit for drinking, bottle it off, or elfe ftop it up again, and let it stand fix months longer. It should stand fix months in the bottle. This is by much the best way of making it, as I have feen by experience, as the wine will be much stronger, but less of it: the different forts of raisins make aquite different wine; and after you have drawn offall the wine, throw on ten gallons of spring water; take off the head of the barrel, and stir it well twice a day, pressing the raisins as well as you can; let it stand a fortnight or three weeks, then draw it off into a proper vessel to hold it, and squeeze the raisins well; add two quarts of brandy, and two quarts of fyrup of elderberries, stop it close when it has done working, and in about three months it will be fit for drinking. If you do not chuse to make this second wine, fill your hogstread with spring water, and set it in the fun for three or four months, and it will make excellent vinegar.

How to preserve White Quinces whole.

TAKE the weight of your quinces in fugar, and put a pint of water to a pound of fugar, make it into a fyrup, and clarify it, then core your quince and pare it, put it into your fyrup, and let it boil till it be all clear, then put in three spoonfuls of jelly, which must be made thus: over night, lay your quince-kernels in water, then strain them, and put them into your quinces, and let them have but one boil afterwards.

How to make Orange Wafers.

TAKE the best oranges, and boil them in three or four waters, till they be tender, then take out the kernels and the juice, and beat them to pulp in a clean marble mortar, and rub them through a hair sheve; to a pound of this pulp take a pound and half of double-refined sugar, beaten and searced; take half of your sugar, and put it into your oranges, and boil it till it ropes; then take it from the fire, and when it is cold make it up in paste with the other half of your sugar; make but a little at a time, for it will dry too fast; then with a little rolling pin roll them as thin as tissany upon papers; cut them round with a little

drinking glass, and let them dry, and they will look very clear.

How to make Orange Cakes.

TAKE the peels of four oranges, being first pared, and the meat taken out, boil them tender, and beat them small in a marble mortar; then take the meat of them, and two more oranges, your feeds and tkins being picked out, and mix it with the peelings that are beaten; fet them on the fire, with a spoonful or two of orange-flower water, keeping it stirring till that moisture be pretty well dried up; then have ready to every pound of that pulp, four pounds and a quarter of double refined fugur, finely fearced: make your fagar very hot, and dry it upon the fire, and then mix it and the pulp together, and fet it on the fire again, till the fugar be very well melted, but be fure it does not boil : you may put in a little peel, small, shred, or grated, and when it is cold, draw it up in double papers; dry them before the fire, and when you turn them, put two together; or you may keep them in deep glasses or pots, and dry them as you have occasion.

How to make White Cakes like China Diffies.

TAKE the yolks of two eggs, and two spoonfuls of fack, and as much rose-water, some carraway-seeds, and as much flour as will make it a passe stiff enough to roll very thin; if you would have them like dishes, you must bake them upon dishes buttered. Cut them out into what work you please to candy them; take a pound of fine searced sugar persumed, and the white of an egg, or three or four spoonfuls of rose-water, thir it till it looks white; and when that passe is cold, do it with a feather on one side. This candied, let it dry, and do the other side so, and dry it also.

To make a Lemon Honeycomb.

TAKE the juice of one lemon, and sweeten it with fine sugar to your palate; then take a pint of cream, and the white of an egg, and put in some sugar, and beat r up; and as the froth rises, take it off, and put it on the juice of the lemon, till you have taken all

the cream off upon the lemon; make it the day before you want it, in a dish that is proper.

How to dry Cherries.

TAKE eight pounds of cherries, one pound of the best powdered sugar, stone the cherries over a great deep bason or glass, and lay them one by one in rows, and strew a little sugar: thus do till your bason is sult to the top, and let them stand till next day; then pour them out into a great posnet, fet them on the fire, let them boil very fast a quarter of an hour, or more; then pour them again into your bason, and let them stand two or three days; then take them out, lay them one by one on hair-sieves, and fet them in the sun, or an oven, till they are dry, turning them every day upon dry sieves; if in the oven, it must be as little warm as you can just feel it, when you hold your hand in it.

Hero to make fine Almond Cakes.

TAKE a pound of Jordan almonds, blanch them, beat them very fine with a little orange-flower-water to keep them from oiling; then take a pound and a quarter of fine fugar, boil it to a candy height: then put in your almonds; then take two fresh lemons, grate off the rind very thin, and put as much juice as to make it of a quick taste; then put it into your glasses, and set it into your flove, stirring them often, that they do not candy: so when it is a little dry, put it into little cakes upon sheets of glass to dry.

How to make Uxbridge-Cakes.

TAKE a pound of wheat flour, feven pounds of currants, half a nutmeg, four pounds of butter, rub your butter cold very well amongst the meal; dress your currants very well in the flour, butter, and seafoning, and knead it with so much good new yeast as will make it into a pretty high paste; usually two pennyworth of yeast to that quantity; after it is kneaded well together let it stand an hour to rise; you may put half a pound of paste in a cake.

How to make Mead.

TAKE ten gallons of water, and two gallons of honey, a handful of raced ginger; then take two lemons, cut them in pieces, and put them into it, boil it very well, keep it from ming; let it frand all night in the fame veffel you boil it in, the next morning barrel it up, with two or three spoonfuls of good yeast. About three weeks or a month after, you may, bottle it.

Marmala.le of Cherries.

TAKE five pounds of cherries, stoned, and two pounds of nard fugar; sinred your cherries, wet your fugar with the juice that runneth from them; then put the cherries into the fugar, and boil them pretty fait till it be a marmalade; when it is cold, put it up in glatles for use.

To dry Damofins. .

TAKE four pounds of damosins; take one pound of sine sugar, make a syrup of it, with about a pint of sair water; then put in your damosins; stir it into your hot syrup, so let them stand on a little sire, to keep them warm for half an hour; then put all into a bason, and cover them, let them stand till the next day; then put the syrup from them, and set it on the sire; and when it is very hot, put it on your damosins; this do twice a day for three days together; then draw the syrup from the damosins, and lay them if an earthen dish, and set them in an oven after bread is drawn; when the oven is cold, take them and turn them, and lay them upon clean dishes; set them in the sun, or in another oven till they are dry.

Marmalade of Quince White.

TAKE the quinces, pare them and core them, put them into water as you pare them, to be kept from blacking; then boil them fo tender that a quarter of straw will go through them; then take their weight of sugar, and beat them, break the quinces with the back of a spoon; and then put in the sugar, and let them boil sast uncovered, till they slide from the bottom of the pan; you may make paste of the same, only dry it in a stove, drawing it out into what form you please.

 $^{\mathrm{T}}$ $_{4}$

To preserve Apricots, or Plums, Green.

TAKE your plums before they have stones in them, which you may know by putting a pin through them; then coddle them in many waters, till they are as green as grafs; peel them and coddle them again; you must take the weight of them in sugar, and make a syrup; put to your sugar a jack of water, then put them in, set them on the fire to boil slowly, till they be clear, slimming them often, and they will be very green. Put them up in glasses, and keep them for use.

To preferve Cherries.

TAKE two pounds of cherries, one pound and anhalf of fugar, half a pint of fair water, melt your fugar in it; when it is melted, put in your other fugar and your cherries, then boil them foftly, till all the fugar be melted; then boil them faft, and fkim them; take them off two or three times and shake them, and put them on again, and let them boil fast; and when they are of a good colour, and the fyrup will stand, they are enough.

To preserve Barberries.

TAKE the ripest and best barberries you can find; take the weight of them in sugar; then pick out the feeds and tops, wet your sugar with the juice of them and make a syrup; then put in your barberries, and when they boil take them off and shake them, and settlem on again, and let them boil, and repeat the same, till they are clean enough to put into glasses.

Wiggs.

TAKE three-pounds of well-dried flour, one nutting, a little mace and falt, and almost half a pound of carraway-counts; mix these well together, and nick half a pound of butter in a pint of sweet thick cream, six spoonfuls of good sack, sour yolks and three whites of eggs, and near a pint of good light yeast; work these well together, and cover it, and set it down to the fire to rise; then let them rest, and lay the remainder, the half pound of carraways on the top of the wigg, and put them upon papers well floured and dried, and let them have as quick an oven as for tarts. To make Fruit Wafers; Codlins or Plums do tof.

TAKE the pulp of fruit, rubbed through a hair-fieve, and to three ounces of pulp take fix ounces of fugar, finely fearced; do your fugar very well, till it be very hot, heat the pulp also very hot, and put it to your fugar, and heat it on the fire till it be almost at boiling; then pour it on the glasses or trenchers, and fet it on the stove, till you see it will leave the glasses (but before it begins to candy) take them off, and turn them upon papers, in what form you please. You may colour them red with clove: gilli-slowers steeped in the juice of lemon.

To make German Puffs.

TAKE two spoonfuls of fine flour, two eggs beat well, half a pint of cream or milk, two ounces of melted butter, stir it all well together, and add a little salt or nutmeg, put them in tea-cups or little deep tin monlds, half sull, and bake them a quarter of an hour in a quick oven; but let it be not enough to colour them at top and bottom: turn them into a dish, and strew powder-sugar over them.

Cracknels.

TAKE half a pound of the whitest flour, and a pound of sugar beaten small, two ounces of butter cold, one spoonful of carraway-seeds, steeped all night in vinegar; then put in three yolks of eggs, and a little rose-water, work your paste all together; and after that beat it with a rolling-pin, till it be light; then roll it out thin, and cut it with a glass, lay it thin on plates buttered, and prick them with a pin; then take the yolks of two eggs, beaten with rose-water, and rub them over with it; then set them into a pretty quick oven, and when they are brown take them out and lay them in a dry place.

To make Orange Leaves.

TAKE your orange, and cut a round hole in the top, take out all the meat, and as much of the white as you can, without breaking the skin; then boilthem tender, shifting the water till it is not bitter, than take them up and wipe them dry; then take a pound

 T_{5}

of fine, sugar, a quart of water, or in proportion to the oranges; boil it, and take off the scum as, it riseth, then put in your oranges, and let them boil a little, and let them lie a day or two in the syrup; then take the yolks of two eggs, a quarter of a pint of cream (or more), beat them well together, then grate in two Naples biscuits (or white bread), a quarter of a pound of butter, and four spoonfuls of sack; mix it all together till your butter is melted, then fill the oranges with it, and bake them in a slow oven as long as you would a custard, then stick in some cut citron, and sill them up with sack, butter, and sugar grated over.

To make a Lemon Tower or Pudding.

GRATE the outward rind of three lemons; take three quarters of a pound of fugar, and the same of butter, the yolks of eight eggs, beat them in a marble mortar at least an hour, then lay a thin rich crust in the bottom of the dish you bake it in, as you may something also over it: three quarters of an hour will bake it. Make an orange-pudding the same way, but pare the rinds, and boil them first in several waters, till the bitterness is boiled out.

Hôrv to make the Clear Lemon Cream.

TAKE a gill of clear water, infuse it in the rind of a lemon, till it takes of it; then take the whites of fix eggs, the juice of sour lemons; beat all well together, and run them through a hair sieve, sweeten them with double-refined sugar, and set them on the fire, not too hot, keeping stirring; and when it is, thick enough, take it off.

Hory to make Chocolate.

TAKE fix pounds of cocoa-nuts, one pound of anifefeeds, four ounces of long pepper, one of cinnamon, a quarter of a pound of almonds, one pound of piftachios, as much achiote as will make it the colour of brick, three grains of mulk and as much ambergreafe, fix pounds of loaf fugar, one ounce of nutnegs, dry and beat them, and fearce them through a fine fieve; your almonds mult be beat to a passe, and mixed with the other ingredients; then dip your sugar in orange-flower or rose-water, and put it on a skillet, on a very gentle charcoal fire; then put in the spice, and stew it well together, then the musk and ambergrease, then put the cocoa-nuts last of all, then achiote, wetting it with the water the sugar was dipt in; stew all these very well together; over a hotter fire than before; then take it up, and put it into boxes, or what form you like, and set it to dry in a warm place. The pistachios and almonds must be a little beat in a mortar, then ground upon a stone.

Another IV ay to make Chocolate.

TAKE fix pounds of the best Spanish nuts, when parched, and cleaned from the hulls, take three pounds of sugar, two ounces of the best cinnamon, beaten and sisted very fine; to every two pounds of nuts put in three good vanelas, or more or less as you please; to every pound of nuts half a drachm of cardamum-seeds, very finely beaten and searced.

Cheefecakes without Currants. .

TAKE two quarts of new milk, fet it as it comes from the cow, with as little runnet as you can; when it is come, break it as gently as you can, and whey it well; then pass it through a hair-sieve, and put it into a marble mortar, and beat it into a pound of new butter, wasted in rose-water; when that is well mingled in the curd, take the volks of fix eggs, and the whites of three, beat them very well with a little thick cream and falt; and after you have made the? coffins, just as you put them into the crust (which; must not be till you are ready to fet them into the oven), then put in your eggs and fugar, and a whole nutmeg finely grated; stir them all well together, and fo fill your crufts; and if you put a little fine fugar fearced into the crust, it will roll the thinner and cleaner; three spoonfuls of thick sweet cream will be enough to beat up your eggs with:

How to preserve White Pear Plums:

TAKE the finest and clearest from specks you can get; to a pound of plums take a pound and a quar-

ter of sugar, the finest you can get, a pint and a quarter of water; silt the plums and stone them, and prick them sull of sioles, saving some sugar beat sine laid in a bason; as you do them, lay them in, and strew sugar over them; when you have thus done, have half a pound of sugar, and your water, ready made into a thin syrup, and a little cold; put in your plums with the slit side downwards, set them on the fire, keep them continually boiling, neither too slow nor too sast; take them often off, shake them round, and skim them well, keep them down into the syrup continually, for sear they lose their colour; when they are thoroughly scalded, strew on the rest of your sugar, and keep doing so till they are enough, which you may know by their glazing; towards the latter end boil them up quickly.

To preserve Currants.

TAKE the weight of the currants in sugar, pickout the seeds; take to a pound of sugar half a jack of water, let it melt, then put in your berries, and let them do very leisurely, skim them, and take them up, let the syrup boil; then put them on again, and when they are clear, and the syrup thick enough, take themoff, and when they are cold put them up in glasses.

To preserve Rasberries.

TAKE the rafberries that are not too ripe, and take the weight of them in fugar, wet your fugar with a little water, and put in your berries, and let them boil foftly, take heed of breaking them; when they are clear, take them up, and boil the fyrup till it bethick enough, then put them in again, and when they are cold put them up in glaffes.

To make Bisenit Bread.

TAKE half a pound of very fine wheat flour, and as much fugar finely fearced, and dry them very well before the fire, dry the flour more than the fugar; then take four new-laid eggs, take out the strains, then swing them very well, then put the sugar in, and swing it well with the eggs, then put the sour in it, and beat all together half an hour at the least; put in

fome anise seeds, or carraway-seeds, and rub the plates with butter, and set them into the oven.

To candy Angelica.

TAKE it in April, boil it in water till it be tender; then take it up and drain it from the water very well, then fcrape the outfide of it, and dry it in a clean cloth, and lay it in the fyrup, and let it lie in three or four days, and cover it close, the fyrup must be throng of sugar, and keep it hot a good while, and let it not boil, after it is heated a good while, lay it upon a pie-plate, and so let it dry; keep it near the fire lest it dissolve.

To preserve Cherries.

TAKE their weight in fugar before you flone them; when stoned, make your fyrup, then put in your cherries, let them boil stowly at the first, till they be thoroughly warmed, then boil them as fast as you can, when they are boiled clear, put in the jelly, with almost the weight in fugar, strew the fugar on the cherries; for the colouring you must be ruled by your eye; to a pound of fugar put a jack of water, strew the fugar on them before they boil, and put in the juice of currants soon after they boil.

To barrel Morello Cherries.

TO one pound of full ripe cherries picked from the stems, and wiped with a cloth, take half a pound of double-refined sugar, and boil it to a candy height, but not a high one, put the cherries into a small barrel, then put in the sugar by a spoonful at a time, till it is all in, and roll them about every day till they have done fermenting, then bung it up close, and they will be fit for use in a month. It must be an iron-hooped barrel.

To dry Pear Pluns.

TAKE two pounds of pear-plums to one pound of fugar, from them, and fill them every one with fugar, hay them in an earthen pot, put to them as much water as will prevent burning them, then let them in an oven after bread is drawn, let them fland till they are tender, then put them into a fleve to drain well from

the fyrup, then fet them in an oven again, until they he a little dry, then smooth the skins as well as you. can, and so fill them, then fet them in the oven again to harden, them wash them in water scalding hot, and dry them very well, then put them in the oven again very cool, to blue them; put them between two pewter dishes, and set them in the oven.

The Filling for the aforefaid Plums.

TAKE the plums, wipe them, prick them in the feams, put them in a pitcher, and fet them in a little boiling water, let them boil very tender, then pour most of the liquor from them, then take off the skins and the stones; to a pint of the pulp a pound of sugar well dried in the oven, then let it boil till the scnm rises, which take off very clean, and put into earthen plates, and dry it in an oven, and so fill the plums.

To candy Caffia:

TAKE as much of the powder of brown cassia as will lie upon two broad shillings, with what must and ambergrease as you think fitting, the cassia and perfume must be powdered together; then take a quarter of a pound of sugar, and boil it to a candy height; then put in your powder, and mix it well together; and pour it in pewter saucers or plates; which must be buttered very thin, and when it is cold it will slip out, the cassia is to be bought at London, sometimes it is in powder, and sometimes in a hard lump.

To make Carrasvay Cakes.

of coarse loas sugar well dried, and fine sisted; after the shour and sugar are sisted and weighed, then mingle them together, sist the shour and sugar together through a hair sieve, into the bowl you use it in; to them you must have two pounds of good butter, eighteen eggs, leaving out eight of the whites, to these you must have sour ounces of candied orange, sive or six ounces of carraway comsits; you must first work the butter with rose-water, till you can see none of the water, and your butter must be very soft; then put in flour and sugar, a literate and likewise

your eggs; but you must beat your eggs very well, with ten spoonfuls of sack, so you must put in each as you think sit, keeping it constantly beating with your hand, till you have put it into the hoop for the oven; do not put in your sweetmeats and feeds, till you are ready to put it into your hoops; you must have three or four doubles of cap paper under the cakes, and butter the paper and hoop; you must site some sine sugar upon your cake, when it goes into the oven.

To preserve Pippins in Slices.

WHEN your pippins are prepared, but not cored, cut them in flices, and take the weight of them in fugar, put to your fugar a pretty quantity of water, let it melt, and skim it, let it boil again very high, then put them into the fyrup when they are clear; lay them in shallow glasses, in which you mean to serve them up, then put into the syrup a candied orange-peel cut in little slices very thin, and lay about the pippin; cover them with syrup, and keep them about the pippin.

Sack Cream like Butter.

to it fix egg-yolks well beaten, fo let it boil up, then take it off the fire, and put in a little fack, and turn it; then put it in a cloth, and let the whey run from it; then take it out of the cloth, and feason it with rose water and sugar, being very well broken with a spoon; serve it up in the dish, and pink it as your would do a dish of butter, so send it in with cream and sugar.

Barley Cream.

TAKE a quart of French barley, boil it in three or four waters, till it be pretty tender; then fet a quart of cream on the fire with some mace and nutmeg; when the water begins to boil, drain out the barley from it, put in the cream, and let it boil till it be pretty thick and tender; then season it with sugar and salt. When it is cold, serve it up.

Almond Butter.

TAKE a quart of cream, put in some mace whole, and a quartered nutmeg, the yolks of eight eggs well beaten, and three quarters of a pound of almonds well blanched, and beaten extremely small, with a little rose-water and sugar; and put these all together, set them on the fire, and stir them till they begin to boil: then take it off, and you will find it a little cracked; so lay a strainer in a cullender, and pour it into it, and let it drain a day or two, till you see it is firm like butter; then run it through a cullender, then it will be like little comfits, and so serve it up.

Sugar Cakes.

TAKE a pound and a half of very fine flour, one pound of cold butter, half a pound of fugar, work all these well together into a paste, then roll it with the palms of your hands into balls, and cut them with a glass into cakes, lay them in a sheet of paper, with some flour under them, to bake them you may make tumblets, only blanch in almonds, and beat them small, and lay them in the midst of a long piece of paste, and roll it round with your singers, and cast them into knots, in what sashion you please; prick them and bake them.

Sugar Cakes another IT ay.

TAKE half a pound of fine sugar searced, and asmuch flour, two eggs beaten with a little rose-water, a piece of butter about the bigness of an egg, work them well together till they be a smooth passe; then make them into cakes, working every one with the palms of your hands; then lay them in plates; rubbed over with a little butter; so bake them in an oven little more than warm. You may make the knots of the same the cakes are made of; but in the mingling you must put in a few carraway feeds; when they are wrought to paste, roll them with the ends of your singers into small rolls, and make it into knots, lay them upon pie plates rubbed with butter, and bake them.

Clouted Cream.

TAKE four quarts of new milk from the cow, and put it in a broad earthen pan, and let it stand till the next day, then put it over a very flow fire for half an hour; make it nearly hot to fet the cream, then put it away till it is cold, and take the cream off, and beat it fmooth with a spoon. It is accounted in the West of England very fine for tea or coffee, or to put over fruit tarts or pies.

Quince. Cream.

TAKE your quinces, and put them in boiling water unpared, boil them apace uncovered, lest they discolour when they are boiled, pare them, beat themvery tender with fugar; then take cream, and mix it till it be pretty thick; if you boil your cream, with a little cinnamon, it will be better, but let it be cold before you put it to your quince.

Citron Cream.

TAKE a quart of cream, and boil it with three pennyworth of good clear ifinglass, which must be tied up in a piece of thin tiffany; put in a blade or two of mace strongly boiled in your cream and isinglass, till the cream be pretty thick; sweeten it to your tasse, with perfumed hard fugar; when it is taken off the fire, put in a little rose-water to your taste; then takea piece of your green freshest citron, and cut it in little bits, the breadth of point-dales, and about half as long; and the cream being first put into dishes, when it is half cold, put in your citron, fo as it may but fink from the top, that it may not be feen, and may he before it be at the bottom; if you wash your citron before in rose-water, it will make the colour better and fresher; so let it siand till next gay, where it may get no water, and where it may not be shaken. Cream of Apples, Quince, Goofeberries, Prunes, or Raspe-

TAKE to every quart of cream four eggs, being first well beat and strained, and mix them with a little cold cream, and putit to your cream, being first boiled with whole mace; keep it stirring, till you find it begins to thicken at the bottom and sides; your apples, quinces and berries, must be tenderly boiled, so as they will crush in the pulp; then season it with rose water and sugar to your taste, putting it into dishes; and when they are cold, if there be any rose-water and sugar which lies waterish at the top, let it be drained out with a spoon; this pulp must be made ready before you boil the cream; and when it is boiled, cover over your pulp a pretty thickness with your eggcream, which must have a little rose-water and sugar put to it.

Sugar Loaf Cream.

TAKE a quarter of a pound of hartshorn, and put it to a pottle of water, and fet on the fire in a pipkin, covered till it be ready to feeth; then pour off the water, and put a pottle of water more to it, and letit fland finimering on the fire till it be confumed to a pint, and with it two onnces of ifinglass washed in rose-water, which must be put in with the second water, then strain it, and let it cool, then take three. pints of cream, and boil it very well with a bag of. nutmeg, cloves, cinuamon and mace; then take a quarter of a pound of Jordan almonds, and lay them. one night in cold water to blanch, and when they are. blanched, let them lie two hours in cold water, then. take them out, and dry them in a clean linen cloth, and beat them in a marble mortar, with fair water or. rose-water, beat them to a very fine pulp, then take fome of the aforefaid cream well warmed, and put the pulp by degrees into it, flraining it through a cloth with the back of a fpoon, till all the goodness of the almonds be ftrained out into the cream, then feafon the cream with rofe-water and fugar; then take the atorefaid jelly, warm it till it diffolves, and feafon it with rose-water and sugar; and a grain of ambergrease or musk, if you please; then mix your cream and bjelly together very well, and put into glaffes well warmed (like fugar loaves) and let it fland all night, then put them out upon a plate or two, or a white china difft, and flick the cream with piony kernels, or ferve them in glaffes, one on every trencher.

Conferve of Roses boiled.

TAKE red roses, take off all the whites at the bottom, or elsewhere, take three times the weight of them in-sngar, put to a pint of roses a pint of water, skim it well, shred your roses a little before you put them into water, cover them, and boil the leaves tender in the water, and when they are tender put in your sugar, keep them stirring less they burn when they are tender, and the syrup be consumed. Put them up, and so keep them for use

How to make Orange Biscuits.

PARE your oranges, not very thick, put them into water, but first weigh your peels, let it stand over the fire, and let it boil till it be very tender; then beat it in a marble mortar, till it be a very fine smooth passe; to every ounce of peels put two ounces and a half of double refined sugar well searced, mix them well together with a spoon in the mortar, then spread it with a knife upon pie-plates, and set in an oven a little warm, or before the fire; when it feels dry upon the top, cut it into what sashion you please, and turn them into another plate, and set them in a stove till they be dry; where the edges look rough, when it is dry, they must be cut with a pair of scissors.

How to make Yellow Varnish.

TAKE a quart of spirit of wine, and put to it eight ounces of sandarach, shake it half an hour; next day it will be sit for use, but strain it sirst, take lamp-black, and put in your varnish about the thickness of a pan-cake, mix it well, but stir it not too fast, then do it eight times over, and let it stand till the next day, then take some burnt ivory, and oil of turpentine as sine as butter, then mix it with some of your varnish, till you have varnished it sit for polishing; then polishit with tripoly in sine slour, then lay it on the wood smooth, with one of the brushes, then let it dry, and do it so eight times at the least; when sit is very dry, lay on your varnish that is mixed, and when it is dry, polishit in a wet cloth dipped in tripoly, and rub it as hard as you would do platters.

How to make a pretty Varnish to colour little Baskets, Bowls, or, any Board where nothing hot is set on.

TAKE either red, black, or white wax, which colour you want to make, to every two onnces of fealing wax one ounce of spirit of wine, pound the wax fine, then sift it through a fine lawn sieve, till you have made it extremely fine, put it into a large phial with the spirits of wine, shake it, let it stand within the air of the sire forty-eight hours, shaking it often, then with a little brush rub your baskets all over with it; let it dry, and do it over a second time, and it makes them look very pretty.

How to cican Gold or Silver Lace.

TAKE alabaster finely beaten and searced, and put it into an earthen pipkin, and fet it upon a chasing-dish of coals, and let it boil for some time, thirring it often with a stick first, when it begins to boil, it will be very heavy; when it is enough you will find it in the stirring very light, then take it off the fire, by your lace upon a piece of stannel, and strew your powder upon it, knock it well in with a hard cloth brush, when you think it is enough, brush the powder out with a clean brush.

How to make Siveet Powder for Clothes.

TAKE orris-roots two pounds and a half, of lignum rodicum fix onnecs, of feraped cyprefs-roots three ounces, of damafk rofes, carefully dried, a pound and a half, of benjamin, four ounces and a half, of ftorax two ounces and a half, of fweet-marjoram three ounces, of labdanum one ounce, and a drachm of calamus aromaticus, and one drachm of musk cods, fix drachms of lavender and flowers, and melilet flowers, if you pleafe.

To clean White Sattins, Flowered Silks, isth Gold and Silver in them.

TAKE stale bread crumbled very sine, mixed with powder blue, rub it very well over the silk or sattin; then shake it well, and with clean soft cloths dust it well; is any gold or silver slowers, afterwards take a piece of crimson in grain velvet, and rub the slowers with it.

To keep Arms, Iron, or Steel, from rusting.

TAKE the filings of lead, or dust of lead, finely beaten in an iron mortar, putting to it oil of spike, which will make the iron smell well, and if you oil your arms, or anything that is made of iron or steel, you may keep them in moist airs from rusting.

The Jews Way to pickle Beef, which will go good to the West Indies, and keep a Year good in the Pickle, and with Care will go to the East Indies.

TAKE any piece of beef without bones, or take the bones out if you intend to keep it above a mouth; take mace, cloves, nutmeg, and pepper, and juniperberries beat fine, and rub the beef well, mix falt and Jamaica pepper, and bay-leaves, let it be well feafoned, let it lie in this feafoning a week or ten days, throw in a good deal of garlick and shalot, boil some of the best white-wine vinegar, lay your meat in a pan or good veffel for the purpose, with the pickle, and when the vinegar is quite cold, pour it over, cover it close. If it is for a voyage, cover it with oil, and let the cooper hoop up the barrel very well. . This is a good way in a hot country, where meat will not keep, then it must be put into the vinegar directly with the feafoning, then you may either roast or stew it, but it is best stewed, and add a good deal of onion and parsley chopped fine, some white wine, a little catchup, truf-Hes and morels, a little good gravy, a piece of butter rolled in flour, or a little oil, in which the meat and onions ought to flew a quarter of an hour before the other ingredients are put in, then put all in, and flir it together, and let it few till you think it is enough. This is a good pickle in a hot country, to keep beef or veal that is dressed, to eat cold.

How to make Cyder.

AFTER all your apples are bruifed, take half of your quantity and fqueeze them, and the juice you prefs from them pour upon the others half bruifed, but not fqueezed in a tub for the purpose, having a tap at the bottom, let the juice remain upon the apples three or four days, then pull out your tap, and let your

juice run into some other vessel set under the tub to receive it, and if it runs thick, as at the first it will, pour it upon the apples again, till you fee it run clear, and as you have a quantity, put it into your vessel, but do not force the cyder, but let it drop as long as it will of its own accord: having done this, after you perceive that the sides begin to work, take a quantity of ifinglass, an ounce will ferve forty gallons, insufe this in some of the cyder till it be dissolved; put to an onnce of isinglass a quart of cyder, and when it is diffolved, pour it into the vessel, and stop it close for two days, or fomething more; then draw off the cyder into another vessel, this do so often till you perceive your cyder to be free from all manner of fediment, that may make it ferment and fret itself; after Christmas you may boil it. You may, by pouring water on the apples and preffing them, make a pretty small cyder; if it be thick and muddy, by using isinglass you may make it as clear as the rest, you must dissolve the ifinglass over the fire, till it be jelly.

For fining Cyder.

TAKE two quarts of skim-milk, four ounces of isinglass, cut the isinglass in pieces, and work it lukewarm in the milk over the fire; and when it is dissolved, then put it cold into the hogshead of cyder, and take a long slick, and stir it well from top to bottom, for half a quarter of an hour.

After it has fined.

TAKE ten pounds of raisins of the sun, two ounces of turmerick, half an ounce of ginger beaten, then take a quantity of raisins, and grind them as you do mustard seed in a bowl, with a little cyder, and so the rest of the raisins, then sprinkle the turmerick and ginger amongst it; then put all into a fine canvass bag, and lang it in the middle of the hogshead close, and let it lie. After the cyder has stood thus a fortnight or a month, then you may bottle it at your pleasure.

To make Chouder, a Sea Dift.

TAKE a belly piece of pickled pork, flice off the fatter parts, and lay them at the bottom of the kettle, firew over it onions, and fuch sweet herbs as you can procure, take a middling large cod, bone and flice it, as for crimping, pepper, salt, all-spice, and flour it a sittle, make a layer with part of the flices, upon that a slight layer of pork again, and on that a layer of biscuit and so on, pursuing the like rule, until the kettle is filled to about four inches, cover it with nice paste, pour in about a pint of water, lute down the cover of the kettle, and let the top be supplied with live wood embers. Keep it over a flow fire about sour hours.

When you take it up, lay it in the dish, pour in a glass of hot Madeira wine, and a very little India pepper, if you have oysters, or trustles or morels, it is still better, thicken it with butter. Observe before you put this sauce in, to skim the stew, and then lay on the crust, and send it to table reverse as in the kettle, cover it close with the passe, which should be brown.

To clarify Sugar after the Spanish Way.

TAKE one pound of the best Lisbon sugar, nineteen pounds of water, mix the white and shell of an egg, then beat it up to a lather, then let boil, and strain it off, you must let it simmer over a charcoal fire till it diminish to half a pint, then put in a large spoonful of orange-slower water.

To make Spanish Fritters.

TAKE the infide of a roll, and flice it in three: then foak it in milk, then pass it through a batter of eggs, fry them in oil, when almost done, repass them in another batter, then let them fry till they are done, draw them off the oil, and lay them in a dish, over every pair of fritters you must throw cigamon, small coloured sugar plums, and clarified sugar.

To fricafry Pigeons the Italian Way.

green peas, and be them fry in the oil till they are almost ready to be reft; then put some boiling water to them, season with falt, pepper, onions, garlick, parsley, and veregir. Veal and lamb do the same way, and thicker with yolks of eggs.

Pickled Beef for present Use.

cloves, for the with falt, Jamaica pepper, mace, and ions arlick pounded, cover the meat with white-wine, via gar, and Spanish thyme, you must take care to turn the meat every day, and add more vinegar, if required for a fortnight, then put it in a stew-pan, and cover is 'ofe, and let it simmer on a slow fire for six hours, they a good quantity of onious, it will be more palatable.

"Beef Steaks after the French Way.

TAKE some beef steaks, broil them till they are its one, while the steaks are doing, have ready in a steep pan some red-wine, a spoonful or two of gravy, season it with salt, pepper, some shalots, then take the steaks, and cut in squares, and put in the sauce; you must put some vinegar, cover it close, and let it summer on a slow sire half an hour.

A Capon done after the French Way.

TAKE a quart of white wine, feafon the capon with falt, cloves, and whole pepper, a few shalots; then put the capon in an earthen pan; you must take care it has not room to shake, it must be covered eluse, and done on a slow charcoal fire.

To make Hamburgh Saufages.

TAKE a pound of beef, mince it very small, with half a pound of the best suer, then mix three quarters of a pound of suer, cut in large pieces, then scason it with pepper, cloves, nutmeg, a great quantity of garlick cut small, some white wine vinegar, some bay-salt, and common salt, a glass of red-wine, and one

of rum; mix all these very well together; then take the largest gut you can find, and stuff it very tight; then hang it up in a chimney, and smoke it with fawdust for a week or ten days; hang them in the air till they are dry, and they will keep a year. They are very good boiled in peas-pottage, and roasted with toasted bread under it, or in an amlet.

Saufages after the German Way.

TAKE the crumb of a twopenny loaf, one pound of fuet, half a lamb's lights, a handful of parsley, some thyme, marjory, and onion; mince all very small, then season it with salt and pepper. These must be stuffed in a sheep's gut; they are fried in oil or melted suet, and are only fit for immediate use.

A Turkey stuffed after the Hamburgh Way.

TAKE one pound of beef, three quarters of a pound of fuet, mince it very small, season it with falt, pepper, cloves, mace, and sweet marjoram; then mix two or three eggs with it, loofen the skin all round the turkey, and stuff it. It must be roasted.

Chickens dressed the French Way.

TAKE them and quarter them, then broil, crumble over them a little bread and parsley; when they are half done, put them in a stew-pan with three or four spoonfuls of gravy, and double the quantity of white-wine, falt, and pepper, fome fried veal-balls, and some suckers, onions, flialots, and some green geoseberries or grapes when in season; cover the para close, and let it stew on a charcoal fire for an hour; thicken the liquor with the yolks, of eggs, and the juice of lemon; garnish the dish with fried suckers, fliced lemon, and the livers.

A Calf's Head dreffed after the Dutch Way. -

TAKE half a pound of Spanish peas, lay them in water a night; then one pound of whole rice, mixt the peas and rice together, and lay it round the head in a deep diffi; then take two quarts of water, feafoned with pepper and falt, and coloured with faffron;

Chickens and Turkies, dreffed after the Dutch Way.

BOIL them, feafon them with falt, pepper, and cloves; then to every quart of broth, put a quarter of a pound of rice or vermicelli: it is eat with fugar and cinnamon. The two last may be left out.

To make a Fricosee of Calves Feet and Chaldron, after the Italian Way.

TAKE the crumb of a three-penny loaf, one pound of fuet, a large onion, two or three handfuls of parfley, mince it very small, season it with falt and pepper, three or four cloves of garlic, mix with eight or ten eggs; then stuff the chaldron; take the feet and put them in a deep stew-pan; it must stew upon a slow sire till the bones are loose; then take two quarts of green peas, and put in the liquor; and when done, you must thicken it with the yolks of two eggs, and the juice of a lemon. It must be seasoned with pepper, salt, mace, and onion, some parsley and garlick. You must serve it up with the abovesaid pudding in the middle of the dish, and garnish the dish with fried suckers and sliced onions.

To pickle the fine Purple Cabbage, so much admired at the great Tables.

TAKE two cauliflowers, two red cabbages, half a peck of kidney beans, fix fticks, with fix cloves of garlick on each ftick; wash all well, give them one boil up, then drain them on a fieve, and lay them leaf by leaf upon a large table, and falt them with bayfalt; then lay them a drying in the fun, or in a flow oven, until as dry as cork.

To make the Pickle.

TAKE a gallon of the best vinegar, with one quart of water, and a handful of salt, and an ounce of pepper; boil them, let it stand till it is cold, then take a quarter of a pound of ginger, cut in pieces, salt it, let it stand a week; take half a pound of mustard-feed, wash it, and lay it to dry; when very dry, bruise half of it, when half is ready for the jar, lay a row of cabbage, a row of caulislowers and beans, and throw betwixt every row your mustard-feed, some

black pepper, some Jamaica pepper, some ginger, mix an ounce of the root of turmerick powdered; put in the pickle, which must go over all. It is best when it hath been made two years, though it may be used the first year.

To raife Mushrooms.

COVER an old hot-bed three or four inches thick with fine garden mould, and cover that three or four inches thick with mouldy long muck, of a horfe muck-hill, or old rotten stubble; when the bed has lain some time thus prepared, boil any muslirooms that are not fit for use, in water, and throw the water on your prepared bed; in a day or two after, you will have the best small button mushrooms.

The Stag's Heart Water.

TAKE balm four handfuls, sweet marjoram one handful, rosemary slowers, clove-gillistowers dried, dried rofe-buds, borrage-flowers, of each an ounce : marigold flowers half an ounce, lemon-peel two ounces, mace and cardamum, of each thirty grains; of cinnamon fixty grains, or yellow and white fanders, of each a quarter of an ounce, shavings of hartshorn an ounce: take nine oranges, and put in the peel, then cut them in small pieces; pour upon these two quarts of the best Rhenish, or the best whitewine; let it infuse three or four days, being very close Ropped in a cellar or cool place: If it infuse nine or ten days, it is the better.

Take a stag's heart, and cut off all the sat, and cut. it very small, and pour in so much Rhenish or whitewine as will cover it; let it stand all night close covered in a cool place; the next day add the aforefaid things to it, mixing it very well together; adding to it a pint of the best rose-water, and a pint of the juice of celandine: if you please you may put in ten grains of faffron, and fo put it in a glass still, distilling in water, raising it well to keep in the steam, both of

the fill and receiver.

To make Angelica Water.

TAKE eight handfuls of the leaves, wash them and cut them, and lay them on a table to dry; when they are dry put them into an earthen pot, and put to them four quarts of strong wine lees; let it stay for twenty-four hours, but stir, it twice in the time; then put it into a warm still or an alembic, and draw it off; cover your bottles with a paper, and prick holes in it; so let it stand two or three days; then mingle it all together, and sweeten it; and when it is settled, bottle it up, and stop it close.

To make Milk-Water.

TAKE the herbs agrimony, endive, fumitory, baum, elder-flowers, white nettles, water-creffes, bank creffes, fage, each three handfuls; eye-bright, brooklime, and celandine, each two handfuls; the rofes of yellow-dock, red-madder, fennel, horfe radifli, and liquorice, each three onnces; raifins floned one pound, nutmegs fliced, Winter's bark, turmerick, galangal, each two drachms; carraway and fennel-feed three ounces, one gallon of milk. Diffil all with a gentle fire in one day, You may add a handful of May wormwood.

To make Slip-coat Cheefe.

TAKE fix quarts of new milk hot from the cow, the stroakings, and put to it two spoonfuls of rennet; and when it is hard coming, lay it into the fat with a spoon, not breaking it at all; then press it with a sour pound weight, turning of it with a dry cloth once an hour, and every day shifting it into fresh grass. It will be ready to cut, if the weather be hot, in fourteen days.

To make a Brick-Bat Cheefe. It must be made in September.

TAKE two gallons of new milk, and a quart of good cream, heat the cream, put in two spoonfuls of rennet, and when it is come, break it a little, then put it into a wooden mould, in the shape of a brick. It must be half a year old before you eat it; you must press it a little, and so dry it.

To make Cordial Poppy Water.

TAKE two gallous of very good brandy, and a peck of poppies, and put them together in a widemouthed glass, and let them stand forty-eight hours, and then strain the poppies out; take a pound of raisins of the fun, stone them, and an ounce of coriander-feed, an ounce of sweet-sennel seeds, and an ounce of liquorice sliced, bruise them all together, and put them into the brandy, with a pound of good powder sugar, and let them straid sour or eight weeks, shaking it every day; and then strain it off, and bottle it close up for use.

To make White Mead.

TAKE five gallons of water, add to that one gallon of the best honey; then set it on the sire, boil it together well, and skim it very clean; then take it off the fire, and set it by; then take two or three races of ginger, the like quantity of cinnamon and nutnegs, bruise all these grossly, and put them in a little Holland bag in the hot liquor, and so let it stand close covered till it be cold; then put as much ale-yeast to it as will make it work. Keep it in a warm place, as they do ale; and when it has wrought well, tun it up; at two months you may drink it, having been bottled a month. If you keep it four months, it will be the better.

To make Brown Pottage.

TAKE a piece of lean gravy-beef, and cut it into thin collops, and hack them with the back of a cleaver; have a ftew-pan over the fire, with a piece of butter, a little bacon cut thin; let them be brown ever the fire, and put in your beef, let it ftew till it be very brown; put in a little flour, and then have your broth ready, and fill up the ftew-pan; put in two onions, a bunch of fweet herbs, clove, mace, and pepper; let all ftew together an hour covered, then have your bread ready toafted hard to put in your dish, and strain some of the broth to it, through a fine fieve; put a fowl of some fort in the middle, with a little boiled spinach minced in it; garnishing your dish with boiled lettness, spinach, and lemon.

U 3

To make White Barley Pottage, with a large Chicken in the Middle,

FIRST make your stock with an old hen, a knuckle of veal, a scrag end of mutton, some spice, sweet herbs, and onions; boil all together, till it be strong enough, then have your barley ready boiled very tender and white, and strain some of it through a cullender; have your bread ready toasted in your dish, with some sine green herbs, minced chervil, spinach, sorrel; and put into your dish some of the broth to your bread, herbs, and chicken, then barley strained, and re-strained; stew all together in the dish a little while; garnish your dish with boiled letuces, spinach, and lemon.

To make a Frangas Incopades.

TAKE three quarters of a pound of lean bacon or ham, two large onions fliced, four shalots, and two quarts of water, with alittle beaten pepper, cloves, and mace, and a pennyworth of saffron, siew it gently till it is reduced to three pints, and strain it through a sieve; cut two sowls, as for a fricasee, and stew them in the broth till they are tender; mix two spoonfuls of slour in two spoonfuls of vinegar, and beat it up with some of the liquor till it is quite smooth; and mix the whole together, and boil it for ten minutes gently; put sippets in a soup-dish, and pour it all over them. You may add finall force-meat balls, if you please in it; or you make it of yeal made in the form of yeal olives; and you may send it in a tureen, if you like.

To make a Scotch Haggass.

TAKE the lights, heart, and chitterlings of a calf, chop them very fine, and a pound of fuet chopped fine: feafon with pepper and falt to your palate; mix in a pound of flour, or oatmeal, roll it up, and put it into a calf's bag, and boil it; an hour and a buff will do it. Some add a pint of good thick cream, and put in a little beaten mace, cloves, or nutneg; all-fpice is very good in it.

To make it freet with Fruit.

TAKE the meat and ruct as above, ... ' Sour, with beaten mace, cloves, and nut.neg, to your palate, a

pound of currants washed very clean, a pound of raifins stoned and chopped fine, half a pint of fack; mix all well together, and boil it in the calf's bag two hours. You must carry it to table in the bag it was boiled in.

To make Sour Crout.

TAKE your fine hard white cabbage, cut them very small, have a tub on purpose with the head out, according to the quantity you intend to make; put them in the tub; to every four or five cabbages throw in a handful of falt; when you have done as many as you intend, lay a very heavy weight on them, to press them down as flat as possible, throw a cloth on them and lay on the cover; let them stand a month, then you may begin to use it. It will keep twelve months; but be fure to keep it always close covered, and the weight on it; if you throw a few carraway-feeds pounded fine amongst it, they give it a fine flavour. The way to dress it is with a fine fat piece of beef flewed together. It is a dish much made use of amongst the Germans, and in the Northern countries where the frost kills all the cabbages; therefore they preserve them in this manner before the frost takes them.

Cabbage-stalks, cauliflower-stalks, and artichoke-stalks, peeled, and cut fine down in the same manner, are very good.

To keep Green Peas, Beans, &c. and Fruit, fresh and good till Christmas.

OBSERVE to gather all your things on a fine clear day, in the increase or full moon; take well-glazed earthen or stone pots quite new, that have not been laid in water, wipe them clean, lay in your fruit very carefully, and take great care none is bruised or damaged in the least, nor too ripe, but just in their prime; stop down the jars close, and pitch it, and tie a leather over. Do kidney beans the same; bury two seet deep in the earth, and keep them there till you have occasion for them. Do peas and beans the same way, only keep them in the pods, and do not let your peas be either too young or too old; the one will run to

water, and the other the worms will eat; as to the two latter, lay a layer of fine writing-fand, and a layer of pods, and fo on till full; the rest as above. Flowers you may keep the same way.

To make Paco-lilla, or Indian Pickle, the same the Man-

goes come over in .-

TAKE a pound of race-ginger, and lay it in water one night; then scrape it, and cut it in thin slices, and put to it some salt, and let it stand in the sun to dry; take long-pepper two ounces, and do it as the ginger. Take a pound of garlick, and cut it in thin slices, and salt it, and let it stand three days; then wash it well, and let it be salted again, and stand three days more; then wash it well, and drain it, and put it in the sun to dry: take a quarter of a pound of mustard-seeds bruised, and half a quarter of an ounce of turnerick, put these ingredients, when prepared, into a large stone or glass jar, with a gallon of very good white-wine vinegar, and stir it up very often for a fortnight, and tie it up close.

In this pickle you may put white cabbage, cut in quarters, and put in a brine of falt and water for three days, and then boil fresh salt and water, and just put in the cabbage to scald, and press out the water, and put it in the fun to dry, in the same manner as you do caulissowers, cucumbers, melons, apples, Frenchbeans, plums, or any fort of fruit. Take care they are well dried before you put them into the pickle; you need never empty the jar, but as the things come in season, put them in, and supply it with vinegar as

- often as there is occasion.

If you would have your pickle look green, leave out the turmerick, and green them as usual, and jut

them into this pickle cold.

In the above you may do walnuts in a jar by themfelves; put the walnuts in without any preparation, tied close down, and kept for some time.

To preferve Cucumbers equal with any Italian Sweetmeat.

TAKE fine young gerkins, of two or three different fizes; put them into a stone jar, cover them well with punc-leaves, fill the jar with spring water, coverit

close; let it stand near the fire so as to be quite warm, for ten days or a fortnight; then take them 'out; and throw them into fpring water; they will look quite yellow, and stink, but you must not mind that. Have ready your preferving pan; take them out of that water, and put them into the pan, cover them well with vine-leaves, fill it with fpring-water, fet it over a charcoal fire, cover them close, and let them finmer very flow; look at them often, and when you fee them turned quite of a fine green, take off the leaves, and throw them into a large fieve; then into a coarfe cloth, four or five times doubled; when they are cold, put them into the jar, and have ready your fyrup, made of double-refined fugar; in which boil a great deal of lemon peel, and whole ginger; pour it hot over them, and cover them down close: do it three times; pare your lemon-peel very thin, and cut them in long thin bits, about two inches long: the ginger must be well boiled in water before it is put in the lyrup. Take long cucumbers, cut them in halves, scoop out the infide; do them the same way: they eat very fine in minced pies or puddings; or boil the fyrup to a candy, and dry them on fieves.

The Jews way of preferving Salmon, and all Sorts of Fift.

TAKE either falmon, cod, or any large fish, cut off the head, wash it clean, and cut it in slices as crimped cod is, dry it very well in a cloth; then flour it, and dip it in yolks of eggs, and fry it in a great deal of oil, till it is of a fine brown, and well done; take it out, and lay it to drain, till it is very dry and cold. Whitings, mackarel, and flat fish, are done whole. When they are quite dry and cold, lay them in your pan or vessel, throw in between them a good deal of mace, cloves, and sliced nuture, a few bay-leaves: have your pickle ready made of the best white-wine vinegar, in which you must boil a great many cloves of garlick and shalot, black and white pepper, Jamaica and long pepper, juniper-berries and salt; when the garlick begins to be tender, the pickle is cnough; when it is quite cold, pour it on your fish, and a little

U

oil on the top. They will keep good a twelve-month, and are to be eat cold with oil and vinegar; they will go good to the East Indies. All forts of fish fried well in oil, eat very fine cold with shalot, or oil and vinegar. Observe in the pickling of your fish to have the pickling ready; first put a little pickle in, then a layer of fish, then pickle, then a little sish, and so lay them down very close, to be very well covered, put a little saffron in the pickle. Frying sish in common oil is not so expensive with care; for present use a little does, and if the cook is careful not to burn the oil, or black it, it will fry them two or three times.

To preferve Tripe to go to the East Indies.

GET a fine belly of tripe, quite fresh, take a sour gallon cask well hooped, lay in your tripe and have your pickle ready, made thus: take seven quarts of springwater, and put as much falt into it as will make an egg swim, that the little end of the egg may be about an inch over the water (you must take care to have the fine clear salt, for the common salt will spoil it); add a quart of the best white-wine vinegar, two sprigs of rosemary, an ounce of all-spice, pour it on your tripe, let the cooper sasten the cask down directly; when it comes to the Indies, it must not be opened till it is just going to be dressed, for it will not keep after the cask is opened. The way to dress it is, lay it in water half an hour, then fry it or broil it as we do here.

The Manner of dreffing various Sorts of dried Fifth, as Stock-fifth, Cod, Salmon, Whitings, &c.

The general Rule for fleeping of dried Fish, the Stock-fish excepted.

ALL the kinds, except flock-fish, are salted, or either died in the sun, as the most common way, or in prepared kilns, or by the smoke of wood fires in chimney-corners, and, in either case, require the being softened and sreshened in proportion to their bulk, their nature or dryness; the very dry fort, as bacalao, cod-fish, or whiting, and such like should be steeped in luke-warm milk and water; the steeping kept as near as possible to an equal degree of heat. The

largest fish should be steeped twelve; the small, as whiting, &c. about two hours; the cod are therefore laid to steep in the evening, the whitings, &c. in the morning before they are to be dreffed; after the time of steeping, they are to be taken out, and hung up by the tails until they are dreffed; the reason of hanging them up is, that they fosten equally as in the steeping, without extracting too much of the relish, which would make them infipid; when thus prepared, the fmall fith, as whiting, tulk, and fuch like, are floured and laid on the gridiron, and when a little hardened on the one fide, must be turned and basted with oil upon a feather; and when basted on both fides, and well hot through, taken up, always obferving, that as fweet-oil supplies and supplies the fish with a kind of artificial juices, so the fire draws out those juices, and hardens them; therefore be careful not to let them broil too long; no time can be prescribed, because of the difference of fires, and various bigness of the fish. A clear charcoal fire is much the best, and the fish kept at a good distance to broil gradually: the best way they know when they are enough is, they will swell a little in the basting, and you must not let them fall again.

The fauces are the fame as usual to falt-fish, and

garnish with ovsters fried in batter.

But for a supper, for those that like sweet-oil, the best sauce is oil, vinegar and mustard, beat up to a

confistence, and ferved up in faucers.

If boiled, as the great fish usually are, it should be in milk and water. but not so properly boiled, as kept just simmering over an equal fire; in which way, half an hour will do the largest fish, and size minutes the smallest. Some people broil both forts after simmering, and some pick them to pieces, and then toss them up in a pan with fried onions and apples.

They are either way very good, and the choice depends on the weak or firong flomachs of the enters,

Dried Salmon must be differently managed.

FOR though a large fish, they do not require more steeping than a whiting; and when laid on the gridiron, should be moderately peppered.

The Dried Herring,

INSTEAD of milk and water, flould be fleeped the like time as the whiting, in small-beer; and to which, as to all kinds of broiled falt-fish, sweet-oil will always be found the best basting, and no ways affect even the delicacy of those who do not love oil.

Stock Fift

ARE very different from those before mentioned; they being dried in the frost without salt, are in their kind very insipid, and are only eatable by the ingredients that make them so, and the art of cookery: they should be first beat with a sledge hammer on an iron anvil, or on a very solid smooth oaken block; and when reduced almost to atoms, the skin and the bones taken away and the remainder of the fish steeped in milk and water-until very soft; then strained out, and put into a soup dish with new milk, powdered cinnamon, mace, and nutmeg, the chief participations; a paste round the edge of the dish, and put in a temperate oven to simmer for about an hour, and then served up in place of pudding:

N. B. The Italians ear the skin boiled, either hotor cold, and most usually with oil and vinegar, pre-

ferring the skin to the body of the fish.

The Way of curing Mackarel.

BUY them as fresh as possible, split them down the backs, open them slat, take out the guts, and wash the sish avery clean from the blood, hang them up by the tails to drain well; do this in the cool of the evening, or in a very cool place; strew salt at the bottom of the pan, sprinkle the sish well with clean salt, lay them in the pan belly to belly, and back to back; let them lie in the falt about twelve hours, wash the salt clean off in the pickle, hang them again up by the tails half an hour to drain; pepper the insides moderately and lay them to dry on inclining stones facing the sum is never leaving them out when the sun is off, nor lay them out before the sun has dispersed the dews, and the stones you lay them on be dry and wash. A week's time of sine weather persectly cures them; when

cd; hang them up by their tails, belly to belly, in a very dry place, but not in fea-coal fmoke, it will fpoil their flavour.

To drefs cured Mackarel:

EITHER fry them in boiling oil, and lay them to drain, or broil them before, or on a very clear fire, in the last case, baste them with oil and a seather, sauce will be very little wanting, as they will be very moist and mellow, if good in kind; otherwise you may use melted butter and crimped parssey.

Calves Feet Sterved.

CUT a calf's foot into four pieces, put it into a fauce-pan, with half a pint of foft-water, and a middling potatoe, scrape the outside skin clear off, slice it thin, and a middling onion peeled and sliced thin, some beaten pepper and salt, cover it close, and let it stew very softly for about two hours after it boils, be sure to let it simmer as softly as you can, eat it without any other sauce: it is an excellent dish.

To make Fricandillas.

TAKE two pounds of lean veal; and halfa pound: of kidney fuet chopped small, the crumb of a two-penny French roll, soaked in hot milk, and squeeze the milk out, put it to the veal, season it pretty high with pepper and salt; and grated nutmeg, make it it into balls as big as a tea cup, with the yolks of eggs over it, and fry them in butter till they are of a sine light brown, have a quart of veal broth in a stew-pan, stew them gently three quarters of an hour, thicken it with butter rolled in flour, and add the juice of half a lemon, put it in a dish with the sauce over, and garnish with notched lemon and beet-root.

To make a fine Bitter.

TAKE an ounce of the finest Jesuit powder, half a quarter of an ounce of snake root powder, half a quarter of an ounce of salt of wormwood, half a quarter of saffron, half a quarter of cochineal, put it into a quart of the best brandy, and let it stand twenty-

four hours; every now and then shaking the bot-

An approved Method practifed by Mrs. Dukely, the Queen's Tyre-Woman, to preferve Hair, and make it grow thick.

TAKE one quart of white-wine, put in one handful of rosemary flowers, half a pound of honey, distill them together, then add a quarter of a pint of oil of sweet almonds, shake it very well together, put a little of it into a cup, warm it blood warm, rub it well on your head, and comb it dry.

To make Carolina Snow-Balls.

TAKE half a pound of rice, wash it clean, divide it into six parts, take six apples, pare them, and scoop out the core, in which place put a little lemon peel shred very sine; then have ready some thin cloths to tie the balls in, put the rice in the cloth, and lay the apple on it, tie them up close, put them into cold water, and when the water boils, they will take an hour and a quarter boiling: be very careful how you turn them into the dish that you do not break the rice, and they will look as white as snow, and make a very pretty dish. The sauce is, to this quantity, a quarter of a pound of fresh butter, melted thick, a glass of white-wine, a little nutmeg and beaten cinnamon, made very sweet with sugar, boil all up together, and pour it into a bason, and fend it to table.

A Carolina Rice Pudding.

TAKE half a pound of tice, wash it clean, put it into a sauce-pan, with a quart of milk, keep stirring it till it is very thick, take great care it does not burn, then turn it into a pan, and grate some nutmeg into it, and two tea-spoonfuls of beaten cinnamon, a little lemon-peel shred sine, six apples pared and chopped small, mix all together with the yolks of three eggs, and sweeten to your palate, then tie it up close in a cloth, put it into boiling water, and be sure to keep it boiling all the time; an hour and a quarter will boil it. Melt butter and pour over it, and throw some sine sugar all over it, a little wine in the sauce will be a great addition to it.

To diftil Treacle Water Lady Monmouth's Way.

TAKE three ounces of hartshorn, shaved and boiled in borrage water, or succory, wood forrel or respice water, or three pints of any of these waters boiled to a jelly, and put the jelly and hartshorn both into the still, and add a pint more of these waters when you put it into the still; take the roots of elecampane, gentian, cypress tuninfil, of each an ounce; blessed thisse called carduus, and angelica, of each an ounce; forrel roots two ounces, balm, sweet marjoram, and burnet, of each half a handful; lily-comvally slowers, borrage, bugloss, rosemary, and marigold slowers, of each two ounces; citron-rinds, carduus seeds, and citron-seeds, alkermes berries, and cochineal, each of these an ounce.

Prepare all these Simples thus:

GATHER the flowers as they come in feafon, and put them in glasses with a large mouth, and put with them as much good fack as will cover them, and tie up the glaffes close with bladders wet in the fack, with a cork and leather tie it up close, adding more flowers and fack as occasion is, and when one glass is full, take another, till you have your quantity of flowers to distil, put cochineal into a pint bottle, with half a pint of fack, and tie it up close with a bladder under the cork, and another on the top, wet with fack, tied up close with brown thread, and then cover it up close with leather, and bury it standing upright in a bed of hot horfe-dung for nine or ten days, look at it, and if dissolved, take it out of the dung, but do not open it till you distil, slice all the roses, beat the feeds and the alkermes berries, and put them into another glass; amongst all, put no more fack than needs; and when you intend to distil, take a pound of the best Venice treacle, and dissolve it in fix pints of the best white wine, and three of red rose-water, and put all the ingredients into a bason, and stirthem all together, and distill them in a glass still, balneum Mariæ, open not the ingredients till the same day you



THE ORDER OF A

MODERN BILL OF FARE,

FOR EACH MONTH,

In the Manner the Dishes are to be placed upon the Table.

FOR

JANUARY.

FIRST COURSE.

Leg of Lamb.
Chicken and Veal
Pie.
Tongue.
Raifolds.
Vermicelli Soup.

Chefnut Soup.
Boiled Chickens.
Roafted Beef.
Scotch Collops.

SECOND COURSE.

Roafted Turkey.

Marinated Smelts. Tartlets. Mince Pies.
Roaft Sweetbreads. Stands of Jellies. Larks.
Almond Tort. Maids of Honour. Lobsters:
Woodcocks.

THIRD COURSE.

Morels.

Artichoke Bottoms. Dutch Beef
feraped. Macaroni.

Custards. Cut Pastry. Black Caps.
Scolloped Oysters. Potted Chars. Stewed Celery.
Rabbit Frieasced.

N. B. In your first course always observe to send up all Kinds of Garden Stuff suitable to your Meat, &c. in different dishes, on a Water-dish filled with hot Water on the side Table; and all your Sauce in Boats or Basons, to answer one another at the corners.

FOR

FEBRUARY.

FIRST COURSE.

Chickens. Harrico of Mutton, Pork Cutlets. Sauce Robart.

Peas Soup. Salmon and Smelts. Ovster Patties.

Chicken Patty. Mutton Collops. Rump of Beef à la Daube. Small Ham:

SECOND COURSE.

Soup Santea.

Comport Pears.

Wild Fowl. Cardoons. Dish of Jelly. Stewed Pippins.
Scolloped Oysters. Epergne. Ragout Mele. Caroniel. Artichoke Bottoms. Hare.

THIRD COURSE.

Two Woodcocks.

Asparagus. Preserved Cherries. Crawfish.

Lamb Chops Jarded.

Pig's Ears. Manched Almonds Musirooms.

and Raifins.

Crocant.

Prawns.

Larks à la Surprise.

FOR

MARCH

FIRST COURSE.

Sheeps Rumps. Almond Pudding. Chine of Mutton Stewed Carp and Stewed Celery. or Tench. Veal Collops.

Soup Lorrain. Beef Steak Pie. Onion Soup.

Fillet of Porle. Lamb's Head. Calves Ears.

SECOND COURSE.

A Poulard larded and roafted. Asparagus. Ragoned Sweet-

Blancmange. Prawns.

Fricasee of Rab-

breads.

Crawfish.

A Trifle.

bits. Cheefecakes. Fricafce of Muslirooms.

Tame Pigeons roafted.

THIRD COURSE.

Tartlets. Cardoons.

Black Caps.

Ox Palates shivered. Potted. Partridge. Cock's Combs.

Potted Larks. Stewed Pigeons. Jellies. Spanish Peas.
Potted, Almond Cheesecakes.

FOR"

APRIL.

FIRST COURSE.

Crimp Cod and Smelts.

Chickens. Marrow Pudding. Maintenon.

Breast of Veal
in Rolio. Spring Soup. Beef Tremblonques

Lamb's Tails à la Pigeon Pie. Tongue.

Whitings boiled and broiled.

SECOND COURSE,

Afparagus.
Roaft Sweetbreads.
Stewed Pears.

Ducklings.
Tartlets.
Jellies and Syllabubs.
Syllabubs.
Tanfey.
Ribs of Lamb.

Ducklings.
Black Caps:
Oyfter Loaves.
Mufhrooms.

THIRD COURSE,

Petit Pigeons.

Mushrooms. French Plums. Pistachio Nuts.

Murinated Smelts. Sweetmeats. Oyster Loaves.

Blanched Almonds. Rassins. Articlioke Bottoms

Calves Ears à la Braise.

FOR

M A Y.

FIRST COURSE.

Calvert's Salmon broiled.

Rabbits with Onions. Pigeon Pie

raifed. Ox Palates. Veal Olives.

Vermicelli Soup.

Chine of Lamb. Mackerel.

Collared Mutton.

Maccaroni Tort. Matelot of

Tame Duck.

SECOND COURSE.

Asparagus. Green Goofeberry Tarts.

Lamb Cutlets.

Green Goose. Custards. Epergne. Blancmange. Roaft Chickens.

Cocks Combs. Green Apricot Tarts. Stewed Celery.

THIRD COURSE.

Lamb's Sweetbreads. Stewed Lettuce. Rhenish Cream. Rasberry Puffs. Compost of Lobsters ragooed. Buttered Crab. Green Apricots. Lemon Cakes. Orange Jelly. French Beans. Ragout of Fat Livers,

FO R

I U N E.

FIRST COURSE.

Green Peas Soup.

Chickens.

Haunch of Venison. Turbot.

Harrico. Ham.

Lamb Pie. Veal Cutlets.

Neck of Venison.

Orange Pudding.

Lobster Soup.

SECOND COURSE.

Peas.

Turkey Poults. Apricot Puffs.

Lobsters. Roasted Sweet-

Fricasee of Lamb. Half Moon. Smelts.

Cherry Tart. Roafted Rabbits.

breads. Artichokes.

THIRD COURSE.

Sweetbreads à la Blanche.

Fillets of Soals. Potted Wheat Ears. Ratafia Cream. Forced Green Gouseber-Peas. ry Tart. Artichokes.

Potted Ruff. Matelot of Eels. Preferved Oranges Lambs Tails à la Braise.

FOR.

JULY.

FIRST COURSE.

Breast of Veal

â la Braise.

Venison Pasty.

Chickens.

Mackerel, &c.

Tongue and
Turnips.

Pulpeton.

Pulpeton.

Pulpeton.

Pulpeton.

Mutton Cutlets:
Trout boiled.

SECOND COURSE.

Roast Turkey.
Stewed Peas. Apricot Tart. Blancmange.
Sweetbreads. Jellies. Fricasee of Rabbits.
Custards. Green Codlin Tarts. Blaized Pippins.
Roast Pigeons.

THIRD COURSE.

Fricasee of Rabbits.

Apricots. Pains à la Duchesse. Forced Cucumbers
Crawsish Morella Cherry Lobsters à la
Ragooed. Tart. Braise.

Jerusalem Apricot Puffs. Green Gage
Plums.
Lamb Stones.

FOR

A U. G. U. S. T.

FIRST COURSE.

Fillets of Pigeons. French Patty.

Stewed Soals.

Ham. To
Crawfish Soup.

Fillet of Veal.

Turkey à la Daube.
up. Petit Patties.
l. Rofard of Beef
Palates.

Whitings.

SECOND COURSE.

Macaroni. Cheefecakes.

Matelot of Eels.

Roast Ducks.
Tartlet.
Jellies.

Orange Puffs.

Fillet of Soals.
Apple Pie.
Fricasee of
Sweetbreads.

Leveret.

THIRD COURSE.

Stewed Peas. Auricot Tart. Prawns. Partridge à la Pair.

Potted Wheat Ears. Crawfish.

Fruit. Cut Parsley.

Scraped Beef. Blanched Celery.

Ruffs and Reifs.

FOR

SEPTEMBER.

FIRST COURSE.

Chickens. Chine of Lamb.
Pigeon Pic. Gravy Soup.
Harrico of Mutton. Roaft Beef.
Difft of Fift.

Veal Collops.
Almond Tort.
Ham.

SECOND COURSE.

Peas. Damfon Tarts. Ragooed Lobsters.

Sweetbreads. Crocant. Fried Piths.

Crawfish. Maids of Honour. Fried Artichokes.

THIRD COURSE.

Ragoood Palates.

Comport of Biscuits. Tartlets. Fruit in Jelly:
Green Trussles. Epergne. Cardoons.
Blanemange. Cheesecakes. Ratasia Drops.
Calves Ears à la Braise.

The ORDER of a MODERN BILL of FARE,

F.OR

OCTOBER.

FIRST COURSE.

Cod and Oyster Sauce.

Jugged Hare. Neck of Veal Small Puddings.

French Patty. Almond Soup. Fillet of Beef larded and roasted.

Chickens. Tongue and Udder. Torrent de Veau.

Broiled Salmon.

SECOND COURSE.

Stewed Pears. Roast Lobsters. White Fricasee. Pheafants.
Apple Tarts.
Jellies.
Custards.
Turkey.

Mushrooms. Oyster Loaves Pippins.

THIRD COURSE.

Sweetbreads à la Braife.

Fried Artichokes. Potted Eels. Pig's Ears
Almond Cheefecakes. Fruit. Apricot Puff
Amulet. Potted Lobsters. Forced Celer
Larks.

he ORDER of a MODERN BILL of FARE,

FOR

NOVEMBER.

FIRST COURSE.

Veal Cutlets. Two Chickens and Brocoli. Beef Collops.

Difh of Fift. Roasted Turkey. Vermicelli Soup. Chine of Pork. Difh of Fift.

Ox Palates. Leg of Lamb and Spinach. Harrico.

SECOND COURSE.

Sheep's Rumps. Oyster Loaves. Blancmange.

Woodcocks, Apple Puffs. Lenion Tort. Hare.

Diffi of Jelly. Crocant. Ragooed Lobsters. Lamb's Ears.

THIRD COURSE.

Stewed Pears. Gallantine.

Petit Patties. Potted Chars. / Ice Cream. Fillets of Whitings. Potted Crawfilli. Lamb's Ears à la Braife,

Fried Ovster's. Collared Eel. Pippins.

X 2

The ORDER of a MODERN BILL of FARE,

FOR

DECEMBER.

FIRST COURSE.

Cod's Head.
Chickens. Stewed Beef. Fricandau of Veal.
Almond Puddings. Soup Santea. Calves Feet Pie.
Fillet of Pork
with strarp Sauce.
Soals fried and broiled.

SECOND COURSE.

Lamb's Fry.
Gallantine.
Prawns:

Wild Fowls.
Orange Puffs.
Jellies.
Fartlets.
Partridges.

Sturgeon.
Savoury Cake.
Mushrooms.

THIRD COURSE.

Ragooed Palates.
Savoy Cakes. Dutch Beef scraped. China Oranges.
Lamb's Tails. Half Moon. Calve's Burs.
Jargonel Pears. Potted Larks. Lemon Biscuits.
Fricasee of Crawfish.

The second secon


RECEIPTS

FOR

PERFUMERY, &c.

ADVERTISEMENT.

THE following Collection of approved Receipts in Perfumery, hath been added to this Edition of the Art of Cookery, in order to render the Work of more extensive Utility than the former; and which, it is prefumed, will be confidered by the Reader as a valuable Acquisition.



ET some white-soap, beat it in a mortar; then put it into a pan, and cover it down close; let the same be put into a copper, so that the water does not come to the top of the pan; then cover your copper as close as you can, to stop the steam; make the water boil some time: take the pan out, and beat it well with a woodeirstirrer, till it is all-melted with the heat of the water; then pour it out into drops, and cut them into square pieces as small as a walnut; let it lie three days on an oven in a band-box, afterwards put them into a pan, and damp them with rofe-water, mash it well with your hands, and mould them according to your fancy, viz. squeeze them as hard and as close as you possibly can; make them very round; and put them into a band-box or a fieve two or three days; then scrape them a little with a wash-ball scraper (which are made for that purpose), and let them lie eight or nine days; afterwards forage them very imooth and to your mind.

N. B. If you would have them red, when you first mash them, put in a little vermillion; if light, some

hair-powder; and if purple, some rose-pink.

To make Blue, Red, or Purple Wash-balls, or to marble Ditto.

GET some white-soap, and cut it into square pieces about the bigness of dice; let it lie in a band-box or a sieve on the top of an oven-to dry; beat it in a mortar to a powder, and put it into a pan; damp it

X 4

with rofe-water, mix it well with your hands, put in some hair-powder tomake it stiff; then scent it with

oil of thyme, and oil of carraways.

If you would have them blue, put in some powderblue; if red, some vermillion; if purple, some rosepink; mix them well together with your hands, and finueeze them as close as possible; niake them very round; of a fize agreeable to your mind; put them into a fieve two or three days; then forape them a little with a wash shall scraper, and let them lie in the sieve eight or nine days. Afterwards scrape them very

smooth, and agreeable to your mind.

If you would have them marbled, after being fcented with oil of thyme and oil of carraways (as in the first process), cut them into pieces, about as much as will make a balleach, make it into a flat square piece, then take a very thin knife, and dip it into the powderblue, vermillion, or rofe pink (according to the colour you would fancy), and chop it in according to your mind; double it up, and make it into a hard and round ball, and use the same process as before mentioned.

White Almond Wash-Balls.

TAKE some white-soap and slice it thin, put it into a band-box on the top of an oven to dry, three weeks or more; when it is dry beat it in a mortar till it is a powder: to every four onnees of foap, add one ounce of hair-powder, half an ounce of white-lead; int them into a pan, and damp them with rose water, to make it of a proper confiftency; make them into balis as hard and close as possible, scrape them with a ballforager, and use the same process as before mentioned, letting them lie three weeks in a fieve to dry; then finish them with a ball-scraper to your mind.

Brown Almond Wash Balls.

. TAKE fome common brown hard foap, flice it thin and put it into a band-box on the top of anoven to dry, for the space of three weeks, or more; when quite dry, bent it in a mortar to a powder; to every three ounces of foap add one ounce of brown almondpowder; pm it in a mortar, and damp it with rolewater, to make it of a proper confidency; best it very well, then make them into balls according to a process before mentioned, letting them lie three weeks in a fieve to dry: then finish them with a ball-scraper, agreeable to your mind.

To make Lip Salve.

TAKE half a pound of hog's lard, put it into a pan, with one ounce and a half of virgin-wax; let it fland on a flow fire till it is melted; then take a finall tin-pot, and fill it with water, and put therein some alkanet-root; let it boil till it is of a fine red colour; then strain some of it, and mix it with the ingredients according to your fancy, and scent it with the effence of lemon; pour it into small boxes, and smooth the top with your singer.

N. B. You may pour a little out first, to see if it

is of a proper colour to your fancy.

A Stick, or Composition, to take Hair out by the Roots.

TAKE two ounces and a half of ross, and one ounce of bees-wax; melt them together, and make them into sticks for use.

To make White Lip Salve, and for chopped Hands and Face.—Six Shillings and Three pence per Pot.

MELT fome spermaceti in sweet oil, add thereto a small bit of white-wax; when it is melted, put in a small quantity of white sugar-candy, and stir it well therein; then pour it into pots for use.

French Rouge. - Five Shillings per Pot:

TAKE some carmine, and mixit with hair-powder to make it as pale as you please, according to your fancy.

Opiate for the Teeth.—Two Shillings and Six pence per

TAKE one pound of honey, let it be very well boiled and (kimmed, a quarter of a pound of bole-ammoniac, one ounce of dragon's blood, one ounce of oil of fweet-almonds, half an ounce of oil of cloves, eight drops of effence of bergamot, one gill of honey-water; mix all well together, and pour it into pots for use.

X. 5

Delescot's Opiate.

HALF an ounce of bole-ammoniac, one ounce of powder of myrrh, one ounce of dragon's blood, half an ounce of orrice-root, half an ounce of rochallum, half an ounce of ground ginger, two ounces of honey; mix all well together, and put it into pots for use.

To make Shaving Oil .- One Shilling per Bottle.

DISSOLVE a quantity of oil foap cut into thim flices, in spirits of wine; let it stand a week, then put in as much soft-soap, till the liquor becomes of a clammy substance: scent as you please, and bottle it for use.

To take Iron-Moulds out of Linen, and Greafe out of Woollen or Silk.—One Shitling a Bottle.

TAKE four ounces of spirits of turpentine, and one ounce of essence of lemon; mix them well together, and put it into bottles for use.

Wash for the Face.

TAKE one quart of milk, a quarter of a pound of falt petre beaten to a powder; put in two pennyworth of oil of anife-feed, one pennyworth of oil of cloves, about four thimbles full of the best white-wine vinegar; put it into a bottle, and let it stand in fand half-way up, in the Sun, or in some warm place for a fortnight without the cork; afterwards cork and seal it up:

Liquid for the Hair.—Two Shillings a Quarter of a Pint.

TO three quarts of sweet oil, put a quarter of a pound of alkauet-root, cut in small pieces; let it be boiled some time over a steam; add thereto three ounces of oil of jessamine, and one ounce of oil of lavender; strain it through a coarse cioth, but do not squeeze it.

To make White Almond Pafte.

TAKE one pound of bitter-almonds, blanch and beat them very fine in a mortar; put in the whites of four eggs, one ounce of French white of Trois; add some rose-water and spirits of wine, a little at a time, until it is of a consistency for passe.

To make Brown Almond Paste.

TAKE one pound of bitter almonds, beat them well in a mortar; add to them one pound of raising of the fun stoned; beat and mix them very well together, and put in a little brandy.

Sweet-scented Bags to lay with Linen.—At one Shilling and six Pence, Two Shillings and six Pence, &c. &c. &c.

EIGHT ounces of coriander-feeds, eight ounces of fweet orrice-root, eight ounces of damaik-rose leaves, eight ounces of calamus-aromaticus; one ounce of mace, one ounce of cloves, four drachms of mulk-powder, two drachms of white loaf-fugar, three ounces of lavender flowers, and some Roduam wood, beat them well together, and make them in small filk bags.

Honey-Water .- One Shilling per Bottle.

ONE quart of rectified spirits of wine, two drachms of tincture of ambergrease, two drachms of tincture of musk, half a pint of water: filter it according to your fancy, and put it into small bottles.

Orange-Putter ..

MELT a small quantity of spermacetti in sweet oil, and put in a little sine Dutch pink to colour it; then add a little oil of orange to scent it; and lastly, while it is very hot put in some spirits of wine to curdle it.

Lemon Butter, -

IS made the same as orange-butter, only put in no Dutch pink, and scent it with essence of lemons, instead of oil of orange.

Marechalle Powder .- Sixteen Shillings per Pound.

ONE ounce of cloves, one ounce of mace, one ounce of cinnamon; beat them very well to a fine powder; add to them four pounds of hair-powder, and half a pound of Spanish burnt amber heaten very fine, a quarter of an ounce of oil of lavender, half an ounce of oil of thyme, a quarter of an ounce of circuit

468 RECEIPTS FOR PERFUMERY, &c.

of amber, five drops of oil of laurel, a quarter of an ounce of oil of fassafras; mix them all well together.

Virgin's Milk .- Two Shillings per bottle.

PUT one ounce of tincture of benjamin into a pint of cold water: mix it well, and let it stand one day; then run it through a stannel-bag with some toe in it; put it in bottles for use.

Eau de Bouquet.

TAKE one quart of spirits of wine, half an ounce of musk, two drachms of tincture of saffron, mix them well together, and let them stand one day; then safter it with any water.

The Ambrofia Nofegay.

TAKE one pint of spirits of wine, one drachm of oil of cloves, one ounce of oil of nutmegs; mix them and filter it as you please.

Pearl Water.

MIX pearl powder with honey and lavender-water; and then the pearl-powder will never be discoloured.

Eau de Luce.

TWO ounces of the best rectified spirits of wine, one drachm of oil of amber, two drachms of salt of tartar, prepared powder of amber two drachms, twenty drops of oil of nutmegs; put them all into a bottle and stake it well; let it stand sive hours, then silter it, and always keep it by you, and when you would make eau de luce, put it into the strongest spirits of sal-ammoniac.

Milk Flude Water.

ONE quart of spirits of wine, half an ounce of oil of cloves, one drachm of essence of lemons, fifteen drops of oil of Rhodium, a little cochineal in powder, to colour it of a fine pink; let it stand one day, then filter it, but with no water.

ONE quart of spirits of wine; essence of bergamot, one ounce; oil of Rhodium, two drachms; tincture of musk, half a drachm, and half a pint of water; mix them well together, and put them into bottles for use.

Lady Lilly's Ball.

TAKE twelve ounces of oil-foap shaved very sine, spermaceti three ounces, melt them together; two ounces of bismuth dissolved in rose water for the space of three hours, one ounce of oil of thrme, one ounce of the oil of carraways, one ounce of essence of lemons; mix all well together.

Hard Pomatum:

TAKE three pounds of mutton-fuet, boil and skim it well till it is quite clear, pour it off from the dross which remains at the bottom; then add thereto eight ounces of virgin wax, melt them together, and scent it with essence of lemon; make it into rolls according to fancy.

Soft Pomatum.

TAKE a quantity of hog's lard, boil and skim it very well; put in a small quantity of hair powder, when it is cool, to make it agreeable to your mind; and scent it with essence of lemons.

N. B. You may take a finall quantity out first; and let it cool, if it is too fost, add a little hair pow-

der to make it stiffer.

Nun's Cream.

ONE ounce of pearl-powder, twenty drops of oil of Rhodium, and two ounces of fine pomatum, mix all well together.

Eau fans Pareil.

ONE quart of spirits of wine, one ounce of essence of bergamot, two drachms of tincture of muss, add to them half a pint of water, and bottle them for use.

Beautifying Water,

IS balfaneum cofineticum, a finall quantity put into elder flower water.

Lozenges for the Heart-burn:

TAKE one pound of chalk, beat it to a powder in a mortar, with one pound and a half of white loaf fugar, and one ounce of sole ammoniac; mix them well together, and put in fomething to moisien them, to make it of a proper consistency or passe, make them into small lozenges, and let them lie in a band-box on the top of an oven, a week or more to dry, shaking the box sometimes.

Lizenges for a Cold.

TAKE two pounds of common white loaf-fugar, beat it well in a mortar, diffolve fix ounces of Spanish liquorice in a little warm water, one ounce of gumarabic diffolved likewise, add thereto a little oil of anise-feed; mix them well to a proper confidency, and cut them into small lozenges, let them lie in a band-box on the top of an oven a considerable time to dry, shaking the box sometimes.

To make Dragon Roots.

TAKE some mallow-roots, skim them, and pick one end with a pin or needle till you have made it like a brush, then take some powder of brasil, and some cochineal, boil them together, and put in the roots till you think they are thoroughly dyed, then take them out, and lay them by the fire to dry.

To make Shaving Powder.

TAKE fome white-foap, and shave it in very thinflices, let it be well dried on the top of an oven in a band-box; beat it in a mortar till it is very fine, sift it through a fine sieve, and scent it as you please.

Windfor Soap .- Two Shillings per Pound.

GET some of the whitest soap, shave it into thin slices; melt it in a stew-pan over a flow fire, and scent it very strong with oil of carraways, pour it into a drawer made for that purpose, let it stand three days or more, and cut it into square pieces to your sancy.

Soap to fill Shaving Boxes.

TAKE some of the whitest soap, beat it in a mortar, and scent it with oil of carraways, make it slat; then chop in some vermillion, or powder blue, to marble it, with a very thin knife dipt in the same, double it up, and squeeze it hard into the boxes, then scrape it smooth with a knife.

Tooth Powder .- One Shilling per Bottle.

BURN some roch-allum, and beat it in a mortar, fift it fine, then take some rose-pink, and mix them well together to make it of a pale red colour; add thereto a little powder of myrrh, and put it into bortles for use.

Gold Cream.

TAKE one pint of trotter oil, a quarter of a pound of hog's lard, one ounce of spermaceti, a bit of virgin-wax; warm them together with a little rose water, and beat it up with a whisk.

The genuine Receipt to make Turl'ngton's Balfam.

BALSAM of Peru, one ounce, best storax two ounces, benjamin, impregnated with sweet almonds, three ounces; aloes Succotorine, myrrh elect, purest frankincense, roots of angelica, slowers of St. John's wort, of each of these half an ounce, beat the drugs well in a mortar; and put them into a large glass bottle, add thereto a pint, or rather more, of the best spirits of wine, and let the bottles stand by the kitchen fire, or in the chimney corner, two days and two nights; then decant it off in sinaller bottles for use, and let them be well corked and sealed.

N. B. The same quantity of spirits of wine poured on the ingredients, letting them stand by the fire, or in some warm place, for the space of fix days and nights, will serve for common use, pour off the same in small bottles, and let them be well corked and sealed.

To make Sirop de Capillaire.

PUT feven pounds of common lump fugar into a pan, and thereto add feven pints of water, boil it well, and keep skimming it: then take the white of an egg,

put in some water, and beat it up well with a whisk, rake the froth off and featter it therein, and keep it skimming till it is quite clear, then add thereto half a pint of orange-flower water, mix it well together, let it stand till cold, and put it into a stone bottle, or in bottles for use, let them be quite clean and dry before it is put into them, otherwife it will make it mothery and spoil it.

N. B. If you chuse to have it of a high colour, burn a little fugar in a pan, of a brown colour, afterwards put a little capillaire thereto, fiir it about with a wooden fpoon, and mix it well with the capillaire

according to your fancy.

For a Confumption: an opproved Receipt by a Lady at Paddington.

Take the yolk of a new laid egg, beat it up well with three large spoonfuls of role-water, mix it well in half a pint of new milk from the cow, sweeten it well with firopide capillaire, and grate fome nutmeg in it. Drink it every morning fastling for a month, and

refrain from spirituous liquors of any kind.

N. B. Mr. Powel, who kept the Crown, a public house, in Swallow-street, St. James's, was in so deep a decline as to be scarce able to walk; when he coughed, the phlegm he brought from his stomach was green and yellow; and he was given over by his phyficians, who, as the last resource, advised him to go into the country to try what the air would do. He happily went to lodge at Paddington: the weman of the house understanding his condition, recollected that an old lady, who had lodged in the same house, had left a book with a collection of receipts in it for various diforders, inflantly fetched it, and found the foregoing, which he having strictly followed found himself much better in a fortnight, and by continuing the same, in less than a month he began to have an appetite, and with the bleffing of God, in a short time by degrees he recovered his health, to the aftonifument and furprize of all who knew him, and declared to me he was as well and as hearty as ever he was in his life, and did not scruple to tell every person the means and method of his recovery.

N. B. This receipt I had from his own mouth.

To stop a violent Purging, or the Flux.

TAKE a third part of a gill of the very best double distilled anise feed; grate a third part of a large nutmeg into it. To be taken the same quantity an hour after breakfass, one hour after dinner, and, if occasion, an hour before going to bed. Probatum est.

For Obstructions in the Womb.

SUCCOTORINE aloes, one ounce; cardanum-feed, a quarter of an ounce; finake-root, a quarter of an ounce; gum-myrrh a quarter of an ounce; faf-fron, a quarter of an ounce; cochineal, two feruples; zedoary, two feruples; rhubarb, two feruples; let these drugs be well beaten in a mortar, and put them into a large bottle; add thereto a pint and a half of mountain wine, place it near the fire for the space of three days and nights, shaking it often. Let the patient take a small tea-cup-full twice a week in the morning, an hour before rising.

Another for Obstructions.

THREE pennyworth of alkermes, two pennyworth of Venice treacle, and a quarter of an ounce of spermaceti; to be made into four bolusses, one to be taken every evening going to bed.

Half a pint of penny-royal water, a quarter of a pint of hysteric water, and a quarter of a pint of peppermint water; to be taken every morning and even-

ing, a tea cup full.

For a Hoarfeness.

TWO ounces of penny-royal water, the yolk of a new-laid egg beaten, thirty drops cochineal, twenty drops of oil of anifeed, mixed well and fweetened with white fugar-candy.

A large spoonful to be taken night and morning.



I N D E X.

A.

Almond fraze, 189. To make pretty almond puddings, 196, 197. Another way to make an almond pudding, 246. To boil an almond pudding, 246, 247. To make the Ipfwich almond pudding, 255. Almond hog's puddings three ways, 291, 292. Almond cheefe cakes, 328. Almond custards, 329. Almond cream, 332. Almond rice, 405. How to make almond knots, 408. To make almond milk for a wash, 409. How to make fine almond cakes, 414. To make almond butter, 424.

Amulet, to make an amulet of beans, 239.

Anchovy, to make anchovy fauce, 142. Anchovies, 362.

Andouilles, or calf's chitterlings, to dress, 70.

Angelica, how to candy it, 421.

Apple fritters, how to make, 186, 187. To make apple frazes, 189. A pupton of apples, 191. To bake apples whole, ib. To make black caps of apples, ib. An apple pudding, 249, 250. Apple dumpling, two ways, 261. A florendine of apples, 262. An apple pie, 264. Green codling pie, 265.

Africot pudding, how to make, 248, 254, 255. To preferve apricots, 359, 408, 409. To make thin apricot chips, 410. How to preferve apricots

green, 416.

April, fruits yet lasting, 384.

Arms, of iron or steel, how to keep from rusting, 429. Artichokes, how to drefs, 19. To make a fricafee of artichoke bottoms, 226. To fry artichokes, ib.

To make an artichoke pie, 262. To keep artichoke bottoms dry, 285. To fry artichoke bottoms, ib. To ragoo artichoke bottoms, ib. To pickle young artichokes, 316. To pickle artichoke bottoms, ib. To keep arrichokes all the year, 364. To drefs artichoke fuckers the Spanish way; 404. Artichokes preserved the Spanish way, 405. Asparagus, how to dress, 19, 20. How to make a ragoo of asparagus, 132. To dress asparagus and eggs, 227. Asparagus forced in French rolls, 230. To pickle asparagus, 308, 309. Asparagus dressed the Italian way, 403.

August, the product of the kitchen and fruit garden,

Bacon, how to make, 304. How to chuse English

bacon, 377. See BEANS.

Bake, to bake a pig, 5. A leg of beef, 21, 22. An ox's head, 22. A calf's head, 29, 30. A sheep's head, 30. Lamb and rice, 58, 59. A cod's head, 202. To bake turbots, 204, 205. To bake salmon, 205, 206. An almond pudding, 246. Fish, 286. An oatmeal pudding, 288. A rice pudding, ib. Baked cuftards how to make, 329.

Balm, how to distil, 370. Bamboo, an imitation of, how to pickle, 319.

Barbicued pig, 76, 77.

Barbel, a fish, how to chuse, 382.

Barberries, how to pickie, 314. To preserve bar-

berries, 416.

Barley-foup, how to make, 181. To make barley gruel, 184. A pearl barley pudding, 248, 249. A French barley pudding, 249. Barley water, 281. Barley cream, 331, 423.

Barm, to make bread without, 352.

Batter, how to make a batter pudding, 252. To

make a batter pudding without eggs, ib.

Beaus and Bacon, how to drefs, 20. To make a fricafee of kidney beans, 130. To drefs Windfor beans, 130, 131. To make a ragoo of French Beans, 232. A ragoo of beans with a farce, ib.

I N D E X.

Beans ragooed with cabbage, 232, 233. With parfnips, 233 With potatoes, ib. To drefs beans in ragoo, 239. How to make an amulet of beans, ib. To make a bean tanfey, 239, 240. Beans dreffed the German way, 404.

Bedstead, to clear of bugs, 389, 390.

Beef, how to roaft, 2, 13. Why not to be falted before it is laid to the fire, 2. How to be kept before it is dreffed, ib. Its proper garnish, ib. How to make beef gravy, 20, 21. To bake a leg of beef, 21, 22. How to ragoo a piece of beef, 36, 37. Beef tremblonque, 37, 38. To force a firloin of beef, 38. Another way, ib. Sirloin of beef en epigram 38, 39. To force the infide of a rump of beef, 30. A rolled rump of beef, 39, 40. To boil a rump of beef, the French fashion, 40. Beef escarlot, ib. Beef à la daube, 40, 41. Beet alamode and in pieces, 41, 42. Beef olives, 42. Beef collope, 43. To stew beef steaks, 43, 44. To fry beef steaks, 44. A second way to fry beef steaks, ib. A pretty side dish of beef, ib. To dress a fillet of beef, 44, 45. Beef steaks rolled, 45. To stew a rump of beef, 45, 46. Another way to stew a rump of beef, 46. Portugal beef, ib. To stew a rump of beef, or the brilket, the French way, 47. To stew beef gobbets, ib. Beef royal, 47, 48. To make collops of cold beef 138. To make beef broth, 152. A beef steak pie, 163. Beef broth for very weak people, 274. 275. Beef drink for weak people, 275. Beef tia ib. Beef pudding, 287. To pot cold beef, 295, 296. Beef like venison, 298. To collar beef, 299. To make Dutch beef, 300. Beef hams 302, 303. Names of the different parts of a bullock, 373. How to chuse good beet, 375, 376. How to pickle or preserve beef, 400. The Jews way to pickle beef, which will go good to the West Indies, and keep a year good in the pickle, and with care will go to the East Indies, 429. Pickled beef for prefent use, 432. Beef steaks after the French way, ib.

Beer, directions for brewing it, 347, 348. The best thing for rope-beer, 349. To cure sour beer, ib.

Beet-root, how to pickle, 310.

Birch wine how to make, 344, 345. Birds potted, to fave them when they begin to be bad,

304, 305. Biscuits, to make drop biscuits, 323, 324. To make common biscuits, 324. To make French biscuits, ib. How to make biscuit bread, 420, 121. make orange bifcuits, 427.

Blackbirds, to chuse, 380.

Blackcaps, how to make 191.

Blackberry wine to make, 411.
Boil, directions for boiling, 9. To boil a ham, ib. To boil a tongue, o, 10. Fowls and house-lamb, 10. Pickled pork, 22. A rump of beef the French fashion, 40. A haunch or neck of venison, 77. Chickens boiled with bacon and celery, 90, 91. A duck or rabbit with onions, 93, 94. Ducks the French way, 95, 96. Pigeons, 100, 101. Ditto boiled with rice, 104. Partridges, 108, 109. A pheafant, 112. Snipes or woodcocks, 113, 114. Rice, 120. A cod's head, 200, 201. Turbot, 204. Sturgeon, 215. Soal, 217. Another way 218. Spinacli, 230. A forag of veal, 274. A chicken, 275, 276. Pigeons, 276. Partridges or any other wild fowl, ib. A plaice or flounder, 277.

Bologna sansages, how to make, 295.

Bombarded veal, 64, 65.

Bowels, a medicine for a diforder in, 282.

Brawn, how to make sham brawn, 300, 301. How

to chuse brawn, 376, 377.

Bread-pudding, how to make, 252, To make a fine bread-pudding, ib. An ordinary bread-pudding, 253. A baked bread pudding, ib. A bread and butter pudding, 257. Bread foup for the fick, 280. White bread after the London way, 349, 350. To make French bread, 350. Bread without barn, by the help of leaven. 352.

Brewing, rules for, 347, 348, 349. Brick-bat cheefe, how to make, 436. Broccoli, how to dress broccoli and eggs, 227. Broc-

coli in fallad, 227, 228.

Broil, to broil a pigeon, 7. To broil steaks, 8, 9. General directions for broiling, 9. To broil chickens, 89. Cods-sounds broiled with gravy, 133, 134. Shrimps, cod, salmon, whiting, or haddocks, 202. Mackerel, 203. Weavers, 204. Salmon, 205. Mackerel whole, 206. Herrings, ib. Haddocks, when they are in high season, 208. Cod-sounds, 208, 209. Eels, 212, 213. Potatoes, 228.

Broth, strong, how to make for soups or gravy, 143, 144. To make strong broth to keep for use, 147. Mutton broth, 151, 152. Beef broth, 152. Scotch barley broth, 152, 153. Rules to be observed in making soups or broths, 155, 156. To make mutton broth, 274. Beef or mutton broth for weak people, 274, 275, To make pork broth, 275. Chicken broth, 277, 278. To make knuckle broth 282.

Biorun colouring for made dishes, 21,

Bugs, how to keep clear from, 389, 390. To clear a bedstead of bugs, 390.

Bullice white, how to keep for tarts or pies, 367.

Bullock, the feveral parts of one, 373.

Buns, how to make, 326.

Butter, how to meit, 5. How to make buttered wheat, 184. To make buttered loaves, 227. A buttered cake, 320. Fairy butter, 328, 329. Orange butter, 329. A buttered tart, 340. To roaft a pound of butter, 368, 369. How to chuse butter, 377. Potted butter, how to preserve, 400. To make Almond butter, 424.

C

Cabbages, how to drefs, 17. A forced cabbage, 134. Stewed red cabbage, 134, 135. A farce meagre cabbage, 241, 242. How to pickle red cabbage, 314. To drefs red cabbage the Dutch way, good for a cold in the breast, 403. To pickle the fine purple cabbage, 434. To make sour crout, 439.

Cake, how to make potatoe cakes, 228. How to " make a rich cake, 319. To ice a great cake, 319, 320. To make a pound cake, 320. A cheap seedcake, ib. A butter cake, ib. Gingerbread cakes, 321. A fine feed or faffron cake, ib. A rich feedcake, called the nnn's cake, 321, 322. Pepper cakes, 322. Portugal cakes, ib. To make a pretty cake, 322, 323. Little fine cakes, 323. Another fort of little cakes, ib. Shrewsbury cakes, 325. Madling cakes, ib. Little plum cakes, 326. Cheefecakes, 32.7. A cake the Spanish way, 406. How to make orange cakes, 413. To make white cakes like china diffies, ib. Fine almond cakes, 414. Uxbridge cakes, ib. Carroway cakes, 422, 423. Sugar cakes, 424.

Calf's Head, how to hash, 28, 29. To hash a calf's head white, 29. To bake a calf's head, 29, 30. To stew a calf's head, 62. A calf's head surprize, 67, 68. Calf's chitterlings or andouilles, 70. To drefs calf's chitterlings curicusty, ib. A calf's liver in a caul, 107, 108. To roast a calf's liver, 108. To make a calf's foot pudding, 156. A call's foot pie, 162. Calf's head pie, 169. Calf's feet jelly, 336. The feveral parts of a calf, 373, 37+. A calf's head dreffed after the Dutch way, 433. To make a fricafee of calf's feet and chaldron, after the Italian way, 434. Calf's feet flew-

ed, 445. Candy, how to caudy any fort of flowers, 360. To candy cherries or green gages, 396. To candy

angelica, 421. To candy casha, 422.

Capons, how to chuse, 378. A capon done after the French way, 432.

Captains of fhips, directions for, 283. Carolina fnow-balls, how to make, 446. To make

Carolina rice pudding, ib.

Carp, how to dress a brace of, 142, 143. To dress carp au blue, 143. To stew a brace of carp, 197, 198. To fry carp, 198. How to bake a carp, 198, To make a carp pie, 266. How to chuse 'carp, 382.

Carraway cakes, how to make, 422, 423.

Carrots, how to drefs, 17. To make a carrot pud-ding two ways, 247, 248. Carrots and French beans dreffed the Dutch way, 404.

Cassia, how to candy, 421.

Catchup, how to make catchup to keep twenty years, 283. To make catchup two ways, 363, 364.

Caule, horned, how to prevent the infection among them, 397.

Caudle, how to make white caudle, 278. To make brown caudle, ib.

Cauliflowers, how to drefs two ways, 18, 19.1 Foragoo cauliflowers, 133. How to fry cauliflowers, 243. To pickle cauliflowers, 310. To dress cauliflowers the Spanish way, 403.

Caveach, how to make, 305.

Chardoons, how fried and buttered, 224, 225. Chardoons à la fromage, 225.

Chars, how to pot, 272.

Cheese, how to chuse, 377. To pot Cheshire cheese, 298. To make slip-coat cheese, 386. To make brick-bat cheefe, ib.

Cheefeeakes, to make fine cheefe-cakes, 327. Lemon cheefe-cakes, two forts, 328. Almond cheefecakes, ib. Cheese-cakes without currants, 419. Cheefe-curd puddings, how to make, 254. To make

a cheese-curd florentine, 261, 262.

Cherry, how to make a cherry pie, 265. Cherry wine, 344. Jar cherries, 353, 354. To dry cherries, 354. To preserve cherries with the leaves and stalks green, ib. To make black cherry water, 370. To candy cherries, 396. How to dry cherries, 414. To make marmalade of cherries, 415. To preferve cherries, 416, 421.

Cheshire pork pie, how to make, 165. How to make it for fea, 289, 290. To pot cheshire cheese, 298. Chefnuts, how to roast a fowl with chesnuts, 85. To make chesnut soup, 150. To make a chesnut pud-

ding, 253, 254.

Chickens, how to fricasee, 25, 26. Chickens surprise, 86. Chickens roafted with force-meat and cucumbers, 87. Chickens à la braise, 87, 88. To broil chickens, 89. Pulled chickens, ib. A pretty way of stewing chickens, 89, 90. Chickens chiringrate, 90. Chickens boiled with bacon and celery, 90, 91. Chickens with tongues, a good dish for a great deal of company, 91. Scotch chickens, ib. To flew chickens the Dutch way, 92. To flew chickens, ib. To make a currey of chickens the Indian way, 120. To make a chicken pie, 165. To boil a chicken, 275, 276. To mince a chicken for the fick or weak people, 227. To pull a chicken for the fick, ib. Chicken broth, 277, 278. To make chicken water, 278. Chickens dreffed the French way, 382. Chickens and turkies, dreffed after the Dutch way, 383.

. Child, how to make liquor for one that has the thrush,

281.

Chocolate, to make fliam chocolate, 406, 407. To make chocolate, 418, 419.

Chouder, a fea dish, how to make, 431.

Chub, a fish, how to chuse; 382.

Citron, fyrup of, how to make, 358. How to make citron, 395, 396.

Clary fritters, how to make, 189. How to make clary wine, 346.

Clove gilliflowers, how to make fyrup of, 35S.

Cock, how to chuse, 379-

Cocks-Combs, how to force, 128. To preferve cocks-

combs, ib.

Cockles, how to pickle, 315, 316.

Cod and Codling, how to chuse, 382. Cod-sounds broiled with gravy, 133, 134. How to roast a cod's head, 200. To boil a cod's head, 200, 201. How to stew cod, 201. To fricasee a cod, ib. To bake a cod's head, 202. To broil cod, ib. To broil cod-sounds, 208, 209. To fricasee cod's-sounds, 209. To dress water cod, 211. To crimp cod the

Dutch way, 215.

INDEX.

Codling, green, pie, how to make, 265. How to

pickle, 3.2.

Collar, to collar a breast of veal, 33, 34. To collar a breast of mutton, 34. To make a collar of fish in ragoo to look like a breast of veal collared, 218., To make potatoes like a collar of veal, or mutton, .228. To collar a breast of veal, 298, 299. collar beef, 299. To collar falmon, 300.

Collops, how to dress beef collops, 43. To dress collops and eggs, 135, 136. Cold beef, 138. See

SCOTCH collops.

Comfrey roots, how to boil, 282.

Conferve of red roses, or any other flowers, how to make, 357. Conserve of hips, 357, 358. Conferve of roses boiled, 427.

Cowslip pudding, how to make, 248. To make cow-

flip wine, 346.

Crabs, how to butter, 219. To dress a crab, 220. Crab fish, how to chuse, 383.

Cracknels, how to make, 417.

Craw fish, how to make a cullis of craw-fish, 126. To make craw-fish soup, 147. To stew craw-fish,. 220, 221.

Cream, how to make cream toasts, 193. A cream pudding, 259. To make steeple cream, 329, 330. Lemon cream, two ways, 330. Jelly of cream, 330, 331. Orange cream, 331. Goofeberry cream, ib. Barley cream, ib. To make pistachio cream, 332. Hartshorn cream, ib. Almond cream, ib. A fine cream, ib. Ratafia cream, 333. Whipt cream, ib. Ice cream, 394, 395. Sack cream, like butter, 423. Barley cream, ib. Clouted cream, 425. Quince cream, ib. Citron cream, ib. Cream of apples, quince, gooseberries, prunes, or rasberries, 425, 426. Sugar-loaf cream, 426. Crout four, how to make, 388.

Gruft, how to make a good crust for great pies, 173. A standing crust for great pies, ib. A cold crust, 174. A dripping crust, ib. A crust for custards,

ib. A paste for crackling crust, ib.

Cucumbers, how to flew, 130; 231, 242. To ragoo cucumbers, 130. To force cucumbers, 135. To farce cucumbers, 242. To pickle large cucumbers in flices, 308. How to preserve cucumbers equal with any India fweetmeat, 300.

Cullis, for all-forts of raguo, 124. A cullis for all forts of butchers meat, 124, 125. Cuilis the Italian way, 125. Cullis of crawfish, ib. A white

cullis, ib.

Curd fritters, how to make, 187.

Currants, how to make currant jelly, 336, 337. Currant wine, 344. To preserve currants, 420.

Currey, how to make the Indian way, 120.

Custard pudding, to boil, 250. To make almond custards, 329. Baked custards, ib. Plain custards, ib.

Cutlets à la Maintenon, a very good disti, 53, 54. Cyder, how to make, 429, 430. How to fine cyder, 430.

D.

Danosins, to preserve whole, 359, 360. To keep damosins for pies or tarts, 367. To dry damosins,

415. December, product of the kitchen and fruit garden this month, 387.

Devonshire squab pie, how to make, 165, 166. Disguised leg of veal and bacon, how to make, 63.

Mutton chops in difguife, 86. 87.

Dishes. See Made Dishes.

Dog, two cures for the bite of a mad dog, 387, 388.

Dotterels, how to chuse, 379.

Doves, how to chuse, 380. See Pigeons.

Drink, how to make the pectoral drink, 279. To make a good drink, 281. Sage tea, ib. To make it for a child, ib.

Dripping, how to pot, to fry fish, meat, or fritters,

283, 284.

Poppy water cordial, how to make, 437.

Pork, how to roast the different pieces of, 3, 14. Gravy or fauces for pork, 3. To boil pickled pork, 22. To stuff a chine of pork, 72. To preserve or pickle pigs feet and ears, 128, 129. A Cheshire pork pie, 165. Pork broth, 275. Pork pudding, 287. A Cheshire pork pie for sea, 289, 290. pickle pork, 301. Pork which is to be eaten foon, 302. Pork hams, 303, 304. The feafon for pork 374. To chuse pork, 376.

Porridge, how to make plum porridge for Christmas, 146. Peas porridge, 182. Plum porridge or bar-

ley gruel, 18.1.

Portable foup, how to make, 154, 155.

Portugal cakes, how to make, 322.

Posset, how to make a fack posset, three ways, 185. Potatoes, several ways of dreffing potatoes, 18. To make potatoe cakes, 228. Potatoe pudding, feveral ways, 228, 243, 244. Potatoes like a collar of veal or mutton, 228. To broil potatoes, ib. To fry potatoes, ib. Mashed potatoes, 229. A po-

tatoe pie, 263.

Pot, how to pot a lobster, 271. Eels, 272. Lampreys, ib. Chars, ib. A pike, 272, 273. Salmon, two ways, 273. Pigeons, 295. A cold tongue, beef or venison, 295, 296. Venison, 296. To pot a hare, ib. A tongue, 296, 297. A fine was to pot a tongue, 297. To pot beef-like venifon, 298. Cheshire cheese, ib. To save potted birds, 304, 305.

Pottage, brown, how to make, 437. To make white barley pottage with a chicken in the middle, 438.

Poultry, directions concerning roafting poultry, 16. Seasons for different kinds of poultry, 378. How to chuse poultry, 378, 379, 380.

Powder, fweet, how to make for cloaths, 428.

Prawns, how to stew, 220. How to chuse prawns,

Preserves, how to preserve cocks-combs, 128. To preserve or pickle pigs feet and ears, two ways, 128, 129. To preserve apricots, 359, 408, 409.

Damosins, whole, 359, 360. Gooseberries whole, 300, 361. White walnuts, 361. Green walnuts, ib. Large green plums, ib. Peaches two ways, 361, 362. Artichokes all the year, 364. French beans all the year, 364, 365. Green peas till Christmas, 365. Another way to preserve green peas, ib. Green goofeberries till Christmas, 366. Red goofeberries, ib. Walnuts all the year, ib. Lemons two ways, 366, 367. White bullice, pear plums, or damofins, &c. for tarts or pies, 367. To preferve artichokes the Spanish way, 405. Pippins, 410. Grapes, ib. Green codlins, 410, 411. White quinces whole, 412. Apricots or plums green, 416. Cherries, ib. 421. Barberries, 416. White pear-plums, 419, 420. Currants, 420. Rafberries, ib. Pippins in flices, 423. The Jews way of preferving falmon and all kinds of fish, 441, 442. To preferve tripe to go to the East Indies, 442.

Prune pudding, to make, 259.

Pudding, how to bake an oat pudding, 156. How to make a calf's foot pudding, ib. A pith pudding, 157. A marrow pudding, ib. A boiled fuet pudding, 158. A boiled plum pudding, ib. A hunting pudding, ib. A Yorkshire pudding, 158, 159. A vermicelli pudding, 159. A steak pudding, ib. An Oxford pudding, 160. Rules to be observed in making puddings, &c. ib. How to make pretty almoud puddings, 196, 197. An oatmeal pudding, 243. A potatoe pudding, three ways, 243, 244-An orange pudding, four ways, 244, 245. A lemon pudding, two ways, 245, 246. An almond pudding, 246. How to boil an almond pudding, 246, 247. A fago pudding, 247. A millet pudding, ib. A carrot pudding, two ways, 247, 248. To make a cowflip pudding, 248. A quince, apricot, or white pear plum pudding, ib. A pearl barley pudding, 248, 249. A French barley pudding, 249. An apple pudding, ib. An Italian pudding, ib. A rice pudding, three ways, 249, 250. To

poil a custard pudding, 250. A flour pudding, 251. A batter pudding, ib. A batter pudding without eggs, ib. A grateful pudding, 251, 252. A bread pudding, 253. A fine bread pudding, ib. An ordinary bread pudding, 253. A baked bread pudding, ib. A chefnut pudding, 253, 254. A fine plain baked pudding, 254. Pretty little cheefecurd puddings, ib. An apricot pudding, 254, 255... The Ipswich almond pudding, 255. Transparent pudding, ib. To make puddings for little dishes, 255, 256. A sweetmeat pudding, 256. A fine plain pudding, ib. A ratafia pudding, ib. A bread and butter pudding, ib. 257. A boiled rice pudding, ib. A cheap rice pudding, ib. A cheap plain. rice pudding, ib. A cheap baked rice pudding, 258. A spinach pudding, ib. A quaking pudding, ib. A cream pudding, 259. To make a prune pudding, ib. A spoonful pudding, ib. An apple pudding, ib. Citron pudding, 261. A pork or beef, &c. pudding, 287. A rice pudding, ib. A fuet pudding, ib. A liver pudding, 287, 288. An oatmeal pudding, 288. To bake an oatmeal pudding, ib. To bake a rice pudding, ib. To make a peas pudding, ib. Almond hogs puddings, three ways, 291, 292. Hogs puddings with currants, 292. Black puddings, 292, 293. A pudding with the blood of a goose, 293. Carolina rice pudding, 446.

Puff-pake, how to make, 173. How to make Ger-

man puffs, 417.

Pullets, how to dress pullets à la Sainte Menehout,

Pupton, how to make a pupton of apples, 191.

Q.

Quince, to make a quince pudding, 248. Quinoe wine, 345. To preserve quinces whole, 357. To make fyrup of quinces, 359. Quince cakes, 362. To preserve white quinces whole, 412. To make marmalade of quinces white, 415. Quire of paper pancakes, how to make, 190, 191,

R.

Rabbits, sauce for boiled rabbits, 10, 11. How to roast rabbits, 12, 13. Sauce for roasted rabbits, 13. How to roast a rabbit have-fashion, ib. To fricasee rabbits, 25. To dress Portuguese rabbits, 117, 118. Rabbits surprise, 118. To dress rabbits in casterole, 118, 119. To make a Scotch rabbit, 225. A Welch rabbit, ib. An English rabbit, two ways, ib. To chuse rabbits, 381:

Radish pods, to pickle, 310.

Ragoo, how to ragoo a leg of mutton, 24. Hogs feet and ears, 26, 27. A neck of veal, 31. A breaft of veal two ways, 31, 32. A piece of beef, 36, 37. Cucumbers, 130. Onions, 131. Oyfters, 131, 132, 222, 223. Afparagus, 132. Livers, 132, 133. Cauliflowers, 133. Gravy for a ragoo, 144. To ragoo endive, 223. French beans, 224-Ragoo of beans with a farce, 232. Beans ragooed with a cabbage, 232, 233. Beans ragooed with parfnips, 233. Beans ragooed with potatoes, ib. To ragoo celery, 233, 234. Mushrooms, 234. A ragoo of éggs, 235. Beans in ragoo, 239.

Raifin wine, how to make, 342, 411, 412.

Rasberry jam, to make, 337. Rasberry wine, 346.
To preserve rasberries, 420.

Ratafia pudding, how to make, 256. To make ratafia cream, 333.

Red marmalade, how to make, 355. Ribband jelly, to make, 335, 336.

Rice, how to boil, 120. How to make a rice four, 180, 181. A rice white pot, 182. Rice milk, ib. Rice pancakes, 191. A rice pudding, four ways, 249, 250, 287. A boiled rice pudding, 257. A cheap rice pudding, ib. To make a cheap plain rice pudding, ib. To make a cheap baked rice pudding, 258. A rice pudding baked, 288. Rich, Mr. a diffi of mutton contrived by him, 119.

4: 21

INDEX.

Ducks, fauce for, 6. Directions for ducks, 7. Sauce for boiled ducks, 10, 11. How to roaft tame and wild ducks, 15. A German way of dressing ducks, 82. Ducks alamode, 92. The best way to dress a wild duck, 92, 93. Another way, 93. To boil a duck or rabbit with onions, ib. To dress a duck with green peas, 94. Fo dress a duck with green peas, 94. Fo dress a duck with cucumber ib. A duck a la braise, 95. To boil ducks the French way, 95, 96. To siew ducks, 114, 15. To make a duck pie, 164, 165. To chyse wild ducks, 379.

Damplings, how to make yeast dumplings, 260. To make Norfolk dumplings, ib. To make hard dumplings, two ways, ib. Apple dumplings two ways, 261. Dumplings, when you have white bread, 291.

E-

Eel foup, how to make, 177. How to stew eels, 207. To stew eels with broth, ib. To pitchcock eels, 212. Fry eels, ib. Broil eels, 212, 213. Farce eels with white sauce, 213. To dress eels with brown sauce, ib. To make an eel pie, 267. To collar eels, 269, 270. To pot cels, 272. How to

chuse eels, 382.

Egg fauce, how to make, proper for roasted chickens, 81. To season an egg pie, 163. To make an egg foup, 181, 182. To dress sorrel with eggs, 226. To dress broccoli and eggs, 227. To dress asparagus and eggs, ib. Stewed spinach and eggs, 220, 230. To make a pretty dish of eggs, 234, 235. Eggs à la tripe, 235. A fricase of eggs, ib. A ragoo of eggs, 235, 236. How to broil eggs, 236. To dress eggs with bread, ib. To farce eggs, ib. To dress eggs with lettuce, 236, 237. To try eggs as round as balls, 237. To make an egg as big as twenty, ib. To make a grand dish of eggs, 237, 238. A pretty dish of whites of eggs, 238, 239. To make a sweet egg pie, 263. How to chuse eggs, 377, 378. To make marmalade of eggs the Jews way, 406.

INDEX.

Elder wine, how to make, 342. To make elder flower wine, very like Frontiniac, 343.

Endive, how to ragoo, 223. To drefs endive the

Spanish way, 403.

F.

Fairy butter, how to make To farce eggs, 236. A farce are cable 2. 241, 242. To farce encumbers, 242

Fast, a number of good dishes for 175

February, fruits lasting then, 384.
Fennel, how to pickle, 313.
Eveldfare, how to chuse, 380.

Fire, how to be prepared for roafting or boiling, I. Fifth, how to drefs, 140, 141, 268. To make fifth fance, with lobsters, 141. Strong fish gravy, 146. To drefs little fish, 203. Flat fish, 211. Salt fish, ib. Collar of fish in ragoo, like a breast of veal collared, 218, 219. To make a falt fish pie, 266. To make a carp pie, ib. To make a foal pie, 266, 267. Eel pie, 267. To make a flounder pie, ib. To make a herring pie, 267, 268. Salmon pie, 268. Lobster pie, ib. Muscle pie, ib. To collar falmon, 269. To collar eels, 269, 270. To pickle or bake herrings, 270. To pickle or bake mackerel to keep all the year, 270, 271. To foufe mackerel, 271. To pot a lobster, ib. To pot eels, 272. To pot lampreys, ib. To pot chars, ib. To pot a pike, 272, 273. To pot falmon, two ways, 273, 274. To boil a plaice or flounder, 277. To make fish fauce to keep the whole year, 283. How to bake fish, 286. The proper season for fish, 381, 382. How to chufe fish, 382, 383. To make fish pasties the Italian way, 403. The manner of drefting various forts of dried fith, 442,

443, 441. Floating Island, how to make, 341.

Florendine hare, 146. How to make a cheese-curd florendine, 261, 262. To make a florendine of oranges or apples, 262.

Flour, hasty pudding, how to make, 184. To make

a flour pudding, 251.

Flounder, how to make a flounder pie, 267. How to boil flounders 37 To chuse flounders, 383.

Flowers, has to it and ree of any fort of flowers,

357. 1 andy an, ort of flowers, 360.

Flummery Los to make hartshorn shummery, 337. A 1b. 7.337, 338. To make oatmeal fluntmery, 339, 340.

Fool, how to make an orange fool, 103. To make a Westminster fool, ib. A gooseberry fool, ib.

Force, how to make force-meat balls, 23. To force a leg of lamb, 34. To force a large fowl, 35. To force the infide of a firloin of beef, two ways, 38. The infide of a rump of beef, 39. Tongue and udder forced, 48. To force a tongue, 49. To force a fowl, 84, 85. To force cocks-combs, 128. Forced cabbage, 134. Forced favoys, 135. Forced cucumbers, ib. To force asparagus in French

rolls, 230.

Fowls of different kinds, how to roaft, 6, 7, 15, 16. Sauce for fowls, 20, 144. How to boil fowls, 10. How to roult a fowl, pheafant fashion, 13. How to force a large fowl, 35. To stew a fowl, 36. To stew a fowl in celery sauce, 80, 81. The German way of dreffing fowls, 82. To drefs a fowl to perfection, ib. To stew white fowl brown the nice way, 83, 84. Fowl à-la braise, 84. To force a fowl, 84, 85. To roast a fowl with chesnuts, 85. How to marinate fowls, 88. To drels a cold fowl, 136. To make a fowl pie, 289. To pot fowls, 295.

Frangas incopades, to make, 438.

Fraze, how to make apple frazes, 189. How to make an almond fraze, ib.

French beans, how to drefs, 19. To ragoo French beans, 224. To make a French barley pudding, 249. A harrico of French beans, 288, 289. How to pickle French beans, 310. How to make French biscuits, 324. French bread, 350. French flum-, mery, 339, 340. To keep French beans all the year, 364, 365. To dress carrots and French beaus the Dutch way, 404. Chickens dressed the French way, 433.

Fricandillas, to make, 445.

Fricasee, how to make a brown fricasee. . A. . . A. white fricalee, 25, 26. To fricalee aubits, lamb, or yeal, &c. 25. Rabbits, lamb, sweetbreads, or tripe, 26. Another way to fricafee tripe, ib. A fricafee of pigeons, 27, 28. A fricafee of lambflones and sweetbreads, 28. A fricasee of neats tongues, 48. To fricalee ox-palates, 50. To fricafee cod, 201. To fricafee cods-founds, 200. To fricafee skirrets, 224. A fricafee of artichoke bottoms, 226. A white fricasce of mushrooms, ib.

Fritters, how to make hasty fritters, 186. Fine fritters, ib. Apple fritters, 186, 187. Curd fritters, 187. Fritters royal, ib. Skirret fritters, ib. White fritters, 187, 188. Syringed fritters, 188. To make vine-leat fritters, 188, 189. Clary frit-

ters, 189. Spanish fritters, 431.

Finits, the several seasons for, 384, 385, 386, 387. Fry, how to fry tripe, 27. Beef steaks, two ways, A4. A loin of lamb, 59, 60. Saufages, 135. Cold yeal, 136, 137. To make fried toafts, 195. To fry carp, 198. Tench, 199. Herrings, 207. To fry lampreys, 211, 212. To fry ecls, 212. Chardoons fried and buttered, 224, 225. To fry artichokes, 226. Potatoes, 228. Eggs as round as balls, 237. Fried celery, 242, 243. Cauliflowers fried, 243. Fried finelts, 368. Furmity, how to make, 183, 184.

Garden, directions concerning garden things, 20. The produce of the kitchen and fruit garden, in different feafons of the year, 384, 385, 386, 387.

Gerkins, how to pickle, 307, 308. German puffs, how to make, 417.

Giblets, how to flew, 98, 99. To make giblets à la turtle, 100. How to make a giblet pie, 164.

Ginger, mock, to pickle, 317.

Gingerbread cakes, how to make, 321. How to make gingerbread, 323. Ginger tablet, 404.

Gold lace, how to clean, 428.

Golden-pippins, how to pickle, 314, 315. How to preserve, 410.

Good wetts, how to chuse, 379.

Goose, how to roast, 5, 6, 15, 96. A mock goose, how prepared, 3. Sauce for a goofe, 6. Sauce for a boiled goofe, 10. How to drefs a goofe with onions, or cabbage, 96. To drefs a green goofe, ib. To dry a goofe, 97. To dress a goose in ragoo, ib. A goofe alamode, 98. To make a goofe pie, 167, 168. To make a pudding with the blood of a goose, 293. How to chuse a tame, wild, or bran goose, 379:

Gosseberry, how to make a gooseberry fool, 183. A gooseberry pie, 265. How to make it red, ib. Custards good with it, ib. Gooseberry cream, 331. Gooseberry wine, 343, 344. How to preserve gooseberries whole without stoning, 360, 361. How to keep green gooseberries till Christmas, 366. To keep red gooseberries, ib. How to

make goofeberry wafers, 400.

Grailing, a fish, to chuse, 382. Grapes, how to pickle, 313. How to preferve

Grateful, how to make a grateful pudding, 351, 352. Gravy, how to make good and cheap gravy, Pref. v. To make gravy for a turkey or any fort of fowls, 20. Another direction to make gravy, 20, 21,

To make beef, or mutton, or weal gravy, 21. To make gravy for white fauce, 144. Gravy for turkey, fowl, or ragoo, ib. Gravy for a fowl when you have no meat or gravy ready made, 144, 145. Mutton or weal gravy, 146. Strong fish gravy, ib. Gravy foup, 147, 286. Good brown gravy, 224,

Greens, directions for dreffing, 17.

Green-Gages, how to candy, 396.

Grill, how to grill firimps, 229.

Gruel, how to make water gruel, 278.

Gull, how to chuse, 379.

H: 3114

Haddocks, how to broil, 202. To broil haddocks when they are in high feafon, 208. How to dress Scotch haddocks, 211. Haddocks after the Spanish way, 401. To dress Haddocks the Jews way, 402.

Haggafs, Scotch, to make, 438. To make it sweet

with fruit, 438, 439.

Ham, the absurdity of making the essence of ham a sauce to one dish, Pres. iv. How to boil a ham, 9. To dress a ham à la braise, 71. To roast a ham or gammon, 71, 72. To make essence of ham, 121, 122, 124. To make a ham pie, 163, 164. Weal hams, 302. Beef hams, 302, 303. Mutton hams, 303. Pork hams, 303; 304. To chuse Westphalia hams, 377. Farther directions as to pickling hams, 400, 401.

Hamburgh faufages, how to make, 432, 433. A tur-

key fluffed after the Hamburgh way, 433.

Hard dumplings, how to make, two ways, 260. Hair, to preferve and make it grow thick, 446.

Hare, to roast a hare, 7, 8, 15. Different forts of sauce for a hare, 8. To keep hares sweet, or make them fresh when they slink, 12. To dress a jugged hare, 115, 116. To scare a hare, 116, 117. Florendine hare, 116. To stew a hare, 117. A hare civet, ib. To pot a hare, 296. To chuse a hare 380, 381.

Harrico of French beans, how to make, 288, 289. Hartshorn cream, to make, 332. Jelly, 334, 335. To make a hartshorn flummery, two ways, 337,

1 Hash, how to hash a calf's head, 28, 29. A calf's chead white, 29. A mutton hash, 54. To hash. cold mutton, 137. Mutton like venison, 137, 138.

Hafty pudding, how to make a flour hafty pudding, 184. An oatmeal hasty pudding, 185. A fine

hasty pudding, 186. Hasty fritters, ib.

Heart-burn, lozenges for, 470.

Heath-poults, to chuse, 380. To chuse heath-cock. and hen, ib.

Hedge-hog, how to make, three ways, 195, 196,.

Hen, how to chuse, 379.

Herrings, how to broil, 206. To fry herrings, 207. A herring-pie, 267, 268. To pickle or bake herrings, 270. To rchuse herrings, 383. Pickled and red herrings, ib. Dried herrings, how to drefs,

Hodge-podge, how to make, 153. Of mutton, ib. Hogs feet and ears, how to ragoo, 26, 27. Hogs ears forced, 127, 128. Almond hogs puddings, three ways, 291, 292. Hogs puddings with currants,

292. The several parts of a hog, 374. Parts of a bacon hog, ib.

Honey-comb, how to make a lemon honey-comb, 413,

Hysterical water, to make, 370.

Jam, how to make a rafberry, 337. January, fruits then lasting, 384.

Ice, how to ice a great cake, 319, 320. To make ice

cream, 394, 395.

Jelly, how to make ifinglass jelly, 279. Jelly of cream, 330, 331. Hartshorn jelly, 334, 335. Orange jelly, 335. A ribband jelly, 335, 336. Calves feet jelly, 336. Currant jelly, 336, 337. A turkey, &c. in jelly, 395.

India pickle, how to make, 396. Ipfwich, how to make an Ipfwich almond pudding,

Iron, how to keep from rufting, 429. Ironmoulds, how to take out of linen, 396.

Isinglass jelly, how to make, 279.

Island, how to make the floating island, 341.

Italian collops, 66. How to make an Italian pudding, 249.

Jug, to drefs a jugged hare, 115, 116.

June, the produce of the kitchen and fruit garden this month, 385.

July, the produce of the kitchen and fruit garden this month, ib.

Jumballs, how to make, 131.

K. .

Kiekshaws, how to make, 103. Kidneybeans. See Beans. Knots, a bird, how to chuse, 379.

L.

Lace, gold or filver, how to clean, 428. Lamb, how to roalt, 2. To boil house lamb, 10.

To roast house-lamb, 14. How to fricasee lamb, 25. To fricasee lambs-stones and sweetbreads, 28. To dress a lamb's head, 30. To force a leg of lamb, 34, 59. To boil a leg of lamb, 35. How to bake lamb and rice, 58, 59. To fry a loin of lamb, 59, 60. Another way of frying a neck or loin of lamb, 60. A ragoo of lamb, ib. Cutlets fricaseed, 61. Chops larded, ib. Chops en Casarole, 61, 62. To stew a lamb's head, 62. To make a very fine sweet lamb pie, 161. The several parts of house lamb, 374. Proper seasons for house and grass-lamb, ib. How to chuse lamb,

374, 375. Lampreys, how to dress, 211. To fry lampreys, 211, 212. To potlampreys, 272.

Larks, fance for, 6. Directions for roafting larks, 16. To drefs larks pear fashion, 115. To chuse larks, 380.

Lemon fauce for boiled fowl, how to make, 82. To make lemon tarts, 171, 172. To pickle lemons, 311. To make lemon cheefecakes, two ways, 328. To make lemon cream, two ways, 330. How to keep lemons, two ways, 366, 367. To make a lemon honey comb, 413, 414. A lemon tower or pudding, 418. To make the clear lemon cream, ib.

Leveret, how to chuse, 380, 381.

Lines, how to pickle, 315. Ling, how to chuse, 382.

Linen, how to take ironmoulds out of, 396.

Livers, how to drefs livers with mushroom fauce, 81. A ragoo of livers, 132, 133. A liver pudding boiled, 287, 288.

Loaf, how to make buttered loaves, 227. To make a

boiled loaf, 253.

Lobsters, how to butter lobsters, two ways, 219. How to roast lobsters, 220. To make a lobster pie, 268. To pot a lobster, 271. To chuse lobsters, 383. Loin of veal en epigram, 63, 64.

M.

Mackeroons, how to make, 324, 325.

Mackerel, how to broil, 203. To broil mackerel whole, 206. Mackerel à la maitre d'hotel, ib. To pickle or bake mackerel to keep all the year, 270, 271. To foufe mackerel, 271. To pickle mackerel, called caveach, 305. To chuse mackerel, 383. Mackerel dressed the Italian way, 403. The way of curing mackerel, 444, 445. To dress cured mackerel, 445.

Made dishes, 22 to 78. Rules to be observed in all

made dishes, 122. A pretty made dish, 193. Madlin cakes, to make, 325.

Maid, directions to the house-maid, 390.

March, fruits then lasting, 384.
Marle, a bird, how to chuse, 379.

Marmalade of oranges, how to make, 354, 355. To make white marmalade, 355. Red marmalade, ib. Marmalade of eggs the Jews way, 406. Marmalade of cherries, 415. Of quince, white, ib.

Marrow, how to make a marrow pudding, 157: May, the product of the kitchen and fruit garden this month, 384, 385.

Mead, how to make, 415. To make white mead,

437.

Meat, how to keep meat hot, 16. To prevent its flicking to the bottom of the pot, 56. To preferve falt meat, 400.

Melon mangoes, to pickle, 317-

Milk, how to make rice-milk, 182. Artificial affes milk, 280. Cows milk next to affes milk, 280, 281. To make milk water, 372, 436. Milk foup the Dutch way, 402, 403.

Millet pudding, to make, 247.

Mince-pies, the best way to make them, 170, 171.

To make Lent mince-pies, 269. Mint, how to distil mint, 370. Moonshine, how to make, 340, 341. Morello cherries, how to barrel, 421. Mussins, how to make, 351, 352.

Mulberries, how to make a pudding of, 259.

Mushrooms, how to make mushroom sauce for whitefowls of all forts, 79, 80. For white sowls boiled,
80. To make a white fricasee of mushrooms, 226.
To ragoo mushrooms, 234. To pickle mushrooms
for the sea, 284. To make mushroom powder, ib.
To keep mushrooms without pickle, 285. To
pickle mushrooms white, 311, 312. To make
pickle for mushrooms, 312. To raise mushrooms,

Muscle, how to make muscle soup, 178, 179. To stew or dress muscles, 221, 222. To make a muscle pie, 268. To pickle muscles, 315, 316.

Mutton, how to roast mutton, 2, 14. The saddleand chine of mutton, what, 2. The time required for roasting the several pieces of mutton, 14. To roast mutton venison fashion, 12. To draw mutton gravy, 20, 21. To ragoo a leg of mutton, 24. To collar a breast of mutton, 34. Another way to dress a breast of mutton, ib. To dress a leg of mutton à la royal, 51. A leg of mutton à la haut gout, ib. To roast a leg of mutton with oysters, ib. To roast a leg of mutton with oysters, ib. To roast a leg of mutton with cockles, ib.

A flioulder of mutton, en epigram, 51, 52. A harrico of mutton, 52. To French a hind saddle of mutton, 52, 53. Another French way called St. Menehout, 53. To make a mutton hash, 54. A fecond way to roaft a leg of mutton, with oysters, 54, 55. To dress a leg of mutton to eat like venifon, 55. Todressmutton the Turkish way, 155,. 56. A shoulder of mutton with a ragoo of turnips, 56, 57. To stuff a leg or shoulder of mutton, 57. To boil a leg of mutton like venison, 77. Mutton chops in disguise, 86, 87. Mutton kebobbed, 119. To dress a neck of mutton called the hasty dish, 119, 120. To hash cold mutton, 137. To hash mutton like venison, 137, 138. To make mutton gravy, 146. Mutton broth, 151, 152. Mutton pie, 163. Mutton broth for the fick, 274. To make it for very weak people, 274, 275. To make mutton hams, 303. How to chuse mutton, 375.

N.

Norfolk dumplings, how to make, 260.
North, lady, her way of jarring cherries, 353, 354.
November, the product of the kitchen and fruit garden this month, 387.
Nun's Cake, how to make, 321, 322.

O.,

Oat Pudding, how to bake, 156, 288. Oatmeal hasty pudding, how to make, 185. Oatmeal pudding, 243. Oatmeal flummery, 338. Oatcakes, 351, 352.

October, the product of the kitchen and fruit garder this month, 386.

Olive, how to make an olive pie, 162, 163:

Onions, how to make a ragoo of onions, 131. An onion foup, 177. An onion pie, 263. To pickle onions, 311. To make onion foup the Spanish way, 402.

Orange tarts, how to make; 171. Orange fool, 183.—Orange pudding, four ways, 244, 245. An orange-ado pie, 264. Orange butter, 329. Orange cream, 331. Orange wine, 342, 343. To make orange wine with raifins, 343. Orange marmalade, 354, 355. How to preferve oranges whole, 355, 356, 357. To make orange wafers, 412. Orange cakes, 413. Orange loaves, 417, 418. Orange bifcuits, 427.

Ortolans, how to drefs, 114.

Oven, for baking, how to be built, 353.

Ox, how to bake an ox head, 22. To flew ox palates, 24. To ragoo ox palates, 49. To fricasee ox palates, 50. To roast ox palates, ib. To pickle ox palates, 129, 130. How to make gravy of ox kidneys, 145. Ox cheek pie, 166.

Oxford John, 57. How to make an Oxford pudding,

160.

Oysters, how to make a ragoo of, 131, 132. To make mock oyster sauce, either for turkies or sowls boiled, 79. To make an oyster soup, 180. Oyster sauce, 202, 203. To make scollops of oysters, 121. To ragoo oysters, 222, 223. To make oyster loaves, 230. How to pickle oysters, 315, 316.

P.:

Paco lilla, or Indian pickle, how to make, 440.

Pain perdue, how to make, 193. Panada, how to make, 279.

Pancakes, how to make, 189, 190. To make fine pancakes, four ways, 190, 191. Rice pancakes,

Rarfley, how to distil, 370.

L'arsnips, how to dress, 17, 18. How to stew, 231.

To mash, ib.

Partridges, fauce for partridge, 6. Directions for roalling partridges, 16, 103. To boil partridges, 108. To drefs partridges à la braile, 109, 110.

To make partridge panes, 110. The French way of dreffing partridges, 123. Another way to boil partridges, 276. How to chuse a partridge, cock

or hen, 380.

Pasty, how to make little pasties, 139. To make petit pasties, for garnishing of dishes, 139, 140. How to make venison pasty, 168, 169. To make pasty of a loin of mutton, 169.

Peaches, to pickle, 309. How to make a syrup of peach blossoms, 358, 359. How to preserve peaches,

362. How to dry peaches, 408. Pearl, to make fugar of pearl, 407.

Pears, how to flew, 192. To flew pears in a faucepan, ib. To flew pears purple, ib. How to make pear pudding, 259. Pear pie, 264, 265. To keep pear plums for tarts or pies, 367. How to dry pears without fugar, 404. To dry pear

plums, 421, 422.

Peas, how to stew peas and lettuce, 133. How to make a green peas-foup, two ways, 148, 149. A peas foup for winter, two ways, 149, 150. How to make peas-foup for a fast dinner, 175. To make a green peas foup for ditto, two ways, 175, 176. How to make peas-porridge, 182. To drefs peas Françoife, 240, 241. Green peas with cream, 241. To make peas-foup, 286. To make peas-puding, 288. To keep green peas till Christmas, 365. Another way to preserve green peas, 439, 440. A Spanish peas foup, 402. Another way to dress. peas, 403.

Pellow, how to make it the Indian way, 121. Another way to make a pellow, ib.

Penny royal, how to distil, 370. Pepper cakes, how to make, 322.

Perfumery, receipts for, 463. To make red, light, or purple wash-balls, ib. Blue, red, purple, or marbled wash-balls, 463, 464. White almond wash-balls, 464. Brown almond wash-balls, 464, 465. Lip salve, 465. A composition to take hair out by the roots, ib. White lip falve, and for chopped hands and face, ib. French rouge, ib. Opiate for the teeth, ib.

Delescot's opiate, 466. Shaving oil, ib. To take iron molds out of linen, and greafe out of woollen or filk, ib. Wash for the sace, ib. Liquid for the hair, ib. White almond paste, ib. Brown almond paste, 467. Sweet scented bags to lay with linen, ib. Honey-water, ib. Orange-butter, ib. Le-mon butter, ib. Marechalle powder, 467, 468. Virgin's milk, 468. Eau de bouquet, ib. Ambrofia nofegay, ib. Pearl water, ib. Eau de luce, ib. Milk flude water, ib. Miss in her teens, 469. Lady Lilley's ball, ib. Hard pomatum, ib. Soft pomatum, ib. Nun's cream, ib. Eau fans pareil, ib. Beautifying water, 470. Lozenges for the heartburn, ib. Lozenges for a cold, ib. Dragon roots, ib. Shaving powder, ib. Windfor foap, ib. Soap to fill flaving boxes, 471. Tooth powder, ib. Cold cream, ib. Turlington's balfam, ib. Sirop de capillaire, 471, 472. Receipt for a confumption, 472. To stop a violent purge, or the flux, 473. For obstructions in the womb, ib. Another for obstructions, ib. For a hoarseness, ib.

Pheasants, may be larded, 13. To roast pheasants, 111. To stew pheasants, ib. To dress a pheasant à la braise, 111; 112. To boil a pheasant, 112. To chuse a cock or hen pheasant, 379. To chuse

pheasant poults, 380.

Pickle, to pickle ox-palates, 129. To pickle pork, 301. A pickle for pork which is to be eat foon, 302. To pickle mackerels, called caveach, 305. To pickle walnuts green, 305, 306. To pickle walnuts white, 306. To pickle walnuts black, 307. To pickle gerkins, 307, 308. To pickle large cucumbers in flices, 308. To pickle afparagus, 308, 309. To pickle peaches, 309. To pickle raddift pods, 310. To pickle French beans, ib. To pickle cauliflowers, ib. To pickle beetroot, ib. To pickle white plums, 311. To pickle onions, ib. To pickle lemons, ib. To pickle mustrooms white, 311, 312. To make pickle for mustrooms, 312. To pickle codlins, ib. To pickle fennel, 313. To pickle grapes, ib. To pickle barberries, 314. To pickle red cabbage, ib. To

pickle golden pippins, 314, 315. To pickle nafturtium buds and limes, 315. To pickle cyflers, cockles, and muscles, 315, 316. To pickle young suckers, or young artichokes before the leaves are hard, 316. To pickle artichoke bottoms, ib. To pickle samphire, 316, 317: To pickle mock ginger, 317. To pickle melon mangoes, ib. Elder roots in imitation of bumboo, 318. Rules to be observed in pickling, ib. To pickle smelts, 363. Further directions in pickling, 400, 401. To make a pickle for fine purple cabbage, 434, 435. To make paco-lilla, or Indian pickle, 440.

Pig, how to roast, 3, 4, 14, 15. Sauce for a roasted pig, 4. Different forts of sauce for a pig, 45. To roast the hind quarter of a pig lamb-fashion, 5. How to bake a pig, ib. To dress pig's petty-toes, 54. Various ways of dressing a pig, 72, 73. A pig in jelly, 74. Collared pig, ib. A pig the French way, 74, 75. A pig au pere-douillet, 75. A pig matelote, 75, 76. A pig like a fat lamb, 76.

Barbicued pig, 76, 77.

Pigeons, directions for roasting pigeons, 7, 16. To broil pigeons, 7. To make a fricase of pigeons, 27, 28. To roast pigeons, 100. To boil pigeons, 100, 101. To à la daube pigeons, 101. Pigeons au poir, 101, 102. Pigeons stoved, 102, 103. Pigeons furtout, 103. Pigeons in compote, 103, 104. To make a French pupton of pigeons, 104. Pigeons boiled with rice, ib. Pigeons transmogrified, ib. Pigeons in fracandos, 105. To roast pigeons with a farce, ib. Pigeons à la Soussel, 105, 106. Pigeons in pimlico, 106. To jug pigeons, 106, 107. To stew pigeons, 107. To dies cold pigeons, 136. To make a pigeon pie, 164. To boil pigeons for the sick, 276. To pot pigeons, 295. To chuse pigeons, 380. To fricasee pigeons the Italian way, 432.

Pies, how to make a very fine sweet lamb or veal pie, 161. A savoury veal pie, ib. A savoury lamb or veal pie, 161, 162. A calf's foot pie, 162. An olive pie, 162, 163. How to season an egg pie,

163: To make a mutton pie, ib. To make & beef-steak pie, ib. To make a ham pie, 163, 164. How to make a pigeon pie, 164. To make a giblet pie, ib. To make a duck pie, 164, 165. To make a chicken pie, 165. To make a Cheshire pork pie, ib. . A Devonshire squab pie, 165, 166. An ox-cheek pie, 166. A Shropshire pie, 166, 167. A Yorkshire Christmas pie, 167. A goose The best pie, 167, 168. A calf's head pie, 169. way to make mince pies, 170, 171. To make crusts for great pies, 173: To make an articloke pie, 262. A sweet egg pie, 263. A potatoe pie, ib. An onion pie, ib. An orange pie: 264. A tkirret pie, ib. An apple pie, ib. Green codling pie, 26g. A cherry pie, ib. A plum pie, ib. A gooseberry pie, ib. A falt-fish pie, 266. A carp pie, ib. A foal pie, 266, 267. An eel pie, 267. A flounder pie, ib. A herring pie, 267, 268. A falmon pie, 268. A lobster pie, ib. A muscle pie, ib. To make L'ent mince pies, 269. A fowl pie, 289. A Cheshire pork pie for sea, 289, 290. To make fish pies the Stanish way, 405.

Pike, how to drefs a pike, 208. To pot a pike, 272,

273. To chuse pike, 382.

Pippins, whole, how to stew, 192. How to preserve pippins, 410. To preserve pippins in slices, 423.

Pith, to make a pith pudding, 157.

Plague, to make plague-water, 371. A receipt against the plague, 388, 389.

Plaise, to boil plaise, 277. How to chuse plaise, 383. Plovers, to dress them several ways, 114, 115. To chuse plovers, 380.

Plum, to make plum porridge for Christmas, 146. A boiled plum-pudding, 158. Plum porridge, 184. Plum gruel, ib. A white pear-plum pudding, 248. To pickle white plums, 311. To make little plum cakes, 326. To preferve the large green plums, 361, 362. To keep pear-plums for tarts or pies, 367. To dry plums, 406, 407. How to preferve plums green, 416. To preferve white pear plums, 419, 420. To dry pear-plums, 421, 422. The filling for the aforefaid plums, 422.

INDEX.

Savolays, 293.

Savoys, forced and stewed, how to dress, 135.

Scare, how to scare a hare, 116.

Scate, how to make a scate soup, 179, 180. To crimp scate, 215. To fricasee scate white, 215, 216. To fricasee it brown, 216. To chuse scate, 382.

Scollops, how to make of oysters, 221. How to stew,

Scotch, how to drefs Scotch collops, 22. To drefs white Scotch collops, 23. Scotch collops à la Francois, 65. Scotch chickens, 91. Scotch barley broth, 152, 153. Tomake a Scotch rabbit, 225. The Scotch way to make a pudding with the blood of a goofe, 293. To make a Scotch haggafs, 438? To make it sweet with fruit, 438, 439.

Seedcake, how to make, 320, 321.

Selery (Celery) sauce, how to make, for roasted or boiled fowls, turkies, partridges, or any other game, 80. To make brown celery fauce, ib. To ragoo, celery, 233, 234. Fried celery, 242, 243. Celery with cream, 243.

September, the product of the kitchen and fruit garden

this month, 385:

Suet, to make a boiled fuet pudding, 158. Suet dumplings, 159.

Shad, how to chufe, 382.

Shalot, to make a shalot sauce for roasted fowls, 81.

For a scrag of mutton boiled, ib.

Sheep, to bake a sheep's head, 30. To dress sheep's rumps, with rice, 58. The different parts of a sheep, 373.

Shrewfoury cakes, how to make, 325. Shrimp sauce, how to make, 141. To broil shrimps, 202. To stew shrimps, 220. To grill shrimps, 229. To dress buttered shrimps, ib. To chuse thrimps, 383.

Shropshire pie, to make, 166.

Sick, directions for them, 274. Silks, how to clean, 428. See Sattin.

Silver lace, how to clean, 428.

Sirtoin of beef en epigram, 38, 39.

Skirret, to make skirret fritters, 187. To fricasce skirrets, 224. Fo make a skirret pie, 264.

Slip coat cheefe, to make, 436.

Smelts, how to pickle, 363. To fry smelts, 368. To

'chuse smelts, 382.

Saipes, how to roast, 16. To falmed a snipe, 112. To dress snipes in a surtout, 113. To boil snipes, 113, 114. To chuse snipes, 380.

Snow-balls, Carolina, how to make, 446.

Soals, how to fricafee foals white, 216, 217. To fricafee foals brown, 217. To boil foals, 217, 218. To make a foal pie, 266, 267. To chule foals, 382.

Sorrel, to drefs with eggs, 226 .. .

Soup, vermicelli, 145. Macaroni foup, ib. Soup Cressu, ib. How to make a crawfish soup, 147, 178. Soup fante, or gravy foup, 148, 286. A green peas foup, two ways, 148, 149. A neas Toup for winter, two ways, 149, 150. A chefn t foup, 150. Hare foup, 150, 151. Soup à la Reine, 151. Partridge foup, 154. Portable foup, 154, 155. Rules to be observed in making soups, 155, 156. To make peas foup, 175, 286. A green peas foup, two ways, 175, 176. To make foup meagre, 176, 177. An onion foup, 177. An cel toup, ib. A muscle soup, 178, 179. A scate or thornback foup, 179, 180. An oylter foup, 180. An almond foup, ib. A rice foup, 180, 181. barley foup, 181. A turnip foup, ib. An egg foup, 181, 182. To make Spanish peas foup, 403. Onion foup the Spanith way, ib. Milk foup, 402, 403.

Sour Crout, how to make, 439. Spanish fritters, to make, 431.

Spinach, how to drefs, 16, 17, 229. To drefs stewed spinach and eggs, 229, 230. How to boil spinach when you have not room on the fire to do it by itself, 230. How to make spinach pudding, 258.

Speciful, pudding, how to make, 259. Sing's heart water, how to make, 435.

Steaks, how to broil, 8. Directions concerning the fauce for fleaks, 9. How to make a fleak pudding, 159. Beef fleaks after the French way, 432.

Steel, how to keep from rufting, 429.

Steeple cream, to make, 329 330.

Stertion (Nastertium) buds, to pickle, 315.

Stew, how to stew ox palates, 24. To stew a turkey or fowl, 36. To stew a knuckle of yeal two ways, ib. Beef steaks, 43, 44. To stew a rump of beef two ways, 45, 46. A rump of beef or the brifket, the French way, 47. Beef gobbots, ib. Neats tongues whole, 49. A lamb or calf's head, 62. A turkey or fowl in celery sauce, 80, 81. A turkey brown, two ways, 82, 83, 84. A pretty way of stewing chickens, 89, 90, To stew chickens the Dutch way, 92. To stew chickens, ib. Ducks. alamode, ib. Giblets, 98, 99. To stew pigeons, 107. A stewed pheasant, 111. A hare, 117. 10 stew cucumbers, 130, 131, 242. Stewed peas and lettuce, two ways, 133. To stew red cabbage, 134, 135. Savoys forced and stewed, 135. To flew pears, 192. To flew peas in a fauce-pan, ib. To flew pears purple, ib. Pippins whole, ib. A brace of carp, 197, 198. To stew cod, 201. Eels, 207. To ftew eels with broth, ib. To ftew prawns, fhrimps, or craw-fish, 220. To stew muscles, three ways, 221, 222. Scollops, 222. To flew spinach and eggs, 229, 230. To stew parsnips, 231.

Still, how to use the ordinary still, 369.

Stock fish, to drefs, 442, 443.

Stuff, to stuff a leg or shoulder of mutton, 57. To

ffuff a chine of pork, 72.

Sturgeon, how to roaft a piece of fresh sturgeon, 214. To roast a fillet or collar of sturgeon, ib. To boil flurgeon, 215. How to chuse flurgeon, 383.

Suckers, to pickle, 316, 368.

Sugar of Pearl, how to make, 407. To clarify fugar after the Spanish way, 431.

Surfeit water to make, 372.

Sweetbreads, how to fricafee, 28. Sweetbreads of . veal à la Dauphine, 68. Another way to drefs Sweetbreads, 69. Sweetbreads en Gordineere, 69,

Sweetmeat Pudding, how to make, 256.

Syllabubs, to make whipt, 333. To make everlasting fyllabubs, 333, 334. To make a folid syllabub, 334. Fine fyllahubs from the cow, 338, 339.

Syringed fritters, to make, 188. Syrup of roses, how to make, 358. How to make fyrup of citron, ib. To make fyrup of clove gilliflowers, ib. To make fyrup of peach bloffoms, ili. To make syrup of quinces, 359.

Tanfey, to make a tanfey, two ways, 194, 195. To make a bean tansey, 239, 240. A water tansey 240.

Tarts, how to make different forts of tarts, 172. To

make paste for tarts, two ways, 173.

Teal, how to roaft, 15. Tench, how to fry, 199, 200. To chuse tench, 382. Thornback foup, how to make, 179, 180. To fricafee thornback white, 215, 216. To do it brown, 216. To chuse thornback, 382.

Thrush, how to chuse, 380. Thingh, how to make a liquor for a child that has the

thrush, 282.

Teaft, to make fried toafts, 197. Targue, how to boil, 9. To roaft, 12. To drefs a longue and udder forced, 48. To fricafee neat's tongues, ib. To force a neat's tongue, 49. To flew neat's tongue whole, ib. To pot a cold tongue, . 295, 296. To pot tongues, 296, 297. A fine way to pot a tongue, 297. To pickle tongues, 401.

Tort, how to make a tort, 170. To make tort de moy, 171. To make a buttered tort, 340.

Freacle water, flow to make, 370. Lady Monmouth's

way, 447. Tremblongue beef, 37, 38. Tiffe, how to make, 334.

Tipe, how to fricafee, 26. To fry tripe. 27. Tripe ata Ki kenny, ib. To preserve tripe to go to the Eafl Indies, 442.

Treat: Low to chuse, 382. Traffes and Morels good in sauces and soups, 24.

How to nie them, ib.

Turbot, how to boil, 204. How to bake a turbot,

·204, 205. To chuse a turbot, 382.

Turkey, how to roast; 5, 6, 15, 78. Sauce for a turkey, 6, 20, 78, 79, 144. Sauce for a boiled turkey, 10. Turkies may be larded, 13. To roast a turkey the genteel way, 35. To stew a turkey; 36. To stew a turkey in celery sauce, 80. To dress a sowl or turkey to perfection, 82. To stew a turkey brown, two ways, 82, 83, 84. To souse a turkey in imitation of sturgeon, 301. To chuse a cock or hen turkey, or turkey poults, 379. A turkey, &c. in jelly, 395. A turkey stuffed after the Hamburgh way, 433. Chickens and turkies, the Dutch way, 434.

Turnips, how to drefs, 17. How to make turnip foup, 181. How to make turnip wine, 346.

Turtle, how to dress a turtle the West India way, 391, 392. Another way, 392, 393. To make a mock turtle, 393, 394.

V. U.

Varnish, a yellow, how to make, 427. A pretty little varnish to colour little baskets, bowls, or any board where nothing hot is set on, 428.

Udder, how to roast, 12.

Veal, how to roast, 2, 14. To draw veal gravy, 20, 21. To dress a filler of veal with collops, 23. To fricase veal, 25. To ragoo a neck of veal, 31. To ragoo a breast of veal, two ways, 31, 32. To dress a breast of veal, in hodge-podge, 32, 33. To collar a breast of veal, 33, 34. To stew a knuckle of veal, two ways, 36. To dress veal olives, 42, 43. To dress veal à la Burgeoise, 62, 63. A disguised leg of veal and bacon, 63. Loin of veal en epigram, ib. To make a pillaw of veal, 64. To dress bombarded veal, ib. To make veal rolls, 65. To make olives of veal the French way, ib. To make a favoury dish of veal, 65, 66. To make veal blanquets, 67. A shoulder of veal à la Piedmontese, ib. To dress sweetbreads of veal à la

Dauphine 68. How to mince veal, 136. To fry cold veal, 136, 137. To tofs up cold veal white, 137. To make a florendine of veal, 138. To make veal gravy, 146. To make a very fine sweet veal pie, 161. Two other ways to make a veal pie, 161, 162. To boil a scrag of veal, 274. To mince veal for sick or weak people, 277. To collar a breast of veal, 298, 299. How to make marble veal, 299. How to make marble veal, 299. How to make weal hams, 302. To chuse veal, 375.

Venison, how to roast, 11. Different sorts of sauce for venison, ib. How to keep venison sweet, and make it fresh when it stinks, 12. To make a pretty dish of a breast of venison, 77. To boil a haunch or neck of venison, ib. To hash mutton like venison, 137, 138. To make a venison passy, 168. To make sea venison, 290. To pot venison, 296. To chuse venison, 277. The season for venison, ib. Vermicelli, how to make a vernicelli pudding, 159.

How to make vermicelli, 363.

Vine-leaf fritters, how to make, 188.

Vinegar, how to make, 367.

Unbridge cakes, how to make, 414.

W.

Wofers, how to make fruit wafers of codlins, plums, &c. 407. To make white wafers, ib. To make brown wafers, 407, 408. To make goofeberry wafers, 409. Orange wafers, 412. Fruit wafers,

Walnuts, how to pickle green, 305, 306. How to pickle them white, 306. To pickle them black, 307. How to preferve white walnuts, 361. To preferve walnuts green, ib. How to keep walnuts all the year, 366. How to make walnut water. 369

Water, how to make water fokey, 207. To make a water tanfey, 240. To make Incken water, 278. To make water genel, ib. Buttered water, 280. Seed water, ib. Barley water, 281 Walnut water, 369. Treacle water, 270. Black cherry

water, ib. Hysterical water, ib. Red-rose water, ib. Surseit-water, 372. Milk water, ib. 436. The stag's heart water, 435. Angelica water, 436. Cordial poppy water, 437.

Weaver fish, how to brail, 204. Welch rabbits, how to make, 225.

Westminster fool, how to make, 183.

Westphalia. See Hams.

Wheat ears, how to chuse, 379.

Whipt cream, how to make, 333. To make whipt

svllabubs, ib.

White pot, how to make, 282. To make a rice white pot, ib. To make white fritters, 187. A white pear-plum pudding, 248. White marmalade, 355. White-bait, to drefs, 368.

Whitings, how to broil, 202. How to chuse, 382.

Wigeons, how to roalt, 15.

Wigs, to make light wigs, 325. How to make very good wigs, 325, 326. Another way to make good

wigs, 416

Wine, how to make raisin wine, 342, 411, 412. Tomake elder wine, 342. To make orange wine
342, 343. Grange wine with raisins, 343. Elderflower wine, ib. Gooseberry wine, 343, 344.
Currant wine, ib. Cherry wine, ib. Birch wine,
344, 345. Quince wine, 345. Cowssip wine, 346.
Turnip wine, ib. Rasberry wine, ib. Blackberry wine, 411.

Voodcocks, how to roast, 6, 7, 15. To salmee a woodcock, 1.12. Woodcocks in a surtout, 113. To boil woodcocks, ib. To chuse woodcocks, 380.

Y

Yeast dumplings, how to make, 260. To preserve yeast for several months, 352, 353.

Yellow varnish, to make, 427.

Yorkshire Christmas pie, 167. Yorkshire why samous for hams, 304.


every any hour Arrey ev. algebry



Porto dorte







P. 203-206 ARE MISSING FROM PHYSICAL



